Grantee: State of Indiana - OCRA

Grant: B-08-DF-18-0001

October 1, 2012 thru December 31, 2012 Performance Report



Grant Number: B-08-DF-18-0001	Obligation Date:	Award Date:
Grantee Name: State of Indiana - OCRA	Contract End Date:	Review by HUD: Reviewed and Approved
Grant Amount: \$67,012,966.00	Grant Status: Active	QPR Contact: No QPR Contact Found
Estimated PI/RL Funds:		

Total Budget: \$67,012,966.00

\$0.00

Disasters:

Narratives

Declaration Number

FEMA-1766-DR-IN

Disaster Damage:
The 2008 disasters in Indiana have been among the worst in our statejts history. 82 of Indianajts 92 counties were declared as Presidential disaster areas between the three disaster periods (DR-1740, DR-1766 and DR-1795). DR-1766, the result of severe flooding in late May and early June, was clearly the most substantial with 44 counties declared as Presidential disaster areas. FEMA estimates that total IA and PA for this disaster will exceed \$350 million. FEMA and the SBA received 17,844 applications for IA during DR-1766, resulting in over \$127 million in assistance. The PA process is now in full swing with FEMA having 471 applicants from local and state government and an estimated 2,092 project worksheets. Currently 26 million dollars have been obligated to local governments, and PA total estimates exceed \$150 million. While the estimated FEMA assistance is substantial, it will not cover the estimated recovery needs in the areas of economic and workforce development, infrastructure, and housing. The following summarizes the key unmet needs in each of these areas: Economic and Workforce Development, infrastructure, and housing. The following summarizes the key unmet needs in each of these areas: Coronnic and Workforce development, infrastructure, and housing. The following summarizes the key unmet needs in each of these areas: Sconomic and Workforce Development. Infrastructure, and housing. The following summarizes the key unmet needs in each of these areas: Coronnic and Workforce development, infrastructure, and housing. The following summarizes the key unmet needs in each of these areas: Sconomic and Workforce Development. Infrastructure, and housing. The following summarizes the key unmet needs in each of these areas: Economic and Workforce development, infrastructure, and success §200 million. Impact to other Indiana businesses is likely to exceed \$400 million with most of the damage occurring in the five most effected counties of Bartholomew, Johnson, Vigo, Morgan and Owen. The most substantial areas of d

Disaster Damage:

elow the \$122 threshold. However, our hardest hit counties have more than exceeded this threshold and thus this match will be a burden to them. The disaster CDBG funds will be key in helping reduce this local burden. Housing Indiana has over 17,000 families who suffered some type of damage to their dwelling. Housing is a key challenge for the state. FEMA-IA has provided substantial assistance; however, additional help will be required.

Recovery Needs:

The most urgent need is to insure that those communities wanting to participate in a buy-out program have the resources to do so. Over 550 homes totaling \$71MM could be purchased through the home buy-out program with local match exceeding \$17MM. Many communities have opted to participate in the home buy-out program offered by FEMA as most of these homes have been completely destroyed and are in floodplains. While this will clearly benefit the community long-term, two issues exist. First, the match requirement is burdensome and in many cases homeowners have been left in limbo while local communities wrestle with this issue. Some communities are currently deciding not to



include significantly damaged homes in the buy-out because they are concerned about funding their 25% match. Second, the state anticipates receiving only \$30 million from FEMA in HMGP funds. This estimate is based on FEMA; Is formula which determines the HMGP funds based on 15% of both IA and PA. This results in slightly more than a \$25 million shortfall. Indiana now has 14 local Long Term Recovery Committees (LTRCs) assessing the other unmet needs in counties declared during DR-1766. Early estimates indicate that those needs could exceed \$20 million. The vast majority of this need will be to ensure that communities have adequate affordable housing options. METHOD OF DISTRIBUTION All local units of government (cities, towns, counties) will be eligible for the Disaster Recovery program, including HUD Entitlements. Flood Plain Acquisition and Green Space Development IHCDA, in coordination with the Indiana Department of Homeland Security (IDHS), proposes to provide grants that allow cities, towns, and counties to acquire and demolish substantially damaged residential properties contained within a floodplain or floodway and to redevelop the area into permanent green space for community use. The voluntary program must be initiated by a local community and be agreed to by individual homeowners. In order to be considered for mitigation funds, communities must have a FEMA-approved multi-hazards mitigation plan. The Indiana Department of Homeland Security has provided grants to the 42 counties impacted by the floods to complete these plans. To expedite the overall process, FEMA has given approval for communities to apply for mitigation funds while they assemble their multi-hazards plans. Interested communities must submit a joint grant application to IDHS. Once a property is approved for purchase, the Federal Emergency Management Agency (FEMA) will cover 75 percent of the acquisition cost with the remaining 25 percent to be paid by the local unit of government, which can use CDBG funding to offset its match requirement. Priority will be given to communities with the greatest needs considering the concentration of affected individuals and financial need of each local unit of government. Specific criteria include: &bdguoX the community; is match obligation as a percent of its annual budget; &bdguoX the median assessed value of the residential properties in the buy-out area; and &bdquoX the concentration of individual assistance applications in an impacted community. The Flood Plain Acquisition and Green Space Development Program has no maximum grant amount. Allocation: \$22,826,594 Emergency Rental Assistance From the beginning of the disaster, under the leadership of Governor Daniels, IHCDA took an active roll in ensuring that those victims of the floo

Recovery Needs:

rary housing for all displaced victims. For displaced flood victims that were ineligible to receive FEMA assistance, IHCDA committed to paying any necessary security deposit and three months rent. For all of those who were deemed eligible to receive FEMA assistance, IHCDA committed to paying any necessary security deposit. IHCDA paid \$823,405.85 in temporary rental assistance to property owners to ensure the immediate housing of those displaced by the floods. The State would request that a portion of the CDBG Disaster Recovery Funds be used to reimburse IHCDA for these up-front costs. Allocation: \$823,406 Public Infrastructure The CDBG Disaster Recovery Fund (DRF) will be available through the Indiana Office of Community and Rural Affairs. This fund will help offset the twenty-five percent (25%) FEMA match for various eligible public facilities activities pursuant to 24 CFR 570.201(c) and 24 CFF 507.201(f)(2). The Office of Community and Rural Affairs will give priority for activities that benefit at least 51% low-to-moderate income persons. Eligible DRF activities will include most activities eligible under FEMA Public Assistance ¡V Category A, Category B (Permanent Restoration of Facilities), Category C, Category D (limited), Category E (buildings), Category F, Category G (limited). Eligible activities will be determined by OCRA on a project by project basis. Examples include: 1. Construction/rehabilitation of public wastewater systems; 2. Construction/rehabilitation of public drinking water systems; 3. Construction/rehabilitation of storm drainage systems; 4. Rehabilitation of public roadways, bridges and dams; 5. Construction/rehabilitation of public facility buildings. Projects/applications will be evaluated using the following criteria: 1. The importance of the project to post disaster recovery of the applicant; 2. The percentage of low-to-moderate income persons served; 3. The percentage of grant amount in relation to applicantils annual budget; 4. The relative economic distress of the applicant. Grant applications will be accepted and awards made until funding is no longer available. The intent of the program is to provide the non-federal share of necessary public improvements and/or rehabilitation related to the 2008 presidentially declared disaster. A minimum of fifty percent (50%) of grant funds will be awarded to projects that benefit at least 51% low-to-moderate income persons. Actual grant amounts are negotiated on a case by case basis and the amount of assistance will be dependent upon the factors described above. There is no maximum grant award for the Public Assistance Match Program. Allocation: \$40,000,000 Administration The State will set aside \$3,350,000 of its CDBG Disaster Recovery Funds for payment of costs associated with administering the Program (Docket No. FR-5250-N-01). This constitutes five percent (5%) of the State is CDBG Disaster Recovery allocation. These funds will be used by the Office of Community and Rural Affairs for expenses associated with administering its State CDBG Program, including direct personal services and fringe benefits of applicable Office of Community and Rural Affairs staff, as well as direct and indirect expenses incurred in the proper administration of the state; Is program and monitoring activities respective to CDBG grants awarded to units of local government (i.e. telephone, travel, services contractual, etc.).Allocation: \$3,350,000

Public Comment:

Overall	This Report Period	To Date
Total Projected Budget from All Sources	N/A	\$51,720,895.13
Total Budget	\$39,065,986.27	\$51,720,895.13
Total Obligated	\$1,856,725.75	\$47,694,586.67
Total Funds Drawdown	\$3,300,633.95	\$39,855,528.48
Program Funds Drawdown	\$3,300,633.95	\$39,855,528.48
Program Income Drawdown	\$0.00	\$0.00
Program Income Received	\$0.00	\$0.00
Total Funds Expended	\$3,039,692.59	\$38,166,178.19
Match Contributed	\$0.00	\$0.00



Progress Toward Required Numeric Targets

Requirement	Required	To Date
Overall Benefit Percentage (Projected)		53.21%
Overall Benefit Percentage (Actual)		43.07%
Minimum Non-Federal Match	\$0.00	\$3,000,000.00
Limit on Public Services	\$10,051,944.90	\$821,844.85
Limit on Admin/Planning	\$3,350,648.30	\$1,272,376.38
Limit on State Admin	\$0.00	\$1,272,376.38

Progress Toward Activity Type Targets

Progress Toward National Objective Targets

Overall Progress Narrative:

The State of Indiana continues to award, obligate and expend funds.

> >

Project Summary

Project #, Project Title	This Report Period	To Dat	е
	Program Funds Drawdown	Project Funds Budgeted	Program Funds Drawdown
DR1-09-Admin, State Admin	\$14,378.45	\$3,350,000.00	\$385,300.18
DR1A-09-001, Union City, City of	\$0.00	\$12,985.75	\$12,985.75
DR1A-09-002, Gosport, Town of	\$0.00	\$8,075.44	\$8,075.44
DR1A-09-003, Sullivan County	\$0.00	\$81,391.13	\$81,391.13
DR1A-09-004, Town of New Whiteland	\$0.00	\$4,537.14	\$4,537.14
DR1A-09-005, Brown County	\$0.00	\$5,996.46	\$5,966.46
DR1A-09-006, Trafalgar, Town of	\$0.00	\$2,575.00	\$2,575.00
DR1A-09-007, Sullivan, City of	\$0.00	\$31,567.94	\$31,567.94
DR1A-09-008, Jefferson Co. Commissioners	\$0.00	\$11,497.28	\$11,497.28
DR1A-09-009, Trafalgar, Town of	\$0.00	\$6,400.28	\$6,400.28
DR1A-09-010, Crawfordsville	\$0.00	\$22,097.79	\$22,097.79
DR1A-09-011, Fountain County	\$0.00	\$22,952.11	\$22,952.11
DR1A-09-012, Clayton, Town of	\$0.00	\$467.63	\$467.63



DR1A-09-013, Hazelton, Town of	\$0.00	\$2,902.09	\$2,902.09
DR1A-09-014, Gibson County	\$0.00	\$50,425.27	\$50,425.27
DR1A-09-015, Pike County Board of Commissioners	\$0.00	\$51,869.74	\$51,869.74
DR1A-09-016, Posey County	\$0.00	\$17,040.38	\$17,040.38
DR1A-09-017, Vincennes, City of	\$0.00	\$15,041.13	\$15,041.13
DR1A-09-018, Darlington, Town of	\$0.00	\$3,529.70	\$3,529.70
DR1A-09-019, Bicknell	\$0.00	\$17,918.50	\$17,918.50
DR1A-09-020, Elnora, Town of	\$0.00	\$4,425.11	\$4,425.11
DR1A-09-021, Brooklyn, Town of	\$0.00	\$4,095.36	\$4,095.36
DR1A-09-022, Daviess County	\$0.00	\$7,479.14	\$7,479.14
DR1A-09-023, Jasonville, City of	\$0.00	\$8,607.32	\$8,607.32
DR1A-09-024, Spencer, Town of	\$0.00	\$39,408.38	\$39,408.38
DR1A-09-025, Worthington, Town of	\$0.00	\$15,960.33	\$15,960.33
DR1A-09-026, Knox County	\$0.00	\$52,522.43	\$52,522.43
DR1A-09-027, Morgan County	\$0.00	\$229,102.46	\$229,102.46
DR1A-09-028, Lawrence, City of	\$0.00	\$21,495.25	\$21,495.25
DR1A-09-029, Bloomfield, Town of	\$0.00	\$9,357.84	\$9,357.84
DR1A-09-030, Greene County	\$0.00	\$71,239.81	\$71,239.81
DR1A-09-031, Brazil, City of	\$0.00	\$12,218.31	\$12,218.31
DR1A-09-032, Danville, Town of	\$0.00	\$35,195.33	\$35,195.33
DR1A-09-033, Knox County	\$0.00	\$59,888.46	\$59,888.46
DR1A-09-034, Jackson County	\$0.00	\$68,286.46	\$68,286.46
DR1A-09-035, Brownstown, Town of	\$0.00	\$10,528.10	\$10,528.10
DR1A-09-036, Montezuma, Town of	\$0.00	\$3,404.97	\$3,404.97
DR1A-09-037, Bloomington, City of	\$0.00	\$22,378.22	\$22,378.22
DR1A-09-038, Waveland, Town of	\$0.00	\$3,084.38	\$3,084.38
DR1A-09-039, Brown County	\$0.00	\$55,163.60	\$55,163.60
DR1A-09-040, Owen County	\$0.00	\$10,228.41	\$10,228.41
DR1A-09-041, Montgomery County	\$0.00	\$37,507.08	\$37,507.08
DR1A-09-042, Morgan County	\$0.00	\$156,584.86	\$156,584.86
DR1A-09-043, Greene County	\$0.00	\$100,925.24	\$100,925.24
DR1A-09-044, Staunton, Town of	\$0.00	\$2,440.00	\$2,440.00
DR1A-09-045, Bartholomew County	\$0.00	\$1,724,046.05	\$1,724,046.05
DR1A-09-046, Columbus City	\$0.00	\$240,960.35	\$240,960.35
DR1A-09-047, Morgan County	\$0.00	\$3,023.77	\$3,023.77
DR1A-09-048, Owen County	\$0.00	\$1,482.41	\$1,482.41
DR1A-09-049, Owen County-S.R. Bean Blossom	\$0.00	\$23,479.36	\$23,479.36
DR1A-09-050, Waynetown, Town of	\$0.00	\$2,498.41	\$2,498.41
DR1A-09-051, Liberty, Town of	\$0.00	\$1,215.32	\$1,215.32
DR1A-09-052, Henry County	\$0.00	\$55,535.54	\$55,535.54



DR1A-09-053, Springport, Town of	\$0.00	\$3,094.38	\$3,094.38
DR1A-09-054, Bartholomew County	\$0.00	\$188,290.86	\$188,290.86
DR1A-09-055, Wayne County	\$0.00	\$46,294.31	\$46,294.31
DR1A-09-056, Edinburgh, Town of	\$0.00	\$138,664.10	\$138,664.10
DR1A-09-057, Owen County	\$0.00	\$336,828.64	\$336,828.64
DR1A-09-058, Town of Rockville	\$0.00	\$2,056.25	\$2,056.25
DR1A-09-059, Town of Prince's Lake	\$0.00	\$14,169.19	\$14,169.19
DR1A-09-060, City of Beech Grove	\$0.00	\$7,686.17	\$7,686.17
DR1A-09-061, Brown County	\$0.00	\$37,461.19	\$37,461.19
DR1A-09-062, Town of Cloverdale	\$0.00	\$3,839.55	\$3,839.55
DR1A-09-063, City of Martinsville	\$0.00	\$294,689.09	\$294,689.09
DR1A-09-064, Town of Shelburn	\$0.00	\$2,319.88	\$2,319.88
DR1A-09-065, Vermillion County	\$0.00	\$4,260.98	\$4,260.98
DR1A-09-066, Union County	\$0.00	\$35,030.76	\$35,030.76
DR1A-09-067, City of Terre Haute	\$0.00	\$25,042.09	\$25,042.09
DR1A-09-068, Town of West Terre Haute	\$0.00	\$11,175.70	\$11,175.70
DR1A-09-069, Town of Medora	\$0.00	\$4,303.85	\$4,303.85
DR1A-09-070, Randolph County	\$0.00	\$24,627.61	\$24,627.61
DR1A-09-071, City of Clinton	\$0.00	\$4,294.59	\$4,294.59
DR1A-09-072, Middletown, Town of	\$0.00	\$19,311.09	\$19,311.09
DR1A-09-073, New Castle, City of	\$0.00	\$27,005.43	\$27,005.43
DR1A-09-074, Rush County	\$0.00	\$108,012.64	\$108,012.64
DR1A-09-075, Bartholomew County	\$0.00	\$10,227,984.72	\$10,227,984.72
DR1A-09-076, Town of Cambridge City	\$0.00	\$8,634.06	\$8,634.06
DR1A-09-077, Town of Knightstown	\$0.00	\$43,978.76	\$43,978.76
DR1A-09-078, Parke County	\$0.00	\$65,375.21	\$65,375.21
DR1A-09-079, Washington County	\$0.00	\$3,999.61	\$3,999.61
DR1A-09-080, Switz City	\$0.00	\$3,280.37	\$3,280.37
DR1A-09-081, Center Point	\$0.00	\$4,133.50	\$4,133.50
DR1A-09-082, Fairview Park, Town of	\$0.00	\$2,938.89	\$2,938.89
DR1A-09-083, Johnson County	\$0.00	\$121,368.28	\$121,368.28
DR1A-09-084, Clay County	\$0.00	\$139,797.26	\$139,797.26
DR1A-09-085, Town of Rockville	\$0.00	\$1,434.60	\$1,434.60
DR1A-09-086, Town of Bargersville	\$0.00	\$9,652.94	\$9,652.94
DR1A-09-087, Johnson County	\$0.00	\$35,507.85	\$35,507.85
DR1A-09-088, Harmony, Town of	\$0.00	\$2,976.50	\$2,976.50
DR1A-09-089, Johnson County	\$0.00	\$18,679.24	\$18,679.24
DR1A-09-090, Seelyville, Town of	\$0.00	\$525.19	\$525.19
DR1A-09-091, Bartholomew County	\$0.00	\$276,517.38	\$276,517.38
DR1A-09-092, Putnam County	\$0.00	\$126,142.07	\$126,142.07



DR1A-09-093, Vermillion County	\$0.00	\$123,779.73	\$123,779.73
DR1A-09-094, City of Martinsville	\$0.00	\$50,339.62	\$50,339.62
DR1A-09-095, Nashville, Town of	\$0.00	\$2,314.10	\$2,314.10
DR1A-09-096, Brown County	\$0.00	\$11,620.49	\$11,620.49
DR1A-09-097, Town of Ellettsville	\$0.00	\$1,476.54	\$1,476.54
DR1A-09-098, Monroe County	\$0.00	\$33,523.43	\$33,523.43
DR1A-09-099, Shelby County	\$0.00	\$79,842.49	\$79,842.49
DR1A-09-100, Brown County	\$0.00	\$38,667.57	\$38,667.57
DR1A-09-101, Vigo County	\$0.00	\$288,910.56	\$288,910.56
DR1A-09-102, City of Bloomington	\$0.00	\$6,153.23	\$6,153.23
DR1A-09-103, Clay County	\$0.00	\$2,500.00	\$2,500.00
DR1A-09-104, Clay County	\$0.00	\$4,089.72	\$4,089.72
DR1A-09-105, Parke County	\$0.00	\$41,310.49	\$41,310.49
DR1A-09-106, Washington County	\$0.00	\$17,976.32	\$17,976.32
DR1A-09-107, Shelby County	\$0.00	\$5,236.20	\$5,236.20
DR1A-09-108, Johnson County	\$0.00	\$29,031.70	\$29,031.70
DR1A-09-109, Johnson County	\$0.00	\$511,176.00	\$511,176.00
DR1A-09-110, Martinsville	\$0.00	\$87,095.30	\$87,095.30
DR1A-09-111, Morgan County	\$0.00	\$295,212.26	\$295,212.26
DR1A-09-112, Morgan County	\$0.00	\$18,617.50	\$18,617.50
DR1A-09-113, Morgan County	\$0.00	\$32,518.06	\$32,518.06
DR1A-09-114, Owen County	\$0.00	\$26,500.00	\$26,500.00
DR1A-09-115, Owen County	\$0.00	\$648,215.63	\$648,215.63
DR1A-09-116, Prince's Lakes	\$0.00	\$89,103.00	\$89,103.00
DR1A-09-117, Prince's Lakes	\$0.00	\$168,995.00	\$168,995.00
DR1A-09-118, Seelyville	\$0.00	\$31,500.00	\$31,500.00
DR1A-09-119, Terre Haute	\$0.00	\$49,710.00	\$49,710.00
DR1A-09-120, West Terre Haute	\$0.00	\$20,492.00	\$20,492.00
DR1A-09-121, Franklin, City of	\$0.00	\$211,800.13	\$211,800.13
DR1A-09-122, Johnson County	\$0.00	\$195,775.00	\$0.00
DR1B-09-001, Bartholomew County	\$0.00	\$1,375,861.00	\$1,375,861.00
DR1B-09-002, Bartholomew County	\$0.00	\$1,255,000.94	\$1,255,000.94
DR1B-09-003, Bartholomew County	\$0.00	\$56,006.00	\$56,006.00
DR1B-09-004, Town of Morgantown	\$0.00	\$799,500.00	\$780,903.88
DR1B-09-005, Crawfordsville	\$0.00	\$983,814.00	\$983,814.00
DR1B-09-006, Bloomington	\$0.00	\$207,194.00	\$207,194.00
DR1B-09-007, Montgomery County	\$72,918.23	\$540,500.00	\$531,525.31
DR1B-09-008, Putnam County	\$0.00	\$464,789.00	\$464,789.00
DR1B-09-009, Trafalgar	\$0.00	\$235,320.04	\$235,320.04
DR1B-09-010, Vincennes, City of	\$0.00	\$129,066.00	\$129,066.00



DR1B-09-011, Prince's Lakes	\$0.00	\$1,756,728.00	\$1,329,885.21
DR1B-09-012, Morgan County - Edgewood	\$91,250.00	\$1,092,600.00	\$1,092,600.00
DR1B-09-013, Prince's Lakes	\$87,693.70	\$375,403.00	\$330,761.83
DR1B-09-014, Prince's Lakes	\$0.00	\$1,541,000.00	\$0.00
DR1B-09-015, Morgan County	\$1,050.00	\$1,075,100.00	\$1,075,100.00
DR1B-09-016, Owen County	\$174,269.46	\$421,107.75	\$174,269.46
DR1B-09-017, Greencastle, City of	\$389,980.01	\$530,329.00	\$445,879.24
DR1B-09-018, Greensburg, City of	\$355,918.53	\$2,000,000.00	\$2,000,000.00
DR1B-09-019, Clinton	\$30,000.00	\$500,712.00	\$380,000.00
DR1B-09-020, Martinsville	\$114,407.00	\$130,520.00	\$125,977.00
DR1B-09-021, Bloomington	\$0.00	\$1,504,552.00	\$0.00
DR1B-09-022, Jennings County	\$1,041,162.62	\$1,844,750.00	\$1,041,162.62
DR1B-09-023, Johnson County	\$218,233.66	\$681,197.00	\$321,612.89
DR1B-09-024, Lawrenceburg	\$404,342.00	\$674,800.00	\$404,342.00
DR1B-09-025, Hazelton, Town of	\$52,588.93	\$1,612,900.00	\$620,573.17
DR1B-09-026, Terre Haute	\$0.00	\$754,587.00	\$0.00
DR1FA-09-001, Emergency Flood Assistance	\$0.00	\$823,406.00	\$821,844.85
DR1HB Administration, DR1HB Flood Buyout Administration	\$7,500.00	\$386,549.05	\$119,338.67
DR1HB Projects, Buyout of Residential Properties	\$244,941.36	\$7,344,929.60	\$4,345,300.52



Activities

Grantee Activity Number:DR1-09-Admin-AActivity Title:State Admin

Activitiy Category:	Activity Status:
Administration	Under Way
Project Number:	Project Title:
DR1-09-Admin	State Admin
Projected Start Date:	Projected End Date:
09/01/2008	12/31/2012
Benefit Type:	Completed Activity Actual End Date:

National Objective: N/A

Overall

Total Projected Budget from All Sources
Total Budget
Total Obligated
Total Funds Drawdown
Program Funds Drawdown
Program Income Drawdown
Program Income Received
Total Funds Expended
State of Indiana
Match Contributed

Activity Description:

General Admin

Location Description:

State of Indiana

Activity Progress Narrative:

Accomplishments Performance Measures

No Accomplishments Performance Measures found.

Responsible Organization: State of Indiana

Oct 1 thru Dec 31, 2012	To Date
N/A	\$1,247,875.00
\$1,247,875.00	\$1,247,875.00
\$0.00	\$1,247,875.00
\$14,378.45	\$379,765.15
\$14,378.45	\$379,765.15
\$0.00	\$0.00
\$0.00	\$0.00
\$14,378.45	\$379,765.15
\$14,378.45	\$379,765.15
\$0.00	\$0.00



No Beneficiaries Performance Measures found.

Activity Locations

No Activity Locations found.

Other Funding Sources Budgeted - Detail

No Other Match Funding Sources Found

Other Funding Sources No Other Funding Sources Found Total Other Funding Sources



Grantee Activity Number: Activity Title:

DR1A-09-002C Road/Bridge repairs

Activitiy Category:	Activity Status: Completed Project Title:				
Construction/reconstruction of streets					
Project Number:					
DR1A-09-002	Gosport, Town of				
Projected Start Date:	Projected End Date:				
05/31/2009	12/31/2009				
Benefit Type: Area()	Completed Activity Actual End Date				
National Objective:	Responsible Organization:				
Low/Mod	Gosport, Town of				
Overall	Oct 1 thru Dec 31, 2012	To Date			
Total Projected Budget from All Sources	N/A	\$606.03			
Total Budget	\$606.03	\$606.03			
Total Obligated	\$0.00	\$606.03			
Total Funds Drawdown	\$0.00	\$606.03			
Program Funds Drawdown	\$0.00	\$606.03			
Program Income Drawdown	\$0.00	\$0.00			
Program Income Received	\$0.00	\$0.00			
Total Funds Expended	\$0.00	\$606.03			

Activity Description:

regravel and compact roads washed away by Flood.

Location Description:

400 E Main,

Activity Progress Narrative:

-	This Report Period	Cumulative Actual Total / Expected
	Total	Total
# of Linear feet of Public Improvement	0	1200/1200





No Beneficiaries Performance Measures found.

Activity Locations

No Activity Locations found.

Other Funding Sources Budgeted - Detail

No Other Match Funding Sources Found

Other Funding Sources No Other Funding Sources Found Total Other Funding Sources



DR1A-09-002D Debris Removal

Activitiy Category:	Activity Status:				
Debris removal	Completed				
Project Number:	Project Title:				
DR1A-09-002	Gosport, Town of				
Projected Start Date:	Projected End Date:				
05/31/2009	12/31/2009				
Benefit Type: Area()	Completed Activity Actual	End Date:			
National Objective:	Responsible Organization:				
Low/Mod	Gosport, Town of				
Overall	Oct 1 thru Dec 31, 2012	To Date			
Total Projected Budget from All Sources	N/A	\$957.75			
Total Budget	\$957.75	\$957.75			
Total Obligated	\$0.00	\$957.75			
Total Funds Drawdown	\$0.00	\$957.75			
Program Funds Drawdown	\$0.00	\$957.75			
Program Income Drawdown	\$0.00	\$0.00			
Program Income Received	\$0.00	\$0.00			
Total Funds Expended	\$0.00	\$957.75			
Match Contributed	\$0.00	\$0.00			

Activity Description:

Debris removal throughout the Town of Gosport from the May Flood.

Location Description:

Town of Gosport, P.O. Box 146, Gosport, IN 47433

Activity Progress Narrative:

	This Report Period	Cumulative Actual Total / Expected
	Total	Total
# of Properties	0	0/0
# of Businesses	0	0/0



	This Report Period		Cumulative Actual Total / Expected		xpected		
	Low	Mod	Total	Low	Mod	Total Low/I	Mod%
# of Households	0	0	0	0/0	0/0	0/0	0

Activity Locations

No Activity Locations found.

Other Funding Sources Budgeted - Detail

No Other Match Funding Sources Found

Other Funding Sources

No Other Funding Sources Found Total Other Funding Sources



DR1A-09-006B debris removal

Activitiy Category:	Activity Status:	
Debris removal	Completed	
Project Number:	Project Title:	
DR1A-09-006	Trafalgar, Town of	
Projected Start Date:	Projected End Date:	
06/16/2009	12/31/2010	
Benefit Type: Direct (HouseHold)	Completed Activity Actual I	End Date:
National Objective:	Responsible Organization:	
Low/Mod	Trafalgar, Town of	
Overall	Oct 1 thru Dec 31, 2012	To Date
Total Projected Budget from All Sources	N/A	\$1,575.00
Total Projected Budget from All Sources Total Budget	N/A \$1,575.00	\$1,575.00 \$1,575.00
		. ,
Total Budget	\$1,575.00	\$1,575.00
Total Budget Total Obligated	\$1,575.00 \$0.00	\$1,575.00 \$1,575.00
Total Budget Total Obligated Total Funds Drawdown	\$1,575.00 \$0.00 \$0.00	\$1,575.00 \$1,575.00 \$1,575.00
Total Budget Total Obligated Total Funds Drawdown Program Funds Drawdown	\$1,575.00 \$0.00 \$0.00 \$0.00	\$1,575.00 \$1,575.00 \$1,575.00 \$1,575.00
Total Budget Total Obligated Total Funds Drawdown Program Funds Drawdown Program Income Drawdown	\$1,575.00 \$0.00 \$0.00 \$0.00 \$0.00 \$0.00	\$1,575.00 \$1,575.00 \$1,575.00 \$1,575.00 \$0.00
Total Budget Total Obligated Total Funds Drawdown Program Funds Drawdown Program Income Drawdown Program Income Received	\$1,575.00 \$0.00 \$0.00 \$0.00 \$0.00 \$0.00 \$0.00	\$1,575.00 \$1,575.00 \$1,575.00 \$1,575.00 \$0.00 \$0.00

Activity Description:

Debris removal from road as a result of May 2008 flooding (FEMA 1766)

Location Description:

PO Box 7 800 S. Indian Creek Drive Trafalgar, Indiana 46181

Activity Progress Narrative:

-	This Report Period	Cumulative Actual Total / Expected
	Total	Total
# of Properties	1	1/1



	This Report Period		Cumulative Actual Total / Expected				
	Low	Mod	Total	Low	Mod	Total Lo	w/Mod%
# of Households	0	0	0	0/0	249/249	338/338	73.67

Activity Locations

No Activity Locations found.

Other Funding Sources Budgeted - Detail

No Other Match Funding Sources Found

Other Funding Sources

No Other Funding Sources Found Total Other Funding Sources



Grantee Activity Number: Activity Title: DR1A-09-010A other public facility

Activitiy Category:

Rehabilitation/reconstruction of a public improvement

Project Number:

DR1A-09-010

Projected Start Date: 06/17/2009

Benefit Type:

Area ()

National Objective: Urgent Need

	Activity Status:
(Completed
	Project Title:
	Crawfordsville
	Projected End Date:
	12/31/2010
	Completed Activity Actual End Date:

Responsible Organization:

Crawfordsville

Overall Total Projected Budget from All Sources	Oct 1 thru Dec 31, 2012 N/A	To Date \$15,158.76
Total Budget	\$15,158.76	\$15,158.76
Total Obligated	\$0.00	\$15,158.76
Total Funds Drawdown	\$0.00	\$15,158.76
Program Funds Drawdown	\$0.00	\$15,158.76
Program Income Drawdown	\$0.00	\$0.00
Program Income Received	\$0.00	\$0.00
Total Funds Expended	\$0.00	\$15,158.76
Crawfordsville	\$0.00	\$15,158.76
Match Contributed	\$0.00	\$0.00

Activity Description:

Other public facilities - electric restoration due to heavy storms May 2008 (FEMA 1766)

Location Description:

300 East Pike Street Crawfordsville, Indiana 47933

Activity Progress Narrative:

-	This Report Period	Cumulative Actual Total / Expected
	Total	Total
# of cable feet of public utility	1000	1000/1000





No Beneficiaries Performance Measures found.

Activity Locations					
Address	City	County	State	Zip	Status / Accept
			Indiana	-	Not Validated / N
Other Funding Sources Budg					
Other Funding Sources					Amount
No Other Funding Sources Found					
Total Other Funding Sources					





Activitiy Category:	Activity Status:	
Debris removal	Completed	
Project Number:	Project Title:	
DR1A-09-010	Crawfordsville	
Projected Start Date:	Projected End Date:	
06/17/2009	12/31/2010	
Benefit Type: Direct(HouseHold)	Completed Activity Actual	End Date:
National Objective:	Responsible Organization:	
Urgent Need	Crawfordsville	
Overall	Oct 1 thru Dec 31, 2012	To Date
Total Projected Budget from All Sources	N/A	\$3,131.78
Total Budget	\$3,131.78	\$3,131.78
Total Obligated	\$0.00	\$3,131.78
Total Funds Drawdown	\$0.00	\$3,131.78
Program Funds Drawdown	\$0.00	\$3,131.78
Program Income Drawdown	\$0.00	\$0.00
Program Income Received	\$0.00	\$0.00
Total Funds Expended	\$0.00	\$3,131.78
Match Contributed	\$0.00	\$0.00

Activity Description:

Debris removal throughout the Crawfordsville due to severe storms during May 2008, FEMA 1766.

Location Description:

300 E. Pike Street Crawfordsville, Indiana 47933

Activity Progress Narrative:

Accomplishments Performance Measures

No Accomplishments Performance Measures found.

Beneficiaries Performance Measures

	This Report Period		Cumulative Actual Total / Expected				
	Low	Mod	Total	Low	Mod	Total Lo	w/Mod%
# of Households	0	0	0	0/0	2546/2546	5500/5500	46.29



Other Funding Sources Budgeted - Detail

No Other Match Funding Sources Found

Other Funding Sources

No Other Funding Sources Found Total Other Funding Sources



Grantee Activity Number: DR1A-09-011B

Activity Title:

roads

Activitiy Category:	Activity Status:		
Construction/reconstruction of streets	Completed		
Project Number:	Project Title:		
DR1A-09-011	Fountain County		
Projected Start Date:	Projected End Date:		
06/17/2009	12/31/2010		
Benefit Type: Area ()	Completed Activity Actual End Date:		
National Objective:	Responsible Organization:		
Urgent Need	Fountain County		
Overall	Oct 1 thru Dec 31, 2012	To Date	
Overall Total Projected Budget from All Sources	Oct 1 thru Dec 31, 2012 N/A	To Date \$20,925.18	
Total Projected Budget from All Sources	N/A	\$20,925.18	
Total Projected Budget from All Sources Total Budget	N/A \$20,925.18	\$20,925.18 \$20,925.18	
Total Projected Budget from All Sources Total Budget Total Obligated	N/A \$20,925.18 \$0.00	\$20,925.18 \$20,925.18 \$20,925.18	
Total Projected Budget from All Sources Total Budget Total Obligated Total Funds Drawdown	N/A \$20,925.18 \$0.00 \$0.00	\$20,925.18 \$20,925.18 \$20,925.18 \$20,925.18	
Total Projected Budget from All Sources Total Budget Total Obligated Total Funds Drawdown Program Funds Drawdown	N/A \$20,925.18 \$0.00 \$0.00 \$0.00	\$20,925.18 \$20,925.18 \$20,925.18 \$20,925.18 \$20,925.18	
Total Projected Budget from All Sources Total Budget Total Obligated Total Funds Drawdown Program Funds Drawdown Program Income Drawdown	N/A \$20,925.18 \$0.00 \$0.00 \$0.00 \$0.00	\$20,925.18 \$20,925.18 \$20,925.18 \$20,925.18 \$20,925.18 \$20,925.18	
Total Projected Budget from All Sources Total Budget Total Obligated Total Funds Drawdown Program Funds Drawdown Program Income Drawdown Program Income Received	N/A \$20,925.18 \$0.00 \$0.00 \$0.00 \$0.00 \$0.00	\$20,925.18 \$20,925.18 \$20,925.18 \$20,925.18 \$20,925.18 \$0.00 \$0.00	

Activity Description:

Road improvements due to the heavy storms in May 2008 (FEMA 1766)

Location Description:

Roberts Rd, Wabash Chapel, Snoddy Hill, Bunker Town, Barker Roads, Coopers Chapel Rd, South Osborn Rd, Silver Islan, Hibbs, Coopers Chapel, South Tow Path Roads,, Lake Hideaway Road, 700 S Road, CR 310 E, Watt Rd, CR 450 S, Allen, 500 S, 400 E, Mountain Rd, Lime Pit, Zackmire, Livengood, Crooked Rd, CR 170 W, CR 900 S, 200 E, 370 E, 530 E, Carlson, CR 1000 S at CR 270 E,

Activity Progress Narrative:

	This Report Period	Cumulative Actual Total / Expected
	Total	Total
# of Linear feet of Public Improvement	8132	8132/8132



No Beneficiaries Performance Measures found.

Activity Locations					
Address	City	County	State	Zip	Status / Accept
			Indiana	-	Not Validated / N
Other Funding Sources Budg No Other Match Funding Source					
Other Funding Sources					Amount
No Other Funding Sources Found					
Total Other Funding Sources					

Community Development Systems Disaster Recovery Grant Reporting System (DRGR)



Activitiy Category:	Activity Status:	
Debris removal	Completed	
Project Number:	Project Title:	
DR1A-09-016	Posey County	
Projected Start Date:	Projected End Date:	
06/18/2009	12/31/2010	
Benefit Type: Direct (HouseHold)	Completed Activity Actual	End Date:
National Objective:	Responsible Organization:	
Low/Mod	Posey County	
Overall	Oct 1 thru Dec 31, 2012	To Date
Total Projected Budget from All Sources	N/A	\$471.89
Total Budget	\$471.89	\$471.89
Total Obligated	\$0.00	\$471.89
Total Funds Drawdown	\$0.00	\$471.89
Program Funds Drawdown	\$0.00	\$471.89
Program Income Drawdown	\$0.00	\$0.00
Program Income Received	\$0.00	\$0.00
Total Funds Expended	\$0.00	\$471.89
Posey County	\$0.00	\$471.89
Match Contributed	\$0.00	\$0.00

Activity Description:

Removal of debris from bridge and road resulting from May/June 2008 severe weather (FEMA 1766)

Location Description:

126 E. Third Street Mount Vernon, Indiana 47260

Activity Progress Narrative:

-	This Report Period	Cumulative Actual Total / Expected
	Total	Total
# of Properties	2	2/2



	This	This Report Period		Cumulative Actual Total / Expected			
	Low	Mod	Total	Low	Mod	Total Lo	w/Mod%
# of Households	0	0	0	0/0	6021/6021	10205/10205	59.00

Activity Locations

No Activity Locations found.

Other Funding Sources Budgeted - Detail

No Other Match Funding Sources Found

Other Funding Sources

No Other Funding Sources Found Total Other Funding Sources



Grantee Activity Number: Activity Title: DR1A-09-032B wastewater facilities

Activitiy Category:

Construction/reconstruction of water/sewer lines or systems

Project Number:

DR1A-09-032

Projected Start Date:

07/24/2009

Benefit Type: Area ()

National Objective: Urgent Need

U

Activity Status:
Completed
Project Title:
Danville, Town of
Projected End Date:
12/31/2010
Completed Activity Actual End Date:

Responsible Organization:

Danville, Town of

Overall	Oct 1 thru Dec 31, 2012	To Date
Total Projected Budget from All Sources	N/A	\$11,069.25
Total Budget	\$11,069.25	\$11,069.25
Total Obligated	\$0.00	\$11,069.25
Total Funds Drawdown	\$0.00	\$11,069.25
Program Funds Drawdown	\$0.00	\$11,069.25
Program Income Drawdown	\$0.00	\$0.00
Program Income Received	\$0.00	\$0.00
Total Funds Expended	\$0.00	\$11,069.25
Danville, Town of	\$0.00	\$11,069.25
Match Contributed	\$0.00	\$0.00

Activity Description:

water treatment repairs as a result of FEMA 1766

Location Description:

147 West Main Street Danville, Indiana 46122

Activity Progress Narrative:

-	This Report Period	Cumulative Actual Total / Expected
	Total	Total
# of Public Facilities	1	1/1



No Beneficiaries Performance Measures found.

Activity Locations					
Address	City	County	State	Zip	Status / Accept
			Indiana	-	Not Validated / N
Other Funding Sources Bud No Other Match Funding Sour	•				
Other Funding Sources					Amount
No Other Funding Sources Found					
Total Other Funding Sources					

Community Development Systems Disaster Recovery Grant Reporting System (DRGR)



Grantee Activity Number: Activity Title:

Activitiy Category:

Rehabilitation/reconstruction of a public improvement

Project Number:

DR1A-09-032

Projected Start Date:

07/24/2009

Benefit Type: Area ()

National Objective: Urgent Need

C

Overall
Total Projected Budget from All Sources
Total Budget
Total Obligated
Total Funds Drawdown
Program Funds Drawdown
Program Income Drawdown
Program Income Received
Total Funds Expended
Danville, Town of

Activity Status: Completed **Project Title:** Danville, Town of **Projected End Date:** 12/31/2010 **Completed Activity Actual End Date:**

Responsible Organization:

Danville, Town of

To Date \$10,909.66
\$10,909.66
\$10,909.66
\$10,909.66
\$10,909.66
\$0.00
\$0.00
\$10,909.66
\$10,909.66
\$0.00

Activity Description:

Match Contributed

repair of park bridge as a result of FEMA 1766

Location Description:

147 West Main Street Danville, Indiana 46122

Activity Progress Narrative:

	This Report Period	Cumulative Actual Total / Expected
	Total	Total
# of Linear feet of Public Improvement	141	141/141





No Beneficiaries Performance Measures found.

Activity Locations					
Address	City	County	State	Zip	Status / Accept
			Indiana	-	Not Validated / N
Other Funding Sources Bud No Other Match Funding Sour	•				
Other Funding Sources					Amount
No Other Funding Sources Found					
Total Other Funding Sources					

Community Development Systems Disaster Recovery Grant Reporting System (DRGR)



Activitiy Category:	Activity Status:					
Debris removal	Completed Project Title: Brownstown, Town of					
Project Number:						
DR1A-09-035						
Projected Start Date:	pjected Start Date: Projected End Date:					
07/28/2009	12/31/2010					
Benefit Type: Direct(HouseHold)	Completed Activity Actual	End Date:				
National Objective:	Responsible Organization:					
Low/Mod	Brownstown, Town of					
Overall	Oct 1 thru Dec 31, 2012	To Date				
Total Projected Budget from All Sources	N/A	\$7,654.98				
Total Budget	\$7,654.98	\$7,654.98				
Total Obligated	\$0.00	\$7,654.98				
Total Funds Drawdown	\$0.00	\$7,654.98				
Program Funds Drawdown	\$0.00	\$7,654.98				
Program Income Drawdown	\$0.00	\$0.00				
Program Income Received	\$0.00	\$0.00				
Total Funds Expended	\$0.00	\$0.00				
Match Contributed						

Activity Description:

Debris removal at various locations throughout the town due to FEMA 1766 Project is complete; monitored for compliance.

Location Description:

200 West Walnut Street Brownstown, IN 47220

Activity Progress Narrative:

Accomplishments Performance Measures

No Accomplishments Performance Measures found.

Beneficiaries Performance Measures

	This Report Period		Cumulativ	ve Actual Total /	Expected		
	Low Mod Total		Total	Low	Mod	Total Lo	w/Mod%
# of Households	0	0	0	0/0	1395/283	2586/525	53.94



Other Funding Sources Budgeted - Detail

No Other Match Funding Sources Found

Other Funding Sources

No Other Funding Sources Found Total Other Funding Sources



Activitiy Category:	Activity Status:		
Debris removal	Completed		
Project Number:	Project Title:		
DR1A-09-063	City of Martinsville		
Projected Start Date:	Projected End Date:		
10/22/2009	12/31/2010		
Benefit Type: Direct (HouseHold)	Completed Activity Actual End Date:		
National Objective:	Responsible Organization:		
Low/Mod	City of Martinsville		
Overall	Oct 1 thru Dec 31, 2012	To Date	
Overall Total Projected Budget from All Sources	Oct 1 thru Dec 31, 2012 N/A	To Date \$97,724.18	
Total Projected Budget from All Sources	N/A	\$97,724.18	
Total Projected Budget from All Sources Total Budget	N/A \$97,724.18	\$97,724.18 \$97,724.18	
Total Projected Budget from All Sources Total Budget Total Obligated	N/A \$97,724.18 \$0.00	\$97,724.18 \$97,724.18 \$97,724.18	
Total Projected Budget from All Sources Total Budget Total Obligated Total Funds Drawdown	N/A \$97,724.18 \$0.00 \$0.00	\$97,724.18 \$97,724.18 \$97,724.18 \$97,724.18	
Total Projected Budget from All Sources Total Budget Total Obligated Total Funds Drawdown Program Funds Drawdown	N/A \$97,724.18 \$0.00 \$0.00 \$0.00	\$97,724.18 \$97,724.18 \$97,724.18 \$97,724.18 \$97,724.18 \$97,724.18	
Total Projected Budget from All Sources Total Budget Total Obligated Total Funds Drawdown Program Funds Drawdown Program Income Drawdown	N/A \$97,724.18 \$0.00 \$0.00 \$0.00 \$0.00	\$97,724.18 \$97,724.18 \$97,724.18 \$97,724.18 \$97,724.18 \$97,724.18 \$0.00	
Total Projected Budget from All Sources Total Budget Total Obligated Total Funds Drawdown Program Funds Drawdown Program Income Drawdown Program Income Received	N/A \$97,724.18 \$0.00 \$0.00 \$0.00 \$0.00 \$0.00	\$97,724.18 \$97,724.18 \$97,724.18 \$97,724.18 \$97,724.18 \$97,724.18 \$0.00 \$0.00	

Activity Description:

Debris Removal due to the May/June 2008 storms (FEMA 1766)

Location Description:

All project worksheets ttates ,city wide

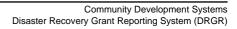
Activity Progress Narrative:

Accomplishments Performance Measures

No Accomplishments Performance Measures found.

Beneficiaries Performance Measures

	This Report Period		Cumulati	ve Actual Total /	Expected		
	Low Mod Total		Total	Low	Mod	Total Lo	w/Mod%
# of Households	0	0	0	0/0	2634/2634	4621/4621	57.00



Other Funding Sources Budgeted - Detail

No Other Match Funding Sources Found

Other Funding Sources

No Other Funding Sources Found Total Other Funding Sources



Grantee Activity Number: Activity Title: DR1A-09-063E Road Repair

Activitiy Category:
Construction/reconstruction of streets
Project Number:
DR1A-09-063
Projected Start Date:
10/22/2009
Benefit Type: Area()
National Objective:
Low/Mod
Overall Total Projected Budget from All Sources
Total Budget

Activity Status: Completed Project Title: City of Martinsville Projected End Date: 12/31/2010 Completed Activity Actual End Date:

Responsible Organization:

City of Martinsville

Overall Total Projected Budget from All Sources	Oct 1 thru Dec 31, 2012 N/A	To Date \$4,314.39
Total Budget	\$4,314.39	\$4,314.39
Total Obligated	\$0.00	\$4,314.39
Total Funds Drawdown	\$0.00	\$4,314.39
Program Funds Drawdown	\$0.00	\$4,314.39
Program Income Drawdown	\$0.00	\$0.00
Program Income Received	\$0.00	\$0.00
Total Funds Expended	\$0.00	\$4,314.39
City of Martinsville	\$0.00	\$4,314.39
Match Contributed	\$0.00	\$0.00

Activity Description:

Road Repair due to the May/June 2008 Storms (FEMA 1766)

Location Description:

4300 Jordan Road, 890 Lincoln Heights, Ohio Street, Byram Blvd-Northewest Street, D. E. Riverbank-Immediately downstream of SR 39 BRidge over White River

Activity Progress Narrative:

	This Report Period	Cumulative Actual Total / Expected
	Total	Total
# of Linear feet of Public Improvement	0	901/901



No Beneficiaries Performance Measures found.

Activity Locations					
Address	City	County	State	Zip	Status / Accept
			Indiana	-	Not Validated / N
Other Funding Sources Bud No Other Match Funding Sour	•				
Other Funding Sources					Amount
No Other Funding Sources Found					
Total Other Funding Sources					

Community Development Systems Disaster Recovery Grant Reporting System (DRGR)



Activitiy Category:	Activity Status:			
Debris removal	Completed			
Project Number:	Project Title:			
DR1A-09-067	City of Terre Haute			
Projected Start Date:	Projected End Date:			
10/27/2009	12/31/2010			
Benefit Type: Area ()	Completed Activity Actual End Date:			
National Objective:	Responsible Organization:			
Low/Mod	City of Terre Haute			
Overall	Oct 1 thru Dec 31, 2012	To Date		
Total Projected Budget from All Sources	N/A	\$9,821.81		
	10/1			
Total Budget	\$9,821.81	\$9,821.81		
Total Budget	\$9,821.81	\$9,821.81		
Total Budget Total Obligated	\$9,821.81 \$0.00	\$9,821.81 \$9,821.81		
Total Budget Total Obligated Total Funds Drawdown	\$9,821.81 \$0.00 \$0.00	\$9,821.81 \$9,821.81 \$9,821.81		
Total Budget Total Obligated Total Funds Drawdown Program Funds Drawdown	\$9,821.81 \$0.00 \$0.00 \$0.00	\$9,821.81 \$9,821.81 \$9,821.81 \$9,821.81		
Total Budget Total Obligated Total Funds Drawdown Program Funds Drawdown Program Income Drawdown	\$9,821.81 \$0.00 \$0.00 \$0.00 \$0.00	\$9,821.81 \$9,821.81 \$9,821.81 \$9,821.81 \$0.00		
Total Budget Total Obligated Total Funds Drawdown Program Funds Drawdown Program Income Drawdown Program Income Received	\$9,821.81 \$0.00 \$0.00 \$0.00 \$0.00 \$0.00 \$0.00	\$9,821.81 \$9,821.81 \$9,821.81 \$9,821.81 \$0.00 \$0.00		

Activity Description:

Debris Removal due to the May/June 2008 Storms (FEMA 1766) Activity complete; project monitored for compliance.

Location Description:

PW states City Wide

Activity Progress Narrative:

Accomplishments Performance Measures

No Accomplishments Performance Measures found.

Beneficiaries Performance Measures

	This Report Period			Cumulative Actual Total / Expected			
	Low	Mod	Total	Low	Mod	Total Low/	Mod%
# of Households	0	0	0	0/0	0/0	0/0	0



Activity Locations					
Address	City	County	State	Zip	Status / Accept
			Indiana	-	Not Validated / N
Other Funding Sources Budgete No Other Match Funding Sources F					
Other Funding Sources					Amount
No Other Funding Sources Found					
Total Other Funding Sources					



DR1A-09-067C Sewer Facilities

Activitiy Category:

Construction/reconstruction of water/sewer lines or systems

Project Number:

DR1A-09-067

Projected Start Date:

10/27/2009

Benefit Type: Area ()

National Objective: Low/Mod

Activity Status: Completed Project Title: City of Terre Haute Projected End Date: 06/30/2011 Completed Activity Actual End Date:

Responsible Organization:

City of Terre Haute

Overall	Oct 1 thru Dec 31, 2012	To Date
Total Projected Budget from All Sources	N/A	\$12,687.83
Total Budget	\$12,687.83	\$12,687.83
Total Obligated	\$0.00	\$12,687.83
Total Funds Drawdown	\$0.00	\$12,687.83
Program Funds Drawdown	\$0.00	\$12,687.83
Program Income Drawdown	\$0.00	\$0.00
Program Income Received	\$0.00	\$0.00
Total Funds Expended	\$0.00	\$12,687.83
City of Terre Haute	\$0.00	\$12,687.83
Match Contributed	\$0.00	\$0.00

Activity Description:

Repaired sewer damage caused by the May/June 2008 Storms (FEMA 1766) Activity complete; monitored for compliance.

Location Description:

86 Antelope Street, Lost Creek near Chickadee Lane

Activity Progress Narrative:

-	This Report Period	Cumulative Actual Total / Expected
	Total	Total
# of Linear feet of Public Improvement	315	315/315



Activity Locations					
Address	City	County	State	Zip	Status / Accept
			Indiana	-	Not Validated / N
Other Funding Sources Budg No Other Match Funding Source					
Other Funding Sources					Amount
No Other Funding Sources Found					
Total Other Funding Sources					



DR1A-09-067D Storm Drianage

Activitiy Category:

Rehabilitation/reconstruction of a public improvement

Project Number:

DR1A-09-067

Projected Start Date:

10/27/2009

Benefit Type: Area ()

National Objective: Low/Mod

Activity Status: Completed Project Title: City of Terre Haute Projected End Date: 12/31/2010 Completed Activity Actual End Date:

Responsible Organization:

City of Terre Haute

Overall	Oct 1 thru Dec 31, 2012	To Date
Total Projected Budget from All Sources	N/A	\$1,532.45
Total Budget	\$1,532.45	\$1,532.45
Total Obligated	\$0.00	\$1,532.45
Total Funds Drawdown	\$0.00	\$1,532.45
Program Funds Drawdown	\$0.00	\$1,532.45
Program Income Drawdown	\$0.00	\$0.00
Program Income Received	\$0.00	\$0.00
Total Funds Expended	\$0.00	\$1,532.45
City of Terre Haute	\$0.00	\$1,532.45
Match Contributed	\$0.00	\$0.00

Activity Description:

Storm drainage repairs due to the May/June 2008 storms (FEMA) 1766 Activity is complete; project monitored for compliance.

Location Description:

Lost Creek at Florida Avenue

Activity Progress Narrative:

	This Report Period	Cumulative Actual Total / Expected
	Total	Total
# of Linear feet of Public Improvement	33	33/33





Activity Locations					
Address	City	County	State	Zip	Status / Accept
			Indiana	-	Not Validated / N
Other Funding Sources Buc No Other Match Funding Source	•				
Other Funding Sources					Amount
No Other Funding Sources Found					
Total Other Funding Sources					



DR1A-09-069B Water Treatment Plant

Activitiy Category:

Construction/reconstruction of water/sewer lines or systems

Project Number:

DR1A-09-069

Projected Start Date:

11/13/2009

Benefit Type: Area ()

National Objective: Low/Mod

Activity Status: Completed Project Title: Town of Medora Projected End Date: 12/31/2010 Completed Activity Actual End Date:

Responsible Organization:

Medora, Town of

Overall	Oct 1 thru Dec 31, 2012	To Date
Total Projected Budget from All Sources	N/A	\$2,803.85
Total Budget	\$2,803.85	\$2,803.85
Total Obligated	\$0.00	\$2,803.85
Total Funds Drawdown	\$0.00	\$2,803.85
Program Funds Drawdown	\$0.00	\$2,803.85
Program Income Drawdown	\$0.00	\$0.00
Program Income Received	\$0.00	\$0.00
Total Funds Expended	\$0.00	\$2,803.85
Medora, Town of	\$0.00	\$2,803.85
Match Contributed	\$0.00	\$0.00

Activity Description:

Water treatment Plant repairs due to the May/June 2008 Storms (FEMA 1766)

Location Description:

The one pager PW states Water Treatment Plant

Activity Progress Narrative:

-	This Report Period	Cumulative Actual Total / Expected
	Total	Total
# of Public Facilities	1	1/1





No Beneficiaries Performance Measures found.

Activity Locations					
Address	City	County	State	Zip	Status / Accept
			Indiana	-	Not Validated / N
Other Funding Sources Bud No Other Match Funding Sour	•				
Other Funding Sources					Amount
No Other Funding Sources Found					
Total Other Funding Sources					

Community Development Systems Disaster Recovery Grant Reporting System (DRGR)



DR1A-09-081B water/sewer lines/lift stations

Activitiy Category:

Construction/reconstruction of water/sewer lines or systems

Project Number:

DR1A-09-081

Projected Start Date:

12/23/2009

Benefit Type: Area ()

National Objective: Urgent Need

Responsible Organization:

Center Point, Town of

Overall Total Projected Budget from All Sources Total Budget Total Obligated Total Funds Drawdown Program Funds Drawdown Program Income Drawdown	Oct 1 thru Dec 31, 2012 N/A \$2,633.50 \$0.00 \$0.00 \$0.00 \$0.00 \$0.00	To Date \$2,633.50 \$2,633.50 \$2,633.50 \$2,633.50 \$2,633.50 \$0.00
Program Income Received	\$0.00	\$0.00
Total Funds Expended	\$0.00	\$2,633.50
Center Point, Town of	\$0.00	\$2,633.50
Match Contributed	\$0.00	\$0.00

Activity Description:

Restore water lines, sewer lift statio and the water supply booster pump controller to pre-disaster conditions.

Location Description:

CR E200N (water lines) 200 ft south-southwest of bend in S. Cherry Street (lift station) Southwest corner of CR N200E and CR E600N and at the center point water tower (booster pump controller station)

Activity Progress Narrative:

	This Report Period	Cumulative Actual Total / Expected
	Total	Total
# of Public Facilities	2	2/2
# of Linear feet of Public Improvement	400	400/400



Activity Locations					
Address	City	County	State	Zip	Status / Accept
			Indiana	-	Not Validated / N
Other Funding Sources Budg No Other Match Funding Source					
Other Funding Sources					Amount
No Other Funding Sources Found					
Total Other Funding Sources					



DR1A-09-085B Public Utlilitites

Activitiy Category:

Rehabilitation/reconstruction of a public improvement

Project Number:

DR1A-09-085

Projected Start Date:

01/06/2010

Benefit Type: Area ()

National Objective: Urgent Need

Activity Status: Completed Project Title: Town of Rockville Projected End Date: 12/31/2010 Completed Activity Actual End Date:

Responsible Organization:

Rockville, Town of

Overall Total Projected Budget from All Sources	Oct 1 thru Dec 31, 2012 N/A	To Date \$934.60
Total Budget	\$934.60	\$934.60
Total Obligated	\$0.00	\$934.60
Total Funds Drawdown	\$0.00	\$934.60
Program Funds Drawdown	\$0.00	\$934.60
Program Income Drawdown	\$0.00	\$0.00
Program Income Received	\$0.00	\$0.00
Total Funds Expended	\$0.00	\$934.60
Rockville, Town of	\$0.00	\$934.60
Match Contributed	\$0.00	\$0.00

Activity Description:

Replaced and removed wooden poles due ot the May/June 2008 storms

Location Description:

103 West High St.

Activity Progress Narrative:

Accomplishments Performance Measures

	This Report Period	Cumulative Actual Total / Expected
	Total	Total
# of Linear feet of Public Improvement	80	80/80

45



Activity Locations					
Address	City	County	State	Zip	Status / Accept
			Indiana	-	Not Validated / N
Other Funding Sources Budg					
Other Funding Sources					Amount
No Other Funding Sources Found					
Total Other Funding Sources					





DR1A-09-088A storm sewers

Activitiy Category:	Activity Status:	
Rehabilitation/reconstruction of public facilities	Completed	
Project Number:	Project Title:	
DR1A-09-088	Harmony, Town of	
Projected Start Date:	Projected End Date:	
01/22/2010	09/30/2011	
Benefit Type: Area()	Completed Activity Actual I	End Date:
National Objective:	Responsible Organization:	
Urgent Need	Harmony, Town of	
Overall	Oct 1 thru Dec 31, 2012	To Date
Total Projected Budget from All Sources	N/A	\$2,976.50
Total Budget	\$2,976.50	\$2,976.50
Total Budget Total Obligated	\$2,976.50 \$0.00	\$2,976.50 \$2,976.50
-		. ,
Total Obligated	\$0.00	\$2,976.50
Total Obligated Total Funds Drawdown	\$0.00 \$0.00	\$2,976.50 \$2,976.50
Total Obligated Total Funds Drawdown Program Funds Drawdown	\$0.00 \$0.00 \$0.00	\$2,976.50 \$2,976.50 \$2,976.50
Total Obligated Total Funds Drawdown Program Funds Drawdown Program Income Drawdown	\$0.00 \$0.00 \$0.00 \$0.00	\$2,976.50 \$2,976.50 \$2,976.50 \$0.00

Activity Description:

Match Contributed

Replace storm drainage pipes and washouts around maholes.

Location Description:

NW corner of Voorhess and Vine St., SE corner of Vine and State Streets, SW corner of Vine and State Streets in Harmony, Indiana

\$0.00

Activity Progress Narrative:

Accomplishments Performance Measures

	This Report Period	Cumulative Actual Total / Expected
	Total	Total
# of Public Facilities	1	1/1

\$0.00



Activity Locations					
Address	City	County	State	Zip	Status / Accept
			Indiana	-	Not Validated / N
Other Funding Sources Buc No Other Match Funding Source	•				
Other Funding Sources					Amount
No Other Funding Sources Found					
Total Other Funding Sources					



Activitiy Category:	Activity Status:				
Administration	Completed				
Project Number:	Project Title:				
DR1A-09-091	Bartholomew County				
Projected Start Date:	Projected End Date:				
06/14/2011	12/31/2012				
Benefit Type:	Completed Activity Actual	End Date:			
National Objective:	Responsible Organization:				
N/A	Bartholomew County				
Overall	Oct 1 thru Dec 31, 2012 To I				
Total Projected Budget from All Sources	N/A	\$5,145.00			
Total Budget	\$5,145.00	\$5,145.00			
Total Obligated	\$0.00	\$5,145.00			
Total Funds Drawdown	\$0.00	\$5,145.00			
Program Funds Drawdown	\$0.00	\$5,145.00			
Program Income Drawdown	\$0.00 \$0.00				
Program Income Received	\$0.00	\$0.00			
Total Funds Expended	\$0.00	\$5,145.00			

Activity Description:

Local administration of a disaster reimbursement project for Bartholomew Consolidated School Corporation.

Location Description:

404 Third Street, Suite 101 Columbus, IN 47201 various schools in the county

Activity Progress Narrative:

Accomplishments Performance Measures

No Accomplishments Performance Measures found.

Beneficiaries Performance Measures



Other Funding Sources Budgeted - Detail

No Other Match Funding Sources Found

Other Funding Sources

No Other Funding Sources Found Total Other Funding Sources Amount



DR1A-09-093C streets/bridges

Activitiy Category:	Activity Status:	
Construction/reconstruction of streets	Completed	
Project Number:	Project Title:	
DR1A-09-093	Vermillion County	
Projected Start Date:	Projected End Date:	
02/01/2010	09/30/2011	
Benefit Type:	Completed Activity Actual I	End Date:
Area ()		
National Objective:	Responsible Organization:	
Urgent Need	Vermillion County	
Overall	Oct 1 thru Dec 31, 2012	To Date
Total Projected Budget from All Sources	N/A	\$99,988.45
Total Budget	\$99,988.45	\$99,988.45
Total Obligated	\$0.00	\$99,988.45
Total Funds Drawdown	\$0.00	\$99,988.45
Program Funds Drawdown	\$0.00	\$99,988.45
Program Income Drawdown	\$0.00	\$0.00
Program Income Received	\$0.00	\$0.00
Total Funds Expended	\$0.00	\$99,988.45
		\$ \$\$\$\$\$\$\$\$\$
Vermillion County	\$0.00	\$99,988.45

Activity Description:

Repair of roads and bridges damaged by the disaster FEMA 1766

Location Description:

Newport bridge,CR1150N, 1650N, 1300S, Broadway St.,Rangeline Rd., CR 1780S, CR 600N, CR 50E, CR 1425S, 250W, 600S, 50E, 250W 100N,700N,900N,350E, 150W, 350S, 150S, 800S, 850S, 350E, 310N, 25W,100N, 1150S,200W, 1250S, 850S, 100E, 50E, 8th Street,

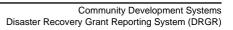
Activity Progress Narrative:

	This Report Period	Cumulative Actual Total / Expected
	Total	Total
# of Linear feet of Public Improvement	15259	15259/15259





Activity Locations					
Address	City	County	State	Zip	Status / Accept
			Indiana	-	Not Validated / N
Other Funding Sources Budg					
Other Funding Sources					Amount
No Other Funding Sources Found					
Total Other Funding Sources					





DR1A-09-094B **Public Buildings**

Activitiy Category: Activity Status: Rehabilitation/reconstruction of public facilities Completed **Project Number: Project Title:** DR1A-09-094 City of Martinsville **Projected Start Date: Projected End Date:** 02/02/2010 12/31/2010 **Completed Activity Actual End Date: Benefit Type:** Area () National Objective: **Responsible Organization: Urgent Need** City of Martinsville **Overall** Oct 1 thru Dec 31, 2012 **Total Projected Budget from All Sources** N/A **Total Budget** \$48,839.62 **Total Obligated** \$0.00 **Total Funds Drawdown** \$0.00 **Program Funds Drawdown** \$0.00

Match Contributed

Activity Description:

Program Income Drawdown

Program Income Received

City of Martinsville

Total Funds Expended

Reconstruction of 2 public buildings due to the May/June 2008 Floods.

Location Description:

1360 East Gray Street, 500 E. Mahalasville Road.

Activity Progress Narrative:

Accomplishments Performance Measures

	This Report Period	Cumulative Actual Total / Expected
	Total	Total
# of Public Facilities	2	2/2

\$0.00

\$0.00

\$0.00

\$0.00

\$0.00

To Date

\$48,839.62

\$48,839.62

\$48,839.62

\$48,839.62

\$48,839.62

\$48,839.62

\$48,839.62

\$0.00

\$0.00

\$0.00



Activity Locations					
Address	City	County	State	Zip	Status / Accept
			Indiana	-	Not Validated / N
Other Funding Sources Buc No Other Match Funding Source	•				
Other Funding Sources					Amount
No Other Funding Sources Found					
Total Other Funding Sources					



Activitiy Category:	Activity Status:	
Debris removal	Completed	
Project Number:	Project Title:	
DR1A-09-095	Nashville, Town of	
Projected Start Date:	Projected End Date:	
02/02/2010	09/30/2011	
Benefit Type: Direct (Person)	Completed Activity Actual I	End Date:
National Objective:	Responsible Organization:	
Urgent Need	Nashville, Town of	
Overall	Oct 1 thru Dec 31, 2012	To Date
Total Projected Budget from All Sources	N/A	\$521.21
Total Budget	\$521.21	\$521.21
Total Obligated		
Total Obligated	\$0.00	\$521.21
Total Funds Drawdown	\$0.00 \$0.00	\$521.21 \$521.21
	+	+ -
Total Funds Drawdown	\$0.00	\$521.21
Total Funds Drawdown Program Funds Drawdown	\$0.00 \$0.00	\$521.21 \$521.21
Total Funds Drawdown Program Funds Drawdown Program Income Drawdown	\$0.00 \$0.00 \$0.00	\$521.21 \$521.21 \$0.00
Total Funds Drawdown Program Funds Drawdown Program Income Drawdown Program Income Received	\$0.00 \$0.00 \$0.00 \$0.00	\$521.21 \$521.21 \$0.00 \$0.00

Activity Description:

debris removal of silt and mud at the wastewater treatment plant. 12/22/2010 Activity complete; project monitored for compliance.

Location Description:

wastewater treatment plant, Nashville, IN

Activity Progress Narrative:

	This Report Period	Cumulative Actual Total / Expected
	Total	Total
# of Properties	1	1/1



	This	This Report Period		Cumulative	Cumulative Actual Total / Expected		
	Low	Mod	Total	Low	Mod	Total Lo	w/Mod%
# of Persons	0	0	0	0/0	453/453	825/825	54.91

Activity Locations

No Activity Locations found.

Other Funding Sources Budgeted - Detail

No Other Match Funding Sources Found

Other Funding Sources

No Other Funding Sources Found Total Other Funding Sources Amount



Activitiy Category:

Construction/reconstruction of water/sewer lines or systems

Project Number:

DR1A-09-096

Projected Start Date:

02/04/2010

Benefit Type: Area ()

National Objective: Low/Mod

Activity Status:
Completed
Project Title:
Brown County
Projected End Date:
12/31/2010
Completed Activity Actual End Date:

Responsible Organization:

Brown County

Overall Total Projected Budget from All Sources	Oct 1 thru Dec 31, 2012 N/A	To Date \$11,445.49
Total Budget	\$11,445.49	\$11,445.49
Total Obligated	\$0.00	\$11,445.49
Total Funds Drawdown	\$0.00	\$11,445.49
Program Funds Drawdown	\$0.00	\$11,445.49
Program Income Drawdown	\$0.00	\$0.00
Program Income Received	\$0.00	\$0.00
Total Funds Expended	\$0.00	\$11,445.49
Brown County	\$0.00	\$11,445.49
Match Contributed	\$0.00	\$0.00

Activity Description:

Reconstruction of water utiitly damaged by the May/June 2008 Storms.

Location Description:

On Ike Shipley Road, near an old iron bridge on SR 135, on Plum Creek, Mathis Road, Lowe Drive, PW states Jurisdiction Wide, off of Owl Creek Road, Just off of Webber Hill Road, at Creek and River Crossings, off State Route 135, Just off of Bear Creek Road Just off of Parker Road, Just off of Slippery Elm Shoot Road, off of Mahalasville Road, Just off of Goldpoint Road

Activity Progress Narrative:

	This Report Period	Cumulative Actual Total / Expected
	Total	Total
# of Public Facilities	1	1/1
# of Linear feet of Public Improvement	444	888/444



Activity Locations					
Address	City	County	State	Zip	Status / Accept
			Indiana	-	Not Validated / N
Other Funding Sources Bud No Other Match Funding Source					
Other Funding Sources					Amount
No Other Funding Sources Found					
Total Other Funding Sources					



DR1A-09-100B Water Facilities

Activitiy Category:

Construction/reconstruction of water/sewer lines or systems

Project Number:

DR1A-09-100

Projected Start Date:

02/15/2010

Benefit Type: Area ()

National Objective: Urgent Need

Activity Status: Completed Project Title: Brown County Projected End Date: 12/31/2010

Completed Activity Actual End Date:

Responsible Organization:

Brown County

Overall Total Projected Budget from All Sources	Oct 1 thru Dec 31, 2012 N/A	To Date \$4,932.33
Total Budget	\$4,932.33	\$4,932.33 \$4,932.33
Total Obligated	\$0.00	\$4,932.33
Total Funds Drawdown	\$0.00	\$4,932.33
Program Funds Drawdown	\$0.00 \$0.00	\$4,932.33 \$0.00
Program Income Drawdown	\$0.00 \$0.00	\$0.00 \$0.00
Program Income Received	\$0.00 \$0.00	\$0.00 \$4.022.22
Total Funds Expended	• • • •	\$4,932.33
Brown County	\$0.00	\$4,932.33
Match Contributed	\$0.00	\$0.00

Activity Description:

Water Utility reconstruction due to the May/June 2008 storms.

Location Description:

PW states Ninevah Road 9746: 1, 2, 3

Activity Progress Narrative:

	This Report Period	Cumulative Actual Total / Expected
	Total	Total
# of Public Facilities	1	1/1



Activity Locations					
Address	City	County	State	Zip	Status / Accept
			Indiana	-	Not Validated / N
Other Funding Sources Buc No Other Match Funding Source	•				
Other Funding Sources					Amount
No Other Funding Sources Found					
Total Other Funding Sources					



Activitiy Category:	Activity Status:	
Rehabilitation/reconstruction of public facilities	Completed	
Project Number:	Project Title:	
DR1A-09-100	Brown County	
Projected Start Date:	Projected End Date:	
02/15/2010	12/31/2010	
Benefit Type: Area ()	Completed Activity Actual	End Date:
National Objective:	Responsible Organization:	
Urgent Need	Brown County	
Overall	Oct 1 thru Dec 31, 2012	To Date
Total Projected Budget from All Sources	N/A	\$300.00
Total Budget	\$300.00	\$300.00
Total Obligated	\$0.00	\$300.00
Total Funds Drawdown	\$0.00	\$300.00
Program Funds Drawdown	\$0.00	\$300.00
Program Income Drawdown	\$0.00	\$0.00
Program Income Received	\$0.00	\$0.00
Total Funds Expended	\$0.00	\$300.00
Brown County	\$0.00	\$300.00
Match Contributed	\$0.00	\$0.00

Activity Description:

Flood drainage repair due to the May/June 2008 Storms.

Location Description:


off sweetwater Dr. @ sweetwater Dam 9746: 1, 2, 3,

Activity Progress Narrative:

	This Report Period	Cumulative Actual Total / Expected
	Total	Total
# of Public Facilities	1	1/1



Activity Locations					
Address	City	County	State	Zip	Status / Accept
			Indiana	-	Not Validated / N
Other Funding Sources Budg					
Other Funding Sources					Amount
No Other Funding Sources Found					
Total Other Funding Sources					





Activitiy Category:	Activity Status:		
Debris removal	Completed		
Project Number:	Project Title:		
DR1A-09-104	Clay County		
Projected Start Date:	Projected End Date:		
02/26/2010	12/31/2010		
Benefit Type: Area()	Completed Activity Actual	End Date:	
National Objective:	Responsible Organization:		
Urgent Need	Clay County		
Overall	Oct 1 thru Dec 31, 2012	To Date	
Overall Total Projected Budget from All Sources	Oct 1 thru Dec 31, 2012 N/A	To Date \$3,464.72	
Total Projected Budget from All Sources	N/A	\$3,464.72	
Total Projected Budget from All Sources Total Budget	N/A \$3,464.72	\$3,464.72 \$3,464.72	
Total Projected Budget from All Sources Total Budget Total Obligated	N/A \$3,464.72 \$0.00	\$3,464.72 \$3,464.72 \$3,464.72	
Total Projected Budget from All Sources Total Budget Total Obligated Total Funds Drawdown	N/A \$3,464.72 \$0.00 \$0.00	\$3,464.72 \$3,464.72 \$3,464.72 \$3,464.72	
Total Projected Budget from All Sources Total Budget Total Obligated Total Funds Drawdown Program Funds Drawdown	N/A \$3,464.72 \$0.00 \$0.00 \$0.00	\$3,464.72 \$3,464.72 \$3,464.72 \$3,464.72 \$3,464.72	
Total Projected Budget from All Sources Total Budget Total Obligated Total Funds Drawdown Program Funds Drawdown Program Income Drawdown	N/A \$3,464.72 \$0.00 \$0.00 \$0.00 \$0.00	\$3,464.72 \$3,464.72 \$3,464.72 \$3,464.72 \$3,464.72 \$3,464.72 \$0.00	
Total Projected Budget from All Sources Total Budget Total Obligated Total Funds Drawdown Program Funds Drawdown Program Income Drawdown Program Income Received	N/A \$3,464.72 \$0.00 \$0.00 \$0.00 \$0.00 \$0.00	\$3,464.72 \$3,464.72 \$3,464.72 \$3,464.72 \$3,464.72 \$0.00 \$0.00	

Activity Description:

Debris removal caused by the May/June 2008 storms

Location Description:

Behind Clay Jr/Sr High School at 601 Lakeford Street 405-1,2,3,4: 406-1,2,3,4

Activity Progress Narrative:

-	This Report Period	Cumulative Actual Total / Expected
	Total	Total
# of Properties	1	1/1



Activity Locations					
Address	City	County	State	Zip	Status / Accept
			Indiana	-	Not Validated / N
Other Funding Sources Buc No Other Match Funding Source	•				
Other Funding Sources					Amount
No Other Funding Sources Found					
Total Other Funding Sources					



DR1A-09-107B Flood/Drainage Facilities

Activitiy Category:

Rehabilitation/reconstruction of a public improvement

Project Number:

DR1A-09-107

Projected Start Date:

03/23/2010

Benefit Type: Area ()

National Objective: Urgent Need

Activity Status:
Completed
Project Title:
Shelby County
Projected End Date:
12/31/2010
Completed Activity Actual End Date:

Responsible Organization:

Shelby County

Overall	Oct 1 thru Dec 31, 2012	To Date
Total Projected Budget from All Sources	N/A	\$4,236.20
Total Budget	\$4,236.20	\$4,236.20
Total Obligated	\$0.00	\$4,236.20
Total Funds Drawdown	\$0.00	\$4,236.20
Program Funds Drawdown	\$0.00	\$4,236.20
Program Income Drawdown	\$0.00	\$0.00
Program Income Received	\$0.00	\$0.00
Total Funds Expended	\$0.00	\$4,236.20
Shelby County	\$0.00	\$4,236.20
Match Contributed	\$0.00	\$0.00

Activity Description:

Reconstruction of Storm drainage due to May/June 2008 storms. Activity is complete and project was monitored for compliance.

Location Description:

3406 W 600 S. Shelbyville, IN 46176

Activity Progress Narrative:

	This Report Period	Cumulative Actual Total / Expected
	Total	Total
# of Linear feet of Public Improvement	6	6/6



Activity Locations					
Address	City	County	State	Zip	Status / Accept
			Indiana	-	Not Validated / N
Other Funding Sources Budg No Other Match Funding Source					
Other Funding Sources					Amount
No Other Funding Sources Found					
Total Other Funding Sources					





Grantee Activity Number: DR1A-09-108B Activity Title: dam

Activitiy Category:	Activity Status:		
Dike/dam/stream-river bank repairs	Completed		
Project Number:	Project Title:		
DR1A-09-108	Johnson County		
Projected Start Date:	Projected End Date:		
07/12/2010	01/31/2012		
Benefit Type: Area ()	Completed Activity Actual I	End Date:	
National Objective:	Responsible Organization:		
Urgent Need	Johnson County		
Overall	Oct 1 thru Dec 31, 2012	To Date	
Overall Total Projected Budget from All Sources	Oct 1 thru Dec 31, 2012 N/A	To Date \$27,531.70	
Total Projected Budget from All Sources	N/A	\$27,531.70	
Total Projected Budget from All Sources Total Budget	N/A \$27,531.70	\$27,531.70 \$27,531.70	
Total Projected Budget from All Sources Total Budget Total Obligated	N/A \$27,531.70 \$0.00	\$27,531.70 \$27,531.70 \$27,531.70	
Total Projected Budget from All Sources Total Budget Total Obligated Total Funds Drawdown	N/A \$27,531.70 \$0.00 \$0.00	\$27,531.70 \$27,531.70 \$27,531.70 \$27,531.70	
Total Projected Budget from All Sources Total Budget Total Obligated Total Funds Drawdown Program Funds Drawdown	N/A \$27,531.70 \$0.00 \$0.00 \$0.00	\$27,531.70 \$27,531.70 \$27,531.70 \$27,531.70 \$27,531.70	
Total Projected Budget from All Sources Total Budget Total Obligated Total Funds Drawdown Program Funds Drawdown Program Income Drawdown	N/A \$27,531.70 \$0.00 \$0.00 \$0.00 \$0.00	\$27,531.70 \$27,531.70 \$27,531.70 \$27,531.70 \$27,531.70 \$27,531.70	
Total Projected Budget from All Sources Total Budget Total Obligated Total Funds Drawdown Program Funds Drawdown Program Income Drawdown Program Income Received	N/A \$27,531.70 \$0.00 \$0.00 \$0.00 \$0.00 \$0.00	\$27,531.70 \$27,531.70 \$27,531.70 \$27,531.70 \$27,531.70 \$0.00 \$0.00	

Activity Description:

Johnson County applied on behalf of the Peoga Lakes Association for grant funds to help the area recover from the damage which was the result of the May 2008 floods (FEMA 1766). The embankment was eroded to the roads edge which created a large crack in the road and disrupted the road base. The dam was overtopped and the downstream slope and retaining wall were washed out. A secondary spillway was constructed and the slope of the dam restored.

Location Description:

Peoga Lakes Johnson County, Indiana

Activity Progress Narrative:

	This Report Period	Cumulative Actual Total / Expected
	Total	Total
# of Linear feet of Public Improvement	245	245/245



Activity Locations					
Address	City	County	State	Zip	Status / Accept
			Indiana	-	Not Validated / N
Other Funding Sources Bud No Other Match Funding Source					
Other Funding Sources					Amount
No Other Funding Sources Found					
Total Other Funding Sources					



Activitiy Category:	Activity Status:		
Dike/dam/stream-river bank repairs	Completed		
Project Number:	Project Title:		
DR1A-09-109	Johnson County		
Projected Start Date:	Projected End Date:		
07/09/2010	01/31/2012		
Benefit Type: Area()	Completed Activity Actual End Date:		
National Objective:	Responsible Organization:		
Urgent Need	Johnson County		
Overall	Oct 1 thru Dec 31, 2012	To Date	
Total Projected Budget from All Sources	N/A	\$505,580.20	
Total Budget	\$505,580.20	\$505,580.20	
Total Obligated	\$0.00	\$505,580.20	
Total Funds Drawdown	\$0.00	\$505,580.20	
Program Funds Drawdown	\$0.00	\$505,580.20	
Program Income Drawdown	\$0.00	\$0.00	
Program Income Received	\$0.00	\$0.00	
Total Funds Expended	\$0.00	\$505,580.20	
Johnson County	\$0.00	\$505,580.20	
Match Contributed	\$0.00	\$0.00	

Activity Description:

As a result of the flooding of 2008 (FEMA 1766), the dam between Earlham and Lamb Lake broke and washed into Lamb Lake. The area where the dam broke was the main access road to on of the main sides of the lake. Approximately 80 families were unable to leave or return to their homes. The dam was reconstructed.

Location Description:

Lamb Lakes in Johnson County, Indiana

Activity Progress Narrative:

	This Report Period	Cumulative Actual Total / Expected
	Total	Total
# of Linear feet of Public Improvement	276	276/276



No Beneficiaries Performance Measures found.

Activity Locations					
Address	City	County	State	Zip	Status / Accept
			Indiana	-	Not Validated / N
Other Funding Sources Bud No Other Match Funding Sour	•				
Other Funding Sources					Amount
No Other Funding Sources Found					
Total Other Funding Sources					

Community Development Systems Disaster Recovery Grant Reporting System (DRGR)



DR1A-09-110B

Activity Status:

Completed

Martinsville

01/31/2012

City of Martinsville

Project Title:

Projected End Date:

Responsible Organization:

Completed Activity Actual End Date:

sewers

Activitiy Category:

Construction/reconstruction of water/sewer lines or systems

Project Number:

DR1A-09-110

Projected Start Date:

07/12/2010

Benefit Type: Area ()

National Objective: Urgent Need

U

Overall Total Projected Budget from All Sources	Oct 1 thru Dec 31, 2012 N/A	To Date \$85,595.30
Total Budget	\$85,595.30	\$85,595.30
Total Obligated	\$0.00	\$85,595.30
Total Funds Drawdown	\$0.00	\$85,595.30
Program Funds Drawdown	\$0.00	\$85,595.30
Program Income Drawdown	\$0.00	\$0.00
Program Income Received	\$0.00	\$0.00
Total Funds Expended	\$0.00	\$85,595.30
City of Martinsville	\$0.00	\$85,595.30
Match Contributed	\$0.00	\$0.00

Activity Description:

The City of Martinsville was directed impacted by the May flooding events of 2008 (FEMA 1766). In one section of town the sanitary sewer system for approximately 60 households collapsed and some residents had no sanitary sewer service. Grant funds will be used to replace 102&rsquo of sewer pipe and reconnections at existing manholds.

Location Description:

Tulip Street between Orange St. and Plantation Drive in Martinsville, IN

Activity Progress Narrative:

	This Report Period	Cumulative Actual Total / Expected
	Total	Total
# of Linear feet of Public Improvement	102	102/102



No Beneficiaries Performance Measures found.

Activity Locations					
Address	City	County	State	Zip	Status / Accept
			Indiana	-	Not Validated / N
Other Funding Sources Bud No Other Match Funding Source	•				
Other Funding Sources					Amount
No Other Funding Sources Found					
Total Other Funding Sources					

Community Development Systems Disaster Recovery Grant Reporting System (DRGR)



DR1A-09-111B bridges/streets

Activitiy Category:	Activity Status:	
Construction/reconstruction of streets	Completed	
Project Number:	Project Title:	
DR1A-09-111	Morgan County	
Projected Start Date:	Projected End Date:	
07/12/2010	01/31/2012	
Benefit Type: Area ()	Completed Activity Actual I	End Date:
National Objective:	Responsible Organization:	
Urgent Need	Morgan County	
Overall	Oct 1 thru Dec 31, 2012	To Date
		COO 4 700 40
Total Projected Budget from All Sources	N/A	\$291,736.16
Total Projected Budget from All Sources Total Budget	N/A \$291,736.16	\$291,736.16 \$291,736.16
Total Budget	\$291,736.16	\$291,736.16
Total Budget Total Obligated	\$291,736.16 \$0.00	\$291,736.16 \$291,736.16
Total Budget Total Obligated Total Funds Drawdown	\$291,736.16 \$0.00 \$0.00	\$291,736.16 \$291,736.16 \$291,736.16
Total Budget Total Obligated Total Funds Drawdown Program Funds Drawdown	\$291,736.16 \$0.00 \$0.00 \$0.00	\$291,736.16 \$291,736.16 \$291,736.16 \$291,736.16
Total Budget Total Obligated Total Funds Drawdown Program Funds Drawdown Program Income Drawdown	\$291,736.16 \$0.00 \$0.00 \$0.00 \$0.00 \$0.00	\$291,736.16 \$291,736.16 \$291,736.16 \$291,736.16 \$0.00
Total Budget Total Obligated Total Funds Drawdown Program Funds Drawdown Program Income Drawdown Program Income Received	\$291,736.16 \$0.00 \$0.00 \$0.00 \$0.00 \$0.00 \$0.00	\$291,736.16 \$291,736.16 \$291,736.16 \$291,736.16 \$0.00 \$0.00

Activity Description:

Heavy rains and severe flooding during FEMA 1766 caused severe damage to Godsey Road and bridge. The rain overtopped the bridge and road and washed out the left and right descending banks compacted fill material and the road base material. The 50&rsquo span bridge and road was replaced.

Location Description:

Godsey Road & bridge Morgan County, Indiana

Activity Progress Narrative:

	This Report Period	Cumulative Actual Total / Expected
	Total	Total
# of Linear feet of Public Improvement	60	60/60



No Beneficiaries Performance Measures found.

Activity Locations					
Address	City	County	State	Zip	Status / Accept
			Indiana	-	Not Validated / N
Other Funding Sources Buc No Other Match Funding Source	•				
Other Funding Sources					Amount
No Other Funding Sources Found					
Total Other Funding Sources					

Community Development Systems Disaster Recovery Grant Reporting System (DRGR)



Activitiy Category:	Activity Status:	
Dike/dam/stream-river bank repairs	Completed	
Project Number:	Project Title:	
DR1A-09-116	Prince's Lakes	
Projected Start Date:	Projected End Date:	
07/12/2010	01/31/2012	
Benefit Type: Area()	Completed Activity Actual	End Date:
National Objective:	Responsible Organization:	
Low/Mod	Prince's Lake, Town of	
Overall	Oct 1 thru Dec 31, 2012	To Date
Total Projected Budget from All Sources	N/A	\$87,603.00
Total Budget	\$87,603.00	\$87,603.00
Total Obligated	\$0.00	\$87,603.00
Total Funds Drawdown	\$0.00	\$87,603.00
Program Funds Drawdown	\$0.00	\$87,603.00
Program Income Drawdown	\$0.00	\$0.00
Program Income Received	\$0.00	\$0.00
Total Funds Expended	\$0.00	\$87,603.00
Prince's Lake, Town of	\$0.00	\$87,603.00
Match Contributed	\$0.00	\$0.00

Activity Description:

Johnson County was hit hard by the May 2008 flooding (FEMA 1766) and Prince&rsquos Lakes East Lake dam was overtopped with a wall of water that caused a significant amount of erosion and soil loss on approximately 6,300 square feet of the embankment. Residents had to wade through waist and shoulder high water to reach pontoon boats to leave the south end of the lake. The dam had to be rehabilitated to prevent a total failure of the dam which would wash out the sewer lift station causing the town&rsquos waste water system to fail and flood numerous homes.

Location Description:

Prince's Lakes East Lake Dam Johnson County Indiana

Activity Progress Narrative:

	This Report Period	Cumulative Actual Total / Expected
	Total	Total
# of Linear feet of Public Improvement	650	650/650



No Beneficiaries Performance Measures found.

Activity Locations					
Address	City	County	State	Zip	Status / Accept
			Indiana	-	Not Validated / N
Other Funding Sources Budg No Other Match Funding Source					
Other Funding Sources					Amount
No Other Funding Sources Found					
Total Other Funding Sources					

Community Development Systems Disaster Recovery Grant Reporting System (DRGR)



DR1A-09-117B dam restoration

Activitiy Category:	Activity Status:	
Dike/dam/stream-river bank repairs	Completed	
Project Number:	Project Title:	
DR1A-09-117	Prince's Lakes	
Projected Start Date:	Projected End Date:	
07/12/2010	01/31/2012	
Benefit Type: Area ()	Completed Activity Actual I	End Date:
National Objective:	Responsible Organization:	
Urgent Need	Prince's Lake, Town of	
Overall	Oct 1 thru Dec 31, 2012	To Date
Overall Total Projected Budget from All Sources	Oct 1 thru Dec 31, 2012 N/A	To Date \$166,827.00
Total Projected Budget from All Sources	N/A	\$166,827.00
Total Projected Budget from All Sources Total Budget	N/A \$166,827.00	\$166,827.00 \$166,827.00
Total Projected Budget from All Sources Total Budget Total Obligated	N/A \$166,827.00 \$0.00	\$166,827.00 \$166,827.00 \$166,827.00
Total Projected Budget from All Sources Total Budget Total Obligated Total Funds Drawdown	N/A \$166,827.00 \$0.00 \$0.00	\$166,827.00 \$166,827.00 \$166,827.00 \$166,827.00
Total Projected Budget from All Sources Total Budget Total Obligated Total Funds Drawdown Program Funds Drawdown	N/A \$166,827.00 \$0.00 \$0.00 \$0.00	\$166,827.00 \$166,827.00 \$166,827.00 \$166,827.00 \$166,827.00
Total Projected Budget from All Sources Total Budget Total Obligated Total Funds Drawdown Program Funds Drawdown Program Income Drawdown	N/A \$166,827.00 \$0.00 \$0.00 \$0.00 \$0.00	\$166,827.00 \$166,827.00 \$166,827.00 \$166,827.00 \$166,827.00 \$166,827.00 \$0.00
Total Projected Budget from All Sources Total Budget Total Obligated Total Funds Drawdown Program Funds Drawdown Program Income Drawdown Program Income Received	N/A \$166,827.00 \$0.00 \$0.00 \$0.00 \$0.00 \$0.00 \$0.00	\$166,827.00 \$166,827.00 \$166,827.00 \$166,827.00 \$166,827.00 \$0.00 \$0.00

Activity Description:

North Lake dam approximately 400&rsquo long was overtopped in the 2008 flooding (FEMA 1766). Approximately 10,890 SF of the embankment was damaged as well as significant damage to the spillway. The embankment and spillway had to be reconstructed, trees removed, erosion control measures put in place and the existing road had to be replaced.

Location Description:


North Lake Dam in Prince's Lakes in Johnson County, Indiana

Activity Progress Narrative:

	This Report Period	Cumulative Actual Total / Expected
	Total	Total
# of Linear feet of Public Improvement	400	400/400



Activity Locations					
Address	City	County	State	Zip	Status / Accept
			Indiana	-	Not Validated / N
Other Funding Sources Budg No Other Match Funding Source					
Other Funding Sources					Amount
No Other Funding Sources Found					
Total Other Funding Sources					





Activitiy Category:	Activity Status:	
Dike/dam/stream-river bank repairs	Completed	
Project Number:	Project Title:	
DR1A-09-119	Terre Haute	
Projected Start Date:	Projected End Date:	
07/12/2010	01/31/2012	
Benefit Type: Area ()	Completed Activity Actual	End Date:
National Objective:	Responsible Organization:	
Urgent Need	City of Terre Haute	
Overall	Oct 1 thru Dec 31, 2012	To Date
Total Projected Budget from All Sources	N/A	\$48,210.00
Total Budget	\$48,210.00	\$48,210.00
Total Obligated	\$0.00	\$48,210.00
Total Funds Drawdown	\$0.00	\$48,210.00
Program Funds Drawdown	\$0.00	\$48,210.00
Program Income Drawdown	\$0.00	\$0.00
Program Income Received	\$0.00	\$0.00
Total Funds Expended	\$0.00	\$48,210.00
Total Funds Expended City of Terre Haute		\$48,210.00 \$48,210.00

Activity Description:

During the June 2008 flood (FEMA 1766) the City of Terre Haute experienced historic flooding throughout the city causing damage to homes, businesses and city infrastructure. The Lost Creek tributary that runs through the City experiences a tremendous amount of damage with debris and collapsing the bank which directly threatened private property. Damage consisted of about 220&rsquo of bank erosion failure along the west bank of the creek. Restoration of the bank involved the installation of gabion baskets at the toe of the slope and rip-rap armament on the re-shaped slope.

Location Description:

west bank of Lost Creek just north of the intersection of 30th and Florida Streets in Terre Haute, Indiana

Activity Progress Narrative:

	This Report Period	Cumulative Actual Total / Expected
	Total	Total
# of Linear feet of Public Improvement	0	200/200



Activity Locations					
Address	City	County	State	Zip	Status / Accept
			Indiana	-	Not Validated / N
Other Funding Sources Bud No Other Match Funding Source					
Other Funding Sources					Amount
No Other Funding Sources Found					
Total Other Funding Sources					



DR1B-09-004A Administration

Activitiy Category:	Activity Status:	
Administration	Completed	
Project Number:	Project Title:	
DR1B-09-004	Town of Morgantown	
Projected Start Date:	Projected End Date:	
03/09/2010	09/30/2012	
Benefit Type: ()	Completed Activity Actual	End Date:
National Objective:	Responsible Organization:	
N/A	Town of Morgantown	
Overall	Oct 1 thru Dec 31, 2012	To Date
Total Projected Budget from All Sources	N/A	\$24,985.
Total Budget	\$24,985.00	\$24,985.
Total Obligated	\$0.00	\$24,985.
Total Funds Drawdown	\$0.00	\$24,985.
		* • • • • • •
Program Funds Drawdown	\$0.00	\$24,985.
Program Funds Drawdown Program Income Drawdown	\$0.00 \$0.00	\$24,985. \$0.00

Activity Description:

Total Funds Expended

Match Contributed

Town of Morgantown

Stabazlization of bank erosion along creek.

Location Description:

PO Box 416 Morgantown, IN 46160

Activity Progress Narrative:

Activity delivery of a CDBG funded project is ongoing.

Accomplishments Performance Measures

No Accomplishments Performance Measures found.

Beneficiaries Performance Measures

No Beneficiaries Performance Measures found.

To Date \$24,985.00 \$24,985.00 \$24,985.00 \$24,985.00 \$24,985.00 \$0.00 \$0.00

\$24,985.00

\$24,985.00

\$0.00



\$0.00

\$0.00

\$0.00

Activity Locations					
Address	City	County	State	Zip	Status / Accept
			Indiana	-	Not Validated / N
Other Funding Sources Budgete No Other Match Funding Sources F					
Other Funding Sources					Amount
No Other Funding Sources Found					
Total Other Funding Sources					



DR1B-09-004B Shoring of ditch/Storm Drainage

Activitiy Category:

Rehabilitation/reconstruction of a public improvement

Project Number:

DR1B-09-004

Projected Start Date:

03/09/2010

Benefit Type: Area ()

National Objective: **Urgent Need**

Activity Status:
Completed
Project Title:
Town of Morgantown
Projected End Date:
09/30/2012
Completed Activity Actual End Date:

Responsible Organization:

Town of Morgantown

Overall Total Projected Budget from All Sources	Oct 1 thru Dec 31, 2012 N/A	To Date \$755,918.88
Total Budget	\$774,515.00	\$755,918.88
Total Obligated	\$0.00	\$774,515.00
Total Funds Drawdown	\$0.00	\$755,918.88
Program Funds Drawdown	\$0.00	\$755,918.88
Program Income Drawdown	\$0.00	\$0.00
Program Income Received	\$0.00	\$0.00
Total Funds Expended	\$0.00	\$755,918.88
Town of Morgantown	\$0.00	\$755,918.88
Match Contributed	\$0.00	\$0.00

Activity Description:

Shoring of ditch along creek which was severely damage due to the FEMA 1766 severe weather event.

Location Description:

5106: 7001-7012, 7015-7036, 7038-7044, 7048-7052

Activity Progress Narrative:

The project is complete. The grant monitoring was held November 27, 2012. Closeout documents were submitted with this final report.

Accomplishments Performance Measures

No Accomplishments Performance Measures found.

Beneficiaries Performance Measures



Activity Locations					
Address	City	County	State	Zip	Status / Accept
			Indiana	-	Not Validated / N
Other Funding Sources Budgete No Other Match Funding Sources F					
Other Funding Sources					Amount
No Other Funding Sources Found					
Total Other Funding Sources					



Activitiy Category:	Activity Status:		
Administration	Completed		
Project Number:	Project Title:		
DR1B-09-005	Crawfordsville		
Projected Start Date:	Projected End Date:		
07/08/2010	01/31/2013		
Benefit Type: ()	Completed Activity Actual End Date:		
National Objective:	Responsible Organization:		
N/A	Crawfordsville		
Overall	Oct 1 thru Dec 31, 2012	To Date	
Total Projected Budget from All Sources	N/A	\$26,500.00	
Total Budget	\$26,500.00	\$26,500.00	
-	φ20,000.00	+	
Total Obligated	\$0.00	\$26,500.00	
Total Obligated Total Funds Drawdown	. ,		
	\$0.00	\$26,500.00	
Total Funds Drawdown	\$0.00 \$0.00	\$26,500.00 \$26,500.00	
Total Funds Drawdown Program Funds Drawdown	\$0.00 \$0.00 \$0.00	\$26,500.00 \$26,500.00 \$26,500.00	
Total Funds Drawdown Program Funds Drawdown Program Income Drawdown	\$0.00 \$0.00 \$0.00 \$0.00	\$26,500.00 \$26,500.00 \$26,500.00 \$0.00	
Total Funds Drawdown Program Funds Drawdown Program Income Drawdown Program Income Received	\$0.00 \$0.00 \$0.00 \$0.00 \$0.00	\$26,500.00 \$26,500.00 \$26,500.00 \$0.00 \$0.00	

Activity Description:

local administration of road and bridge improvement project

Location Description:

Cornerstone Grants Management 1584 Doe Lane Greenwood, In 46142

Activity Progress Narrative:

Activity complete, monitored for compliance, and closed.

Accomplishments Performance Measures

No Accomplishments Performance Measures found.

Beneficiaries Performance Measures



Other Funding Sources Budgeted - Detail

No Other Match Funding Sources Found

Other Funding Sources

No Other Funding Sources Found Total Other Funding Sources



DR1B-09-005B roads/bridges

Activitiy Category:	Activity Status:	
Construction/reconstruction of streets	Completed	
Project Number:	Project Title:	
DR1B-09-005	Crawfordsville	
Projected Start Date:	Projected End Date:	
07/08/2010	01/31/2013	
Benefit Type: Area()	Completed Activity Actual End Date:	
National Objective:	Responsible Organization:	
Low/Mod	Crawfordsville	
Overall	Oct 1 thru Dec 31, 2012	To Date
Overall Total Projected Budget from All Sources	Oct 1 thru Dec 31, 2012 N/A	To Date \$957,314.00
	· ·	
Total Projected Budget from All Sources	N/A	\$957,314.00
Total Projected Budget from All Sources Total Budget	N/A (\$516,186.00)	\$957,314.00 \$957,314.00
Total Projected Budget from All Sources Total Budget Total Obligated	N/A (\$516,186.00) \$0.00	\$957,314.00 \$957,314.00 \$957,314.00
Total Projected Budget from All Sources Total Budget Total Obligated Total Funds Drawdown	N/A (\$516,186.00) \$0.00 \$0.00	\$957,314.00 \$957,314.00 \$957,314.00 \$957,314.00
Total Projected Budget from All Sources Total Budget Total Obligated Total Funds Drawdown Program Funds Drawdown	N/A (\$516,186.00) \$0.00 \$0.00 \$0.00	\$957,314.00 \$957,314.00 \$957,314.00 \$957,314.00 \$957,314.00
Total Projected Budget from All Sources Total Budget Total Obligated Total Funds Drawdown Program Funds Drawdown Program Income Drawdown	N/A (\$516,186.00) \$0.00 \$0.00 \$0.00 \$0.00	\$957,314.00 \$957,314.00 \$957,314.00 \$957,314.00 \$957,314.00 \$957,314.00 \$0.00
Total Projected Budget from All Sources Total Budget Total Obligated Total Funds Drawdown Program Funds Drawdown Program Income Drawdown Program Income Received	N/A (\$516,186.00) \$0.00 \$0.00 \$0.00 \$0.00 \$0.00	\$957,314.00 \$957,314.00 \$957,314.00 \$957,314.00 \$957,314.00 \$957,314.00 \$0.00 \$0.00

Activity Description:

The city of Crawfordsville sustained damage from the June 2008 flooding event (FEMA 1766). A broken storm sewer pipe is responsible for the closure of Whitlock Avenue. A sink hole and eroding walls around the culvert have made the roadway unsafe. The culvert will be replaced with a new 156 foot culvert; headwall, wingwalls and retaining walls will be constructed. The section of the road affected will be replaced as well as a section of sidewalk. All storm and sanitary sewers will need to be replaced after construction.

Location Description:

Whitlock Avenue in Crawfordsville Indiana

Activity Progress Narrative:

Activity complete, monitored for compliance, and closed.

	This Report Period	Cumulative Actual Total / Expected
	Total	Total
# of Linear feet of Public Improvement	700	700/700



No Beneficiaries Performance Measures found.

Activity Locations

No Activity Locations found.

Other Funding Sources Budgeted - Detail

No Other Match Funding Sources Found

Other Funding Sources No Other Funding Sources Found Total Other Funding Sources



DR1B-09-006B Public facility

Activitiy Category:	Activity Status:	
Rehabilitation/reconstruction of public facilities	Completed	
Project Number:	Project Title:	
DR1B-09-006	Bloomington	
Projected Start Date:	Projected End Date:	
07/08/2010	01/31/2013	
Benefit Type:	Completed Activity Actual I	End Date:
Area ()		
National Objective:	Responsible Organization:	
Low/Mod	Bloomington, City of	
Overall	Oct 1 thru Dec 31, 2012	To Date
Total Projected Budget from All Sources	N/A	\$197,705.00
Total Projected Budget nom An Sources		
Total Budget	\$0.00	\$197,705.00
	\$0.00 \$0.00	\$197,705.00 \$197,705.00
Total Budget		
Total Budget Total Obligated	\$0.00	\$197,705.00
Total Budget Total Obligated Total Funds Drawdown	\$0.00 \$0.00	\$197,705.00 \$197,705.00
Total Budget Total Obligated Total Funds Drawdown Program Funds Drawdown	\$0.00 \$0.00 \$0.00	\$197,705.00 \$197,705.00 \$197,705.00
Total Budget Total Obligated Total Funds Drawdown Program Funds Drawdown Program Income Drawdown	\$0.00 \$0.00 \$0.00 \$0.00	\$197,705.00 \$197,705.00 \$197,705.00 \$0.00
Total Budget Total Obligated Total Funds Drawdown Program Funds Drawdown Program Income Drawdown Program Income Received	\$0.00 \$0.00 \$0.00 \$0.00 \$0.00	\$197,705.00 \$197,705.00 \$197,705.00 \$0.00 \$0.00

Activity Description:

The City of Bloomington was adversely impacted by the June 2008 floods (FEMA 1766) and the Bloomington Salvation Army was flooded. Too much rain overwhelmed the existing drainage system and allowed water to pour into the basement. The project will include the removal and replacement of interior basement wall, mold remediation, roof and stairway replacement; all of which were damaged by the heavy rains and storms.

Location Description:

111 N. Rogers Street Bloomington, Indiana 47404

Activity Progress Narrative:

	This Report Period	Cumulative Actual Total / Expected
	Total	Total
# of Public Facilities	0	1/1



No Beneficiaries Performance Measures found.

Activity Locations

No Activity Locations found.

Other Funding Sources Budgeted - Detail

No Other Match Funding Sources Found

Other Funding Sources No Other Funding Sources Found Total Other Funding Sources





DR1B-09-007A local administration

Activitiy Category:	Activity Status:		
Administration	Under Way		
Project Number:	Project Title:		
DR1B-09-007	Montgomery County		
Projected Start Date:	Projected End Date:		
08/25/2010	03/31/2012		
Benefit Type:	Completed Activity Actual End Date:		
National Objective:	Responsible Organization:		
N/A	Montgomery County		
Overall	Oct 1 thru Dec 31, 2012	To Date	
Total Projected Budget from All Sources	N/A	\$19,550.00	
Total Budget	\$19,550.00	\$19,550.00	
Total Obligated	\$0.00	\$19,550.00	
Total Funds Drawdown	\$3,000.00	\$18,000.00	
Program Funds Drawdown	\$3,000.00	\$18,000.00	
Program Income Drawdown	\$0.00	\$0.00	
Program Income Received	\$0.00	\$0.00	
Total Funds Expended	\$3,000.00	\$18,000.00	
Montgomery County	\$3,000.00	\$18,000.00	
Match Contributed	\$0.00	\$0.00	

Activity Description:

local administration of an embankment restoration and stabilization project

Location Description:

1944 North Old State Road 55 Crawfordsville, IN 47933

Activity Progress Narrative:

Accomplishments Performance Measures

No Accomplishments Performance Measures found.

Beneficiaries Performance Measures



Other Funding Sources Budgeted - Detail

No Other Match Funding Sources Found

Other Funding Sources

No Other Funding Sources Found Total Other Funding Sources



DR1B-09-007B road embankment stabilization

Activitiy Category:	Activity Status:	
Construction/reconstruction of streets	Under Way	
Project Number:	Project Title:	
DR1B-09-007	A Montgomery County	
Projected Start Date:	Projected End Date:	
08/25/2010	03/31/2012	
Benefit Type: Area ()	Completed Activity Actual End Date:	
National Objective:	Responsible Organization:	
Urgent Need	Montgomery County	
Overall	Oct 1 thru Dec 31, 2012	To Date
Total Projected Budget from All Sources	N/A	\$520,950.00
Total Budget	\$520,950.00	\$520,950.00
Total Obligated	\$0.00	\$520,950.00
Total Funds Drawdown	\$69,918.23	\$505,025.31
Program Funds Drawdown	\$69,918.23	\$505,025.31
Program Income Drawdown	\$0.00	\$0.00
Program Income Received	\$0.00	\$0.00
Total Funds Expended	\$61,418.23	\$505,025.31
Montgomery County	\$61,418.23	\$505,025.31
Match Contributed	\$0.00	\$0.00

Activity Description:

The heavy sheet rain and driving winds during May and June 2008 have caused severe slope erosion along Offield Creek adjacent to Montgomery County Road 300S and threatens to destabilize the road. Any further degradation of the slope will damage portions of CR 300S. The project will correct the slope failure using a three pronged approach. Drainage control, erosion control at the toe of the slope (near creek level) and the construction of a retaining wall along CR 300S will prevent further slope erosion and avert road damage that is likely to occur if erosion continues.

Location Description:

Montgomery County Road 300S just east off of Indiana State Road 47 in Montgomery County, Indiana

Activity Progress Narrative:

The project is now complete. There were minor additional challenges with the contractor at the completion, however they have been resolved. The project is now in the close out stages.

Accomplishments Performance Measures

No Accomplishments Performance Measures found.



No Beneficiaries Performance Measures found.

Activity Locations

No Activity Locations found.

Other Funding Sources Budgeted - Detail

No Other Match Funding Sources Found

Other Funding Sources No Other Funding Sources Found Total Other Funding Sources



DR1B-09-018A storm drainage

Activity Status:

Greensburg, City of **Projected End Date:**

Greensburg, City of

Completed Activity Actual End Date:

Responsible Organization:

Under Way Project Title:

09/30/2013

Rehabilitation/reconstruction of a public improvement

Project Number:

DR1B-09-018

Projected Start Date:

02/16/2011

Benefit Type: Area ()

National Objective: Low/Mod

Overall	Oct 1 thru Dec 31, 2012	To Date
Total Projected Budget from All Sources	N/A	\$2,000,000.00
Total Budget	\$2,000,000.00	\$2,000,000.00
Total Obligated	\$0.00	\$2,000,000.00
Total Funds Drawdown	\$355,918.53	\$2,000,000.00
Program Funds Drawdown	\$355,918.53	\$2,000,000.00
Program Income Drawdown	\$0.00	\$0.00
Program Income Received	\$0.00	\$0.00
Total Funds Expended	\$355,918.53	\$2,000,000.00
Greensburg, City of	\$355,918.53	\$2,000,000.00
Match Contributed	\$0.00	\$0.00

Activity Description:

The City will use grant funds to make improvements to the storm drainage system. In June, 2008 the residential flooding which occurred was severe and many businesses were damaged as a result of the disaster. Greensburg will install two detention ponds to contain the excess water and will install a 60&rdquo culvert by jack and bore method with a casing pipe at the railroad crossing over Gas Creek. These improvements are necessary to reduce future flooding and encourage economic development in this disaster affected community.

Location Description:

Detention pond #1 between Montgomery Road and I-74 Detention pond #2 located NE of the intersection of Montgomery Raod and North Davidson Street culvert railroad crossing over Gas Creek all in Greensburg Indiana

Activity Progress Narrative:

Construction is complete and closeout paperwork has been submitted to OCRA. It is anticipated that the project will be monitored and closed in the 1st quarter of 2013.

Accomplishments Performance Measures

No Accomplishments Performance Measures found.



No Beneficiaries Performance Measures found.

Activity Locations

No Activity Locations found.

Other Funding Sources Budgeted - Detail

No Other Match Funding Sources Found

Other Funding Sources No Other Funding Sources Found Total Other Funding Sources



DR1B-09-020A Administration

Activitiy Category:	Activity Status:		
Administration	Under Way		
Project Number:	Project Title:		
DR1B-09-020	Martinsville		
Projected Start Date:	Projected End Date:		
08/17/2011	02/28/2014		
Benefit Type: ()	Completed Activity Actual	End Date:	
National Objective:	Responsible Organization:		
N/A	City of Martinsville		
Overall	Oct 1 thru Dec 31, 2012	To Date	
Total Projected Budget from All Sources	N/A	\$6,570.00	
Total Budget	\$6,570.00	\$6,570.00	
Total Obligated	\$0.00	\$6,570.00	
Total Funds Drawdown	\$0.00	\$6,570.00	
Program Funds Drawdown	\$0.00	\$6,570.00	
Program Income Drawdown	\$0.00	\$0.00	
Program Income Received	\$0.00	\$0.00	
Total Funds Expended	\$0.00	\$6,570.00	
City of Martinsville	\$0.00	\$6,570.00	
Match Contributed	\$0.00	\$0.00	

Activity Description:

Local administration of a storm sewer rehabilitation project

Location Description:

PO Box 1415 Martinsville, IN 46151

Activity Progress Narrative:

Grant Administration is ongoing.

Accomplishments Performance Measures

No Accomplishments Performance Measures found.

Beneficiaries Performance Measures



Other Funding Sources Budgeted - Detail

No Other Match Funding Sources Found

Other Funding Sources

No Other Funding Sources Found Total Other Funding Sources



DR1B-09-020B storm sewers

Activitiy Category:	Activity Status:	
Rehabilitation/reconstruction of a public improvement	Under Way	
Project Number:	Project Title:	
DR1B-09-020	Martinsville	
Projected Start Date:	Projected End Date:	
08/17/2011	02/28/2014	
Benefit Type: Area()	Completed Activity Actual End Date:	
National Objective:	Responsible Organization:	
Low/Mod	City of Martinsville	
Overall	Oct 1 thru Dec 31, 2012	To Date
Total Projected Budget from All Sources	N/A	\$119,407.00
Total Budget	\$123,950.00	\$119,407.00
Total Obligated	\$0.00	\$123,950.00
Total Funds Drawdown	\$114,407.00	\$119,407.00
Program Funds Drawdown	\$114,407.00	\$119,407.00
Program Income Drawdown	\$0.00	\$0.00
Program Income Received	\$0.00	\$0.00
Total Funds Expended	\$114,407.00	\$119,407.00
City of Martinsville	\$114,407.00	\$119,407.00
Match Contributed	\$0.00	\$0.00

Activity Description:

On June 7, 2008, nearly nine inches of rain fell in a 12-hour period. Much of the City of Martinsville experienced flooding and significant property damage and the storm sewer in two areas are in need of rehabilitation as a result of the flooding. The areas involved in the project include Home Ave. and Columbus Street and the area of Home Ave. and Walnut Street. A total of 434 LF of storm sewer will be constructed.

Location Description:

Home Ave. & Walnut Street and Lincoln to Walnut Streets in Martinsville, Indiana

Activity Progress Narrative:

Construction is now complete and employee interviews have been conducted. Closeout is anticipated in the near future.

Accomplishments Performance Measures

No Accomplishments Performance Measures found.





No Beneficiaries Performance Measures found.

Activity Locations

No Activity Locations found.

Other Funding Sources Budgeted - Detail

No Other Match Funding Sources Found

Other Funding Sources No Other Funding Sources Found Total Other Funding Sources



Activitiy Category:	Activity Status:	
Administration	Under Way	
Project Number:	Project Title:	
DR1B-09-011	Prince's Lakes	
Projected Start Date:	Projected End Date:	
08/19/2010	09/30/2012	
Benefit Type: ()	Completed Activity Actual End Date:	
National Objective:	Responsible Organization:	
N/A	Prince's Lakes	
Overall	Oct 1 thru Dec 31, 2012	To Date
Total Projected Budget from All Sources	N/A	\$52,340.00
Total Budget	\$52,340.00	\$52,340.00
Total Obligated	\$0.00	\$52,340.00
Total Funds Drawdown	\$0.00	\$45,400.00
Program Funds Drawdown	\$0.00	\$45,400.00
Program Income Drawdown	\$0.00	\$0.00
Program Income Received	\$0.00	\$0.00
Total Funds Expended	\$0.00	\$45,400.00
Prince's Lakes	\$0.00	\$45,400.00
Match Contributed	\$0.00	\$0.00

Activity Description:

local administration of a dam rehabilitation project

Location Description:

Beumer Consulting PO Box 219 Farmland, Indiana 47340

Activity Progress Narrative:

Grant Administration is ongoing. Closeout will be occuring.

Accomplishments Performance Measures

No Accomplishments Performance Measures found.

Beneficiaries Performance Measures



Activity Locations					
Address	City	County	State	Zip	Status / Accept
			Indiana	-	Not Validated / N
Other Funding Sources Budgete No Other Match Funding Sources F					
Other Funding Sources					Amount
No Other Funding Sources Found					
Total Other Funding Sources					



Activitiy Category:	Activity Status:	
Dike/dam/stream-river bank repairs	Under Way	
Project Number:	Project Title:	
DR1B-09-011	Prince's Lakes	
Projected Start Date:	Projected End Date:	
08/19/2010	09/30/2012	
Benefit Type: Area()	Completed Activity Actual End Date:	
National Objective:	Responsible Organization:	
Low/Mod	Prince's Lakes	
Overall	Oct 1 thru Dec 31, 2012	To Date
Total Projected Budget from All Sources	N/A	\$1,704,388.00
Total Budget	\$0.00	\$1,704,388.00
Total Obligated	\$0.00	\$1,649,888.00
Total Obligated Total Funds Drawdown	\$0.00 \$0.00	\$1,649,888.00 \$1,284,485.21
-	+	
Total Funds Drawdown	\$0.00	\$1,284,485.21
Total Funds Drawdown Program Funds Drawdown	\$0.00 \$0.00	\$1,284,485.21 \$1,284,485.21
Total Funds Drawdown Program Funds Drawdown Program Income Drawdown	\$0.00 \$0.00 \$0.00	\$1,284,485.21 \$1,284,485.21 \$0.00
Total Funds Drawdown Program Funds Drawdown Program Income Drawdown Program Income Received	\$0.00 \$0.00 \$0.00 \$0.00	\$1,284,485.21 \$1,284,485.21 \$0.00 \$0.00

Activity Description:

The Town of Prince&rsquos Lakes was adversely affected by the severe rain event that occurred May/June 2008 (FEMA 1766). On June 7, 2008 the dam overtopped with a wall of water that caused a significant amount of erosion and soil loss of the embankment. The project will consist of constructing a 125&rsquo wide x 11&rsquo high concrete labyrinth type spillway. This will include a concrete spillway chute, chute blocks and an impact basin followed by an earthen channel lined with riprap.

Location Description:

Rozell Drive in the town of Prince's Lakes in Johnson County Indiana Section 33, T. 11 N., R. 4 E. Nineveh Quadrangle Map Census Tract number 6114

Activity Progress Narrative:

This project is complete. The final drawdown of funds including retainage has been submitted to OCRA. Close out documents will be submitted as soon as the final payment is received and distributed.

	This Report Period	Cumulative Actual Total / Expected
	Total	Total
# of Linear feet of Public Improvement	0	0/610
Activity funds eligible for DREF (Ike	0	0/1649888



Activity Locations					
Address	City	County	State	Zip	Status / Accept
			Indiana	-	Not Validated / N
Other Funding Sources Budgete No Other Match Funding Sources F					
Other Funding Sources					Amount
No Other Funding Sources Found					
Total Other Funding Sources					



DR1B-DL-09-012A administration

Activitiy Category: Administration Project Number: DR1B-09-012 Projected Start Date: 09/15/2010 Benefit Type: () National Objective: N/A

Activity Status: Under Way Project Title: Morgan County - Edgewood Projected End Date: 09/30/2012 Completed Activity Actual End Date:

Responsible Organization:

Morgan County

Overall	Oct 1 thru Dec 31, 2012	To Date
Total Projected Budget from All Sources	N/A	\$22,000.00
Total Budget	\$22,000.00	\$22,000.00
Total Obligated	\$0.00	\$22,000.00
Total Funds Drawdown	\$2,100.00	\$22,000.00
Program Funds Drawdown	\$2,100.00	\$22,000.00
Program Income Drawdown	\$0.00	\$0.00
Program Income Received	\$0.00	\$0.00
Total Funds Expended	\$2,100.00	\$22,000.00
Morgan County	\$2,100.00	\$22,000.00
Match Contributed	\$0.00	\$0.00

Activity Description:

local administration of a dam rehabilitation project

Location Description:

Cornerstone Grants Management 1584 Doe Lane Greenwood, IN 46142

Activity Progress Narrative:

Activity Delivery of a CDBG funded project is ongoing.

Accomplishments Performance Measures

No Accomplishments Performance Measures found.

Beneficiaries Performance Measures



Other Funding Sources Budgeted - Detail

No Other Match Funding Sources Found

Other Funding Sources

No Other Funding Sources Found Total Other Funding Sources



Activitiy Category:	Activity Status:	
Dike/dam/stream-river bank repairs	Under Way	
Project Number:	Project Title:	
DR1B-09-012	Morgan County - Edgewood	
Projected Start Date:	Projected End Date:	
09/15/2010	09/30/2012	
Benefit Type: Area()	Completed Activity Actual End Date:	
National Objective:	Responsible Organization:	
Low/Mod	Morgan County	
Overall	Oct 1 thru Dec 31, 2012	To Date
Total Projected Budget from All Sources	N/A	\$1,070,600.00
Total Budget	\$0.00	\$1,070,600.00
Total Obligated	\$0.00	\$1,070,600.00
Total Funds Drawdown	\$89,150.00	\$1,070,600.00
Program Funds Drawdown	\$89,150.00	\$1,070,600.00
Program Income Drawdown	\$0.00	\$0.00
Program Income Received	\$0.00	\$0.00
Total Funds Expended	\$89,150.00	\$1,070,600.00
Morgan County	\$89,150.00	\$1,070,600.00
Match Contributed	\$0.00	\$0.00

Activity Description:

Improvements to the dam will be made to bring it in compliance with IDNR safety requirements and to significantly reduce the risk of an uncontrolled breach failure. The scope of work involved with this project is to replace the existing spillway which consists of the following activities; demolition, installation of a new principle spillway, concrete riser, trash rack, drawdown pipe/valve, embankment and emergency spillway improvements.

Location Description:

Lake Edgewood in Morgan County, Indiana

Activity Progress Narrative:

Construction is 100 percent complete. Closeout has been initiated.

	This Report Period	Cumulative Actual Total / Expected
	Total	Total
# of Linear feet of Public Improvement	0	0/650



No Beneficiaries Performance Measures found.

Activity Locations

No Activity Locations found.

Other Funding Sources Budgeted - Detail

No Other Match Funding Sources Found

Other Funding Sources No Other Funding Sources Found Total Other Funding Sources



Activitiy Category:	Activity Status:		
Administration	Under Way		
Project Number:	Project Title:		
DR1B-09-013	Prince's Lakes		
Projected Start Date:	Projected End Date:		
09/16/2010	09/30/2012		
Benefit Type: ()	Completed Activity Actual End Date:		
National Objective:	Responsible Organization:		
N/A	Prince's Lake, Town of		
Overall	Oct 1 thru Dec 31, 2012	To Date	
Total Projected Budget from All Sources	N/A	\$12,800.00	
Total Budget	\$12,800.00	\$12,800.00	
Total Obligated	\$0.00	\$12,800.00	
Total Funds Drawdown	\$0.00	\$12,800.00	
Program Funds Drawdown	\$0.00	\$12,800.00	
Program Income Drawdown	\$0.00	\$0.00	
Program Income Received	\$0.00	\$0.00	
Total Funds Expended	\$0.00	\$12,800.00	
Prince's Lake, Town of	\$0.00	\$12,800.00	

local administration of a dam rehabilitation project

Location Description:

Beumer Consulting PO Box 219 Farmland, IN 47340

Activity Progress Narrative:

Grant Administration is ongoing.

Accomplishments Performance Measures

No Accomplishments Performance Measures found.

Beneficiaries Performance Measures



Activity Locations					
Address	City	County	State	Zip	Status / Accept
			Indiana	-	Not Validated / N
Other Funding Sources Budge No Other Match Funding Sources					
Other Funding Sources					Amount
No Other Funding Sources Found					
Total Other Funding Sources					



Activitiy Category:	Activity Status:		
Dike/dam/stream-river bank repairs	Under Way		
Project Number:	Project Title:		
DR1B-09-013	Prince's Lakes		
Projected Start Date:	Projected End Date:		
09/16/2010	09/30/2012		
Benefit Type: Area()	Completed Activity Actual End Date:		
National Objective:	Responsible Organization:		
Low/Mod	Prince's Lake, Town of		
Overall	Oct 1 thru Dec 31, 2012	To Date	
Total Projected Budget from All Sources	N/A	\$317,961.83	
Total Budget	\$0.00	\$317,961.83	
Total Obligated	\$0.00	\$362,603.00	
Total Funds Drawdown	\$87,693.70	\$317,961.83	
Program Funds Drawdown	\$87,693.70	\$317,961.83	
Program Income Drawdown	\$0.00	\$0.00	
Program Income Received	\$0.00	\$0.00	
Total Funds Expended	\$87,693.70	\$317,961.83	
Prince's Lake, Town of	\$87,693.70	\$317,961.83	
Match Contributed	\$0.00	\$0.00	

The Town will use grant funds to rehabilitate the dam which is classified as conditionally poor. Improvements include: the embankment will be reconstructed to an appropriate slope; the primary spillway will be removed and replaced with a 60&rdquo concrete outlet pipe; and riprap and a filter fabric will be placed at the outlet into East Lake. Damage to the dam was related to FEMA 1766 and the improvements are vital to the long term recovery of the Town.

Location Description:

On S. Fleming Drive in the Town of Prince's Lakes in southeastern Johnson County, Indiana

Activity Progress Narrative:

Construction is complete. Closeout documents have been submitted and the Town is waiting for grant monitoring.

Accomplishments Performance Measures

No Accomplishments Performance Measures found.



No Beneficiaries Performance Measures found.

Activity Locations

No Activity Locations found.

Other Funding Sources Budgeted - Detail

No Other Match Funding Sources Found

Other Funding Sources No Other Funding Sources Found Total Other Funding Sources



Activitiy Category:	Activity Status:			
Administration	Planned			
Project Number:	Project Title:			
DR1B-09-014	Prince's Lakes			
Projected Start Date:	Projected End Date:			
09/16/2010	09/30/2012			
Benefit Type: ()	Completed Activity Actual End Date:			
National Objective:	Responsible Organization:			
N/A	Prince's Lake, Town of			
Overall	Oct 1 thru Dec 31, 2012	To Date		
Total Projected Budget from All Sources	N/A	\$49,200.00		
Total Budget	\$49,200.00	\$49,200.00		
Total Obligated	\$0.00	\$0.00		
Total Funds Drawdown	\$0.00	\$0.00		
Program Funds Drawdown	\$0.00	\$0.00		
Program Income Drawdown	\$0.00	\$0.00		
Program Income Received	\$0.00	\$0.00		
Total Funds Expended	\$0.00	\$0.00		
Prince's Lake, Town of	\$0.00	\$0.00		
Match Contributed	\$0.00	\$0.00		

local administration of a dam rehabilitation project

Location Description:

Beumer Consulting PO Box 219 Farmland, IN 47340

Activity Progress Narrative:

Grant Administration is ongoing.

Accomplishments Performance Measures

No Accomplishments Performance Measures found.

Beneficiaries Performance Measures



Activity Locations					
Address	City	County	State	Zip	Status / Accept
			Indiana	-	Not Validated / N
Other Funding Sources Budge No Other Match Funding Sources					
Other Funding Sources					Amount
No Other Funding Sources Found					
Total Other Funding Sources					



Activitiy Category:	Activity Status:			
Dike/dam/stream-river bank repairs	Planned			
Project Number:	Project Title:			
DR1B-09-014	Prince's Lakes			
Projected Start Date:	Projected End Date:			
09/16/2010	09/30/2012			
Benefit Type:	Completed Activity Actual End Date:			
Area ()				
National Objective:	Responsible Organization:			
Low/Mod	Prince's Lake, Town of			
Overall	Oct 1 thru Dec 31, 2012	To Date		
Overall Total Projected Budget from All Sources	Oct 1 thru Dec 31, 2012 N/A	To Date \$1,491,800.00		
	-			
Total Projected Budget from All Sources	N/A	\$1,491,800.00		
Total Projected Budget from All Sources Total Budget	N/A \$1,491,800.00	\$1,491,800.00 \$1,491,800.00		
Total Projected Budget from All Sources Total Budget Total Obligated	N/A \$1,491,800.00 \$0.00	\$1,491,800.00 \$1,491,800.00 \$0.00		
Total Projected Budget from All Sources Total Budget Total Obligated Total Funds Drawdown	N/A \$1,491,800.00 \$0.00 \$0.00	\$1,491,800.00 \$1,491,800.00 \$0.00 \$0.00		
Total Projected Budget from All Sources Total Budget Total Obligated Total Funds Drawdown Program Funds Drawdown	N/A \$1,491,800.00 \$0.00 \$0.00 \$0.00	\$1,491,800.00 \$1,491,800.00 \$0.00 \$0.00 \$0.00		
Total Projected Budget from All Sources Total Budget Total Obligated Total Funds Drawdown Program Funds Drawdown Program Income Drawdown	N/A \$1,491,800.00 \$0.00 \$0.00 \$0.00 \$0.00	\$1,491,800.00 \$1,491,800.00 \$0.00 \$0.00 \$0.00 \$0.00 \$0.00		
Total Projected Budget from All Sources Total Budget Total Obligated Total Funds Drawdown Program Funds Drawdown Program Income Drawdown Program Income Received	N/A \$1,491,800.00 \$0.00 \$0.00 \$0.00 \$0.00 \$0.00	\$1,491,800.00 \$1,491,800.00 \$0.00 \$0.00 \$0.00 \$0.00 \$0.00 \$0.00		

During the June flooding of 2008 the Hants Lake Dam was overtopped. The Town will use grant funds to rehabilitate the dam and bring it up to the Indiana Department of Natural Resources code. The project includes; embankment reconstruction, removal and replacement of the existing spillway, reinforced concrete headwall and riprap, construction of an outlet channel and a toe drain and erosion control measures.

Location Description:

West of S. Nineveh Drive, North of E. Dunham Drive in the town of Prince's Lakes in southeastern Johnson County, Indiana

Activity Progress Narrative:


The bid opening for this project will be on January 15, 2013. It is being stressed to all individuals involved that this project requires good weather to meet the September 30th deadline.

Accomplishments Performance Measures

No Accomplishments Performance Measures found.



Activity Locations					
Address	City	County	State	Zip	Status / Accept
			Indiana	-	Not Validated / N
Other Funding Sources Budg					
Other Funding Sources					Amount
No Other Funding Sources Found					
Total Other Funding Sources					





DR1B-DL-09-015A administration

Activitiy Category:
Administration
Project Number:
DR1B-09-015
Projected Start Date:
10/15/2010
Benefit Type: () National Objective:
N/A

Activity Status: Under Way Project Title: Morgan County Projected End Date: 11/30/2012 Completed Activity Actual End Date:

Responsible Organization:

Morgan County

Overall	Oct 1 thru Dec 31, 2012	To Date
Total Projected Budget from All Sources	N/A	\$22,000.00
Total Budget	\$22,000.00	\$22,000.00
Total Obligated	\$0.00	\$22,000.00
Total Funds Drawdown	\$1,050.00	\$22,000.00
Program Funds Drawdown	\$1,050.00	\$22,000.00
Program Income Drawdown	\$0.00	\$0.00
Program Income Received	\$0.00	\$0.00
Total Funds Expended	\$1,050.00	\$22,000.00
Morgan County	\$1,050.00	\$22,000.00
Match Contributed	\$0.00	\$0.00

Activity Description:

local administration of a dam rehabilitation project

Location Description:

Cornerstone Grants Management 1584 Doe Lane Greenwood, IN 46142

Activity Progress Narrative:

Activity delivery of a CDBG funded project is ongoing.

Accomplishments Performance Measures

No Accomplishments Performance Measures found.

Beneficiaries Performance Measures



Other Funding Sources Budgeted - Detail

No Other Match Funding Sources Found

Other Funding Sources

No Other Funding Sources Found Total Other Funding Sources



Activitiy Category:	Activity Status:			
Dike/dam/stream-river bank repairs	Under Way			
Project Number:	Project Title:			
DR1B-09-015	Morgan County			
Projected Start Date:	Projected End Date:			
10/15/2010	11/30/2012			
Benefit Type: Area()	Completed Activity Actual End Date:			
National Objective:	Responsible Organization:			
Low/Mod	Morgan County			
Overall	Oct 1 thru Dec 31, 2012	To Date		
Overall Total Projected Budget from All Sources	Oct 1 thru Dec 31, 2012 N/A	To Date \$1,053,100.00		
	-			
Total Projected Budget from All Sources	N/A	\$1,053,100.00		
Total Projected Budget from All Sources Total Budget	N/A \$1,053,100.00	\$1,053,100.00 \$1,053,100.00		
Total Projected Budget from All Sources Total Budget Total Obligated	N/A \$1,053,100.00 \$0.00	\$1,053,100.00 \$1,053,100.00 \$1,053,100.00		
Total Projected Budget from All Sources Total Budget Total Obligated Total Funds Drawdown	N/A \$1,053,100.00 \$0.00 \$0.00	\$1,053,100.00 \$1,053,100.00 \$1,053,100.00 \$1,053,100.00		
Total Projected Budget from All Sources Total Budget Total Obligated Total Funds Drawdown Program Funds Drawdown	N/A \$1,053,100.00 \$0.00 \$0.00 \$0.00	\$1,053,100.00 \$1,053,100.00 \$1,053,100.00 \$1,053,100.00 \$1,053,100.00		
Total Projected Budget from All Sources Total Budget Total Obligated Total Funds Drawdown Program Funds Drawdown Program Income Drawdown	N/A \$1,053,100.00 \$0.00 \$0.00 \$0.00 \$0.00	\$1,053,100.00 \$1,053,100.00 \$1,053,100.00 \$1,053,100.00 \$1,053,100.00 \$0.00		
Total Projected Budget from All Sources Total Budget Total Obligated Total Funds Drawdown Program Funds Drawdown Program Income Drawdown Program Income Received	N/A \$1,053,100.00 \$0.00 \$0.00 \$0.00 \$0.00 \$0.00	\$1,053,100.00 \$1,053,100.00 \$1,053,100.00 \$1,053,100.00 \$1,053,100.00 \$0.00 \$0.00		

The Wildwood Lake Dam located in Morgan County is classified as a high hazard dam due to the potential for loss of life and serious damage to property downstream of the dam in the event of a catastrophic failure. The dam sustained damage as a result of the flooding in 2008 (FEMA 1766). Improvements to the dam include a new principle spillway, trash rack, drawdown valve, raising the dam, and embankment and emergency spillway improvements.

Location Description:

Lower Wildwood Lake Dam is located on Sinking Creek in Morgan County, Indiana.

Activity Progress Narrative:

Construction is 100% complete. Closeout initiated.

Accomplishments Performance Measures

	This Report Period	Cumulative Actual Total / Expected
	Total	Total
# of Public Facilities	0	0/1
# of Linear feet of Public Improvement	0	0/450



Activity Locations					
Address	City	County	State	Zip	Status / Accept
			Indiana	-	Not Validated / N
Other Funding Sources Budgete No Other Match Funding Sources I					
Other Funding Sources					Amount
No Other Funding Sources Found					
Total Other Funding Sources					



DR1B-DL-09-016A Dam Spillway Rehabilitation

Activitiy Category:	Activity Status:	
Dike/dam/stream-river bank repairs	Planned	
Project Number:	Project Title:	
DR1B-09-016	Owen County	
Projected Start Date:	Projected End Date:	
11/09/2010	05/31/2012	
Benefit Type:	Completed Activity Actual E	nd Date:
Area ()		
National Objective:	Responsible Organization:	
Urgent Need	Owen County	
Overall	Oct 1 thru Dec 31, 2012	To Date
Total Projected Budget from All Sources	N/A	\$421,107.75
Total Budget	\$421,107.75	\$421,107.75
Total Obligated	\$421,107.75	\$421,107.75
Total Funds Drawdown	\$174,269.46	\$174,269.46
Program Funds Drawdown	\$174,269.46	\$174,269.46
Program Income Drawdown	\$0.00	\$0.00
Program Income Received	\$0.00	\$0.00
Total Funds Expended	\$174,269.46	\$174,269.46
Owen County	\$174,269.46	\$174,269.46
Match Contributed	\$0.00	\$0.00

Activity Description:

Owen County will use grant funds to make spillway improvements to Lake Hollybrook. The project will remove and replace the existing concrete chute spillway in its entirety and include the addition of an energy dissipating basin. The project is necessary due to damages incurred during the severe weather of May-June 2008. This project is vital to the economic recovery of the area.

Location Description:

Lake Hollybrook, Owen County, IN

Activity Progress Narrative:

This project is substantially complete.

Accomplishments Performance Measures

	This Report Period	Cumulative Actual Total / Expected
	Total	Total
# of Public Facilities	0	0/1
# of Linear feet of Public Improvement	0	0/0
# of Linear miles of Public	0	0/0
Activity funds eligible for DREF (Ike	0	0/0



No Beneficiaries Performance Measures found.

Activity Locations

No Activity Locations found.

Other Funding Sources Budgeted - Detail

No Other Match Funding Sources Found

Other Funding Sources No Other Funding Sources Found Total Other Funding Sources



DR1B-DL-09-017A administration

Activitiy Category:
Administration
Project Number:
DR1B-09-017
Projected Start Date:
12/17/2010
Benefit Type:
National Objective:
N/A

Activity Status: Under Way Project Title: Greencastle, City of Projected End Date: 01/31/2014 Completed Activity Actual End Date:

Responsible Organization:

Greencastle, City of

Overall	Oct 1 thru Dec 31, 2012	To Date
Total Projected Budget from All Sources	N/A	\$15,250.00
Total Budget	\$15,250.00	\$15,250.00
Total Obligated	\$0.00	\$15,250.00
Total Funds Drawdown	\$0.00	\$8,625.00
Program Funds Drawdown	\$0.00	\$8,625.00
Program Income Drawdown	\$0.00	\$0.00
Program Income Received	\$0.00	\$0.00
Total Funds Expended	\$0.00	\$8,625.00
Greencastle, City of	\$0.00	\$8,625.00
Match Contributed	\$0.00	\$0.00

Activity Description:

local administration of a dam restoration project

Location Description:

West Central Indiana Economic Development District, Inc. 1718 Wabash Avenue Terre Haute, IN 47807

Activity Progress Narrative:

Grant Administration is ongoing.

Accomplishments Performance Measures

No Accomplishments Performance Measures found.

Beneficiaries Performance Measures



Other Funding Sources Budgeted - Detail

No Other Match Funding Sources Found

Other Funding Sources

No Other Funding Sources Found Total Other Funding Sources



```
DR1B-DL-09-017B dam restoration
```

Activitiy Category:	Activity Status:		
Dike/dam/stream-river bank repairs	Under Way		
Project Number:	Project Title:		
DR1B-09-017	Greencastle, City of		
Projected Start Date:	Projected End Date:		
12/17/2010	01/31/2014		
Benefit Type: Area()	Completed Activity Actual End Date:		
National Objective:	Responsible Organization:		
Urgent Need	Greencastle, City of		
Overall	Oct 1 thru Dec 31, 2012	To Date	
Overall Total Projected Budget from All Sources	Oct 1 thru Dec 31, 2012 N/A	To Date \$515,079.00	
Total Projected Budget from All Sources	N/A	\$515,079.00	
Total Projected Budget from All Sources Total Budget	N/A \$515,079.00	\$515,079.00 \$515,079.00	
Total Projected Budget from All Sources Total Budget Total Obligated	N/A \$515,079.00 \$0.00	\$515,079.00 \$515,079.00 \$515,079.00	
Total Projected Budget from All Sources Total Budget Total Obligated Total Funds Drawdown	N/A \$515,079.00 \$0.00 \$389,980.01	\$515,079.00 \$515,079.00 \$515,079.00 \$437,254.24	
Total Projected Budget from All Sources Total Budget Total Obligated Total Funds Drawdown Program Funds Drawdown	N/A \$515,079.00 \$0.00 \$389,980.01 \$389,980.01	\$515,079.00 \$515,079.00 \$515,079.00 \$437,254.24 \$437,254.24	
Total Projected Budget from All Sources Total Budget Total Obligated Total Funds Drawdown Program Funds Drawdown Program Income Drawdown	N/A \$515,079.00 \$0.00 \$389,980.01 \$389,980.01 \$0.00	\$515,079.00 \$515,079.00 \$515,079.00 \$437,254.24 \$437,254.24 \$0.00	
Total Projected Budget from All Sources Total Budget Total Obligated Total Funds Drawdown Program Funds Drawdown Program Income Drawdown Program Income Received	N/A \$515,079.00 \$0.00 \$389,980.01 \$389,980.01 \$0.00 \$0.00	\$515,079.00 \$515,079.00 \$515,079.00 \$437,254.24 \$437,254.24 \$0.00 \$0.00	

The City of Greencastle was adversely affected by the disaster of 2008 and Albin Lake Dam was damaged as a result of the severe weather. Damage to the dam includes missing mortar and rock was dislodged resulting in the dam continuously leaking. The dam is classified as a high hazard dam. A major water line runs along the crest of the dam and failure of the dam would cause significant problems with water distribution and fire protection and is important to the continued recovery of this disaster affected community. The improvements to the dam include: replacement of the existing spillway, flattening of the dam slopes to improve stability, widening of the roadway that crosses the dam to meet minimum standards and a grass safety ledge for pedestrian access.

Location Description:

Albin Lake Dam in the City of Greencastle, IN in Putnam County.

Activity Progress Narrative:

The project is now 98% complete with the Dam Rehabilition and earthwork finished. A modification to extent the project's completion date from 1-31-13 to 5-31-13 was granted due to the need to fine grade the top soil and re-seed. Currently the slopes are too wet for germination in the cold weather.

Accomplishments Performance Measures

No Accomplishments Performance Measures found.



No Beneficiaries Performance Measures found.

Activity Locations

No Activity Locations found.

Other Funding Sources Budgeted - Detail

No Other Match Funding Sources Found

Other Funding Sources No Other Funding Sources Found Total Other Funding Sources



Grantee Activity Number: Activity Title:

Activitiy Category:	Activity Status:	
Dike/dam/stream-river bank repairs	Planned	
Project Number:	Project Title:	
DR1B-09-021	Bloomington	
Projected Start Date:	Projected End Date:	
11/22/2011	12/31/2014	
Benefit Type:	Completed Activity Actual I	End Date:
Area ()		
National Objective:	Responsible Organization:	
Low/Mod	Bloomington, City of	
Overall	Oct 1 thru Dec 31, 2012	To Date
Overall Total Projected Budget from All Sources	Oct 1 thru Dec 31, 2012 N/A	To Date \$1,504,552.00
Total Projected Budget from All Sources	N/A	\$1,504,552.00
Total Projected Budget from All Sources Total Budget	N/A \$1,504,552.00	\$1,504,552.00 \$1,504,552.00
Total Projected Budget from All Sources Total Budget Total Obligated	N/A \$1,504,552.00 \$0.00	\$1,504,552.00 \$1,504,552.00 \$0.00
Total Projected Budget from All Sources Total Budget Total Obligated Total Funds Drawdown	N/A \$1,504,552.00 \$0.00 \$0.00	\$1,504,552.00 \$1,504,552.00 \$0.00 \$0.00
Total Projected Budget from All Sources Total Budget Total Obligated Total Funds Drawdown Program Funds Drawdown	N/A \$1,504,552.00 \$0.00 \$0.00 \$0.00	\$1,504,552.00 \$1,504,552.00 \$0.00 \$0.00 \$0.00
Total Projected Budget from All Sources Total Budget Total Obligated Total Funds Drawdown Program Funds Drawdown Program Income Drawdown	N/A \$1,504,552.00 \$0.00 \$0.00 \$0.00 \$0.00	\$1,504,552.00 \$1,504,552.00 \$0.00 \$0.00 \$0.00 \$0.00 \$0.00
Total Projected Budget from All Sources Total Budget Total Obligated Total Funds Drawdown Program Funds Drawdown Program Income Drawdown Program Income Received	N/A \$1,504,552.00 \$0.00 \$0.00 \$0.00 \$0.00 \$0.00	\$1,504,552.00 \$1,504,552.00 \$0.00 \$0.00 \$0.00 \$0.00 \$0.00 \$0.00

Activity Description:

The City of Bloomington will use grant funds to make improvements to the Griffy Lake Dam. The project includes the construction of a new intake tower and a redundant sluice gate, drawdown conduit rehabilitation, dam piping, spillway improvements, replacement of inboard slope panels, erosion control, the replacement of safety fencing removed during construction as well as other activities described the application.

Location Description:

Griffy Lake Bloomigton, IN

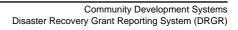
Activity Progress Narrative:

The construction contractor has been selected. The contractor has mobilized some equipment to the site, started clearing debris, and is building an access road to the intake tower. This activity is weather sensitive which is resulting in major constructuion elements beginning in early Spring. The contractor has executed three subcontracts to date.

Accomplishments Performance Measures

	This Report Period	Cumulative Actual Total / Expected
	Total	Total
# of Public Facilities	0	0/1

127





Activity Locations					
Address	City	County	State	Zip	Status / Accept
			Indiana	-	Not Validated / N
Other Funding Sources Budgete No Other Match Funding Sources F					
Other Funding Sources					Amount
No Other Funding Sources Found					
Total Other Funding Sources					



DR1B-DL-09-022A Administration

Activitiy Category:	Activity Status:	
Administration	Under Way	
Project Number:	Project Title:	
DR1B-09-022	Jennings County	
Projected Start Date:	Projected End Date:	
05/19/2011	06/30/2014	
Benefit Type: ()	Completed Activity Actual End Date:	
National Objective:	Responsible Organization:	
N/A	Jennings County	
Overall	Oct 1 thru Dec 31, 2012	To Date
Total Projected Budget from All Sources	N/A	\$39,750.00
Total Budget	\$0.00	\$39,750.00
Total Obligated	\$0.00	\$39,750.00
Total Funds Drawdown	\$17,700.00	\$17,700.00
Program Funds Drawdown	\$17,700.00	\$17,700.00
Program Income Drawdown	\$0.00	\$0.00
Program Income Received	\$0.00	\$0.00
	¢47 700 00	\$17,700.00
Total Funds Expended	\$17,700.00	ψ17,700.00
Total Funds Expended Jennings County	\$17,700.00 \$17,700.00	\$17,700.00

Activity Description:

Local administration of a dam rehabilitation project.

Location Description:

200 Brown Street Vernon, IN 47265

Activity Progress Narrative:

Activity delivery is on-going.

Accomplishments Performance Measures

No Accomplishments Performance Measures found.

Beneficiaries Performance Measures



Other Funding Sources Budgeted - Detail

No Other Match Funding Sources Found

Other Funding Sources

No Other Funding Sources Found Total Other Funding Sources



Activitiy Category:	Activity Status:		
Dike/dam/stream-river bank repairs	Under Way		
Project Number:	Project Title:		
DR1B-09-022	Jennings County		
Projected Start Date:	Projected End Date:		
05/19/2011	06/30/2014		
Benefit Type: Area ()	Completed Activity Actual End Date:		
National Objective:	Responsible Organization:		
Low/Mod	Jennings County		
Overall	Oct 1 thru Dec 31, 2012	To Date	
Total Projected Budget from All Sources	N/A	\$1,805,000.00	
Total Budget	\$0.00	\$1,805,000.00	
Total Obligated	\$0.00	\$1,805,000.00	
Total Funds Drawdown	\$1,023,462.62	\$1,023,462.62	
Program Funds Drawdown	\$1,023,462.62	\$1,023,462.62	
Program Income Drawdown	\$0.00	\$0.00	
Program Income Received	\$0.00	\$0.00	
Total Funda Funandad	* 4 * ** * **	¢1 000 460 60	
Total Funds Expended	\$1,023,462.62	\$1,023,462.62	
Jennings County	\$1,023,462.62 \$1,023,462.62	\$1,023,462.62 \$1,023,462.62	

Jennings County will use grant funds to make dam improvements to the Country Squire Lakes Dam. The improvements will address seepage through the underlying geologic features on which the embankment structure is founded and the hydraulic capacity of the spillway. The project includes constructing a grout curtain along the centerline of the dam; installation of overtopping protection which will consist of a grout curtain constructed along the centerline; installation of overtopping projection which will consist of a large rock fill; extension of a primary spillway conduit; repairs to existing sluice gate, construction of an energy dissipation device, preparation of an operation and maintenance manualand an emergency action plan.

Location Description:

Country Squire Lake on Six Mile Creek in North Vernon, IN in Jennings County.

Activity Progress Narrative:

Project is under construction and is approximately 90% complete. Substantial completion is expected in February 2013. All certified payrolls have been received and there are descrepancies.

Accomplishments Performance Measures

No Accomplishments Performance Measures found.

No Beneficiaries Performance Measures found.

Activity Locations

No Activity Locations found.

Other Funding Sources Budgeted - Detail

No Other Match Funding Sources Found

Other Funding Sources No Other Funding Sources Found Total Other Funding Sources



Activitiy Category:	Activity Status:	
Administration	Under Way	
Project Number:	Project Title:	
DR1B-09-023	Johnson County	
Projected Start Date:	Projected End Date:	
02/22/2011	03/31/2014	
Benefit Type: ()	Completed Activity Actual End Date:	
National Objective:	Responsible Organization:	
N/A	Johnson County	
Overall	Oct 1 thru Dec 31, 2012	To Date
Overall Total Projected Budget from All Sources	Oct 1 thru Dec 31, 2012 N/A	To Date \$17,000.00
Total Projected Budget from All Sources	N/A	\$17,000.00
Total Projected Budget from All Sources Total Budget	N/A \$0.00	\$17,000.00 \$17,000.00
Total Projected Budget from All Sources Total Budget Total Obligated	N/A \$0.00 \$0.00	\$17,000.00 \$17,000.00 \$17,000.00
Total Projected Budget from All Sources Total Budget Total Obligated Total Funds Drawdown	N/A \$0.00 \$0.00 \$2,080.00	\$17,000.00 \$17,000.00 \$17,000.00 \$9,480.00
Total Projected Budget from All Sources Total Budget Total Obligated Total Funds Drawdown Program Funds Drawdown	N/A \$0.00 \$0.00 \$2,080.00 \$2,080.00	\$17,000.00 \$17,000.00 \$17,000.00 \$9,480.00 \$9,480.00
Total Projected Budget from All Sources Total Budget Total Obligated Total Funds Drawdown Program Funds Drawdown Program Income Drawdown	N/A \$0.00 \$0.00 \$2,080.00 \$2,080.00 \$0.00	\$17,000.00 \$17,000.00 \$17,000.00 \$9,480.00 \$9,480.00 \$0.00
Total Projected Budget from All Sources Total Budget Total Obligated Total Funds Drawdown Program Funds Drawdown Program Income Drawdown Program Income Received	N/A \$0.00 \$0.00 \$2,080.00 \$2,080.00 \$0.00 \$0.00	\$17,000.00 \$17,000.00 \$17,000.00 \$9,480.00 \$9,480.00 \$0.00 \$0.00

GRANT ADMIN

Location Description:

Amy Miller Cornerstone Grant INC Greenwood, IN

Activity Progress Narrative:

Activity Delivery of a CDBG funded project is ongoing.

Accomplishments Performance Measures

No Accomplishments Performance Measures found.

Beneficiaries Performance Measures



Other Funding Sources Budgeted - Detail

No Other Match Funding Sources Found

Other Funding Sources

No Other Funding Sources Found Total Other Funding Sources



Activitiy Category:	Activity Status:	
Dike/dam/stream-river bank repairs	Under Way	
Project Number:	Project Title:	
DR1B-09-023	Johnson County	
Projected Start Date:	Projected End Date:	
02/22/2011	03/31/2014	
Benefit Type: Area()	Completed Activity Actual End Date:	
National Objective:	Responsible Organization:	
Urgent Need	Johnson County	
Overall	Oct 1 thru Dec 31, 2012	To Date
Total Projected Budget from All Sources	N/A	\$664,197.00
Total Budget	\$0.00	\$664,197.00
Total Obligated	\$0.00	\$664,197.00
Total Funds Drawdown	\$216,153.66	\$312,132.89
Program Funds Drawdown	\$216,153.66	\$312,132.89
Program Income Drawdown	\$0.00	\$0.00
Program Income Received	\$0.00	\$0.00
Total Funds Expended	\$216,153.66	\$312,132.89
Johnson County	\$216,153.66	\$312,132.89
Match Contributed	\$0.00	\$0.00

The Peoga Lakes Dam does not meet Indiana Department of Natural Resources safety requirements. The water level of the lake has been lowered by 10&rsquo to relieve the pressure on the dam and reduce the risk of an uncontrolled breach which would result in loss of life and damage to property and infrastructure downstream. A semi-circular weir, a concrete chute with baffle blocks, rip-rap and a drawdown valve will be constructed to alleviate flooding and increase the efficacy of the dam. These improvements are necessary to protect the disaster affected community.

Location Description:

Johnson County, Peoga Lakes

Activity Progress Narrative:

Problems have arisen with the general contractor. Contractor has walked off the site many times. Have met with the State concerning the issue. A decision was made to terminate the contractor. Will rebid the project in early 2013.

Accomplishments Performance Measures

	This Report Period	Cumulative Actual Total / Expected
	Total	Total
# of Public Facilities	0	0/1



No Beneficiaries Performance Measures found.

Activity Locations

No Activity Locations found.

Other Funding Sources Budgeted - Detail

No Other Match Funding Sources Found

Other Funding Sources No Other Funding Sources Found Total Other Funding Sources





DR1B-DL-09-024A Grant Administration

Activitiy Category:	Activity Status:	
Administration	Under Way	
Project Number:	Project Title:	
DR1B-09-024	Lawrenceburg	
Projected Start Date:	Projected End Date:	
05/25/2011	05/31/2014	
Benefit Type: ()	Completed Activity Actual End Date:	
National Objective:	Responsible Organization:	
N/A	Lawrenceburg, City of	
Overall	Oct 1 thru Dec 31, 2012	To Date
Total Projected Budget from All Sources	N/A	\$19,800.00
Total Budget	\$0.00	\$19,800.00
Total Obligated	\$19,800.00	\$19,800.00
Total Funds Drawdown	\$9,720.00	\$9,720.00
Program Funds Drawdown	\$9,720.00	\$9,720.00
Program Income Drawdown	\$0.00	\$0.00
Program Income Received	\$0.00	\$0.00
Total Funds Expended	\$9,720.00	\$9,720.00
Lawrenceburg, City of	\$9,720.00	\$9,720.00

Activity Description:

grant administration carried out by Mary McCarty

Location Description:

Grant administration carried out for Lawrenceburg, IN

Activity Progress Narrative:

Activity delivery is on-going.

Accomplishments Performance Measures

No Accomplishments Performance Measures found.

Beneficiaries Performance Measures



Other Funding Sources Budgeted - Detail

No Other Match Funding Sources Found

Other Funding Sources

No Other Funding Sources Found Total Other Funding Sources



Activitiy Category:	Activity Status:	
Dike/dam/stream-river bank repairs	Under Way	
Project Number:	Project Title:	
DR1B-09-024	Lawrenceburg	
Projected Start Date:	Projected End Date:	
05/25/2011	05/31/2014	
Benefit Type: Area()	Completed Activity Actual End Date:	
National Objective:	Responsible Organization:	
Low/Mod	Lawrenceburg, City of	
Overall	Oct 1 thru Dec 31, 2012	To Date
	N1/A	\$655,000.00
Total Projected Budget from All Sources	N/A	\$000,000.00
Total Projected Budget from All Sources Total Budget	N/A \$0.00	\$655,000.00
Total Budget	\$0.00	\$655,000.00
Total Budget Total Obligated	\$0.00 \$655,000.00	\$655,000.00 \$655,000.00
Total Budget Total Obligated Total Funds Drawdown	\$0.00 \$655,000.00 \$394,622.00	\$655,000.00 \$655,000.00 \$394,622.00
Total Budget Total Obligated Total Funds Drawdown Program Funds Drawdown	\$0.00 \$655,000.00 \$394,622.00 \$394,622.00	\$655,000.00 \$655,000.00 \$394,622.00 \$394,622.00
Total Budget Total Obligated Total Funds Drawdown Program Funds Drawdown Program Income Drawdown	\$0.00 \$655,000.00 \$394,622.00 \$394,622.00 \$0.00	\$655,000.00 \$655,000.00 \$394,622.00 \$394,622.00 \$0.00
Total Budget Total Obligated Total Funds Drawdown Program Funds Drawdown Program Income Drawdown Program Income Received	\$0.00 \$655,000.00 \$394,622.00 \$394,622.00 \$0.00 \$0.00	\$655,000.00 \$655,000.00 \$394,622.00 \$394,622.00 \$0.00 \$0.00

The City of Lawrenceburg will use grant funds to make levee system improvements. The project will rehabilitate floodwalls along Tanner&rsquos Creek, including concrete patching and rehabilitation, concrete joint replacement, shotcrete overlay, removal of overgrown vegetation, installation of flowable grout, and selective façade demolition, protection and scaffolding.

Location Description:

Tanner's Creek and Ohio River Lawrencburg, IN

Activity Progress Narrative:

Project is 100% complete with substantial completion on 12/15/12. A final draw will be submitted to OCRA next quarter. All certified payrolls have been received by prime and sub contractors. No problems to report at this time.

Accomplishments Performance Measures

No Accomplishments Performance Measures found.



No Beneficiaries Performance Measures found.

Activity Locations

No Activity Locations found.

Other Funding Sources Budgeted - Detail

No Other Match Funding Sources Found

Other Funding Sources No Other Funding Sources Found Total Other Funding Sources



DR1B-DL-09-025A Administration

Activitiy Category:	Activity Status:	
Administration	Under Way	
Project Number:	Project Title:	
DR1B-09-025	ے۔ Hazelton, Town of	
Projected Start Date:	Projected End Date:	
03/10/2011	04/30/2013	
Benefit Type:	Completed Activity Actual End Date:	
()		
National Objective:	Responsible Organization:	
N/A	Hazelton, Town of	
Overall	Oct 1 thru Dec 31, 2012	To Date
Overall Total Projected Budget from All Sources	Oct 1 thru Dec 31, 2012 N/A	To Date \$43,000.00
Total Projected Budget from All Sources	N/A	\$43,000.00
Total Projected Budget from All Sources Total Budget	N/A \$0.00	\$43,000.00 \$43,000.00
Total Projected Budget from All Sources Total Budget Total Obligated	N/A \$0.00 \$0.00	\$43,000.00 \$43,000.00 \$43,000.00
Total Projected Budget from All Sources Total Budget Total Obligated Total Funds Drawdown	N/A \$0.00 \$0.00 \$0.00	\$43,000.00 \$43,000.00 \$43,000.00 \$43,000.00
Total Projected Budget from All Sources Total Budget Total Obligated Total Funds Drawdown Program Funds Drawdown	N/A \$0.00 \$0.00 \$0.00 \$0.00	\$43,000.00 \$43,000.00 \$43,000.00 \$43,000.00 \$43,000.00
Total Projected Budget from All Sources Total Budget Total Obligated Total Funds Drawdown Program Funds Drawdown Program Income Drawdown	N/A \$0.00 \$0.00 \$0.00 \$0.00 \$0.00	\$43,000.00 \$43,000.00 \$43,000.00 \$43,000.00 \$43,000.00 \$0.00
Total Projected Budget from All Sources Total Budget Total Obligated Total Funds Drawdown Program Funds Drawdown Program Income Drawdown Program Income Received	N/A \$0.00 \$0.00 \$0.00 \$0.00 \$0.00 \$0.00	\$43,000.00 \$43,000.00 \$43,000.00 \$43,000.00 \$43,000.00 \$0.00 \$0.00
Total Projected Budget from All Sources Total Budget Total Obligated Total Funds Drawdown Program Funds Drawdown Program Income Drawdown Program Income Received Total Funds Expended	N/A \$0.00 \$0.00 \$0.00 \$0.00 \$0.00 \$0.00 \$0.00	\$43,000.00 \$43,000.00 \$43,000.00 \$43,000.00 \$43,000.00 \$0.00 \$0.00 \$43,000.00

Activity Description:

Local grant administration of a levee project.

Location Description:

101 S. Main Street

Activity Progress Narrative:

Grant Administration is ongoing.

Accomplishments Performance Measures

No Accomplishments Performance Measures found.

Beneficiaries Performance Measures



Activity Locations					
Address	City	County	State	Zip	Status / Accept
			Indiana	-	Not Validated / N
Other Funding Sources Budge No Other Match Funding Sources					
Other Funding Sources					Amount
No Other Funding Sources Found					
Total Other Funding Sources					



Activitiy Category:	Activity Status:		
Dike/dam/stream-river bank repairs	Under Way		
Project Number:	Project Title:		
DR1B-09-025	Hazelton, Town of		
Projected Start Date:	Projected End Date:		
03/10/2011	04/30/2013		
Benefit Type: Area()	Completed Activity Actual End Date:		
National Objective:	Responsible Organization:		
Low/Mod	Hazelton, Town of		
Overall	Oct 1 thru Dec 31, 2012	To Date	
Total Projected Budget from All Sources	N/A	\$1,569,000.00	
Total Budget	\$0.00	\$1,569,000.00	
Total Obligated	\$0.00	\$1,569,000.00	
Total Funds Drawdown	\$52,588.93	\$577,573.17	
Program Funds Drawdown	\$52,588.93	\$577,573.17	
Program Income Drawdown	\$0.00	\$0.00	
Program Income Received	\$0.00	\$0.00	
Total Funds Expended	\$52,588.93	\$577,573.17	
Hazelton, Town of	\$52,588.93	\$577,573.17	
Match Contributed	\$0.00	\$0.00	

The Town will use grant funds to make improvements to the levee including clearing within 10' of the toe of the existing slope, re-grading the slope to the recommended dimensions, increasing the crest width and heighth, and replacing material within the levee with appropriate levee material.

Location Description:

Levee on White River in Hazelton, IN.

Activity Progress Narrative:

The levee project is 99% complete. Pumps have been tested and the contractor is finishing extra things on the lift station. Over half the grant money has been drawn, but the contractor's retainage has not been released. The Town believes they will release the retainage in the next couple of months. No problems are forseen that would delay the grant completion date.

Accomplishments Performance Measures

No Accomplishments Performance Measures found.



No Beneficiaries Performance Measures found.

Activity Locations

No Activity Locations found.

Other Funding Sources Budgeted - Detail

No Other Match Funding Sources Found

Other Funding Sources No Other Funding Sources Found Total Other Funding Sources



Activitiy Category:	Activity Status:	
Dike/dam/stream-river bank repairs	Planned	
Project Number:	Project Title:	
DR1B-09-026	Terre Haute	
Projected Start Date:	Projected End Date:	
02/20/2012	02/28/2014	
Benefit Type:	Completed Activity Actual	End Date:
Area ()		
National Objective:	Responsible Organization:	
Low/Mod	City of Terre Haute	
Overall	Oct 1 thru Dec 31, 2012	To Date
Total Projected Budget from All Sources	N/A	\$754,587.00
Total Budget	\$0.00	\$754,587.00
Total Obligated	\$0.00	\$0.00
Total Funds Drawdown	\$0.00	\$0.00
Program Funds Drawdown	\$0.00	\$0.00
Program Income Drawdown	\$0.00	\$0.00
Program Income Received	\$0.00	\$0.00
Total Funds Expended	\$0.00	\$0.00
City of Terre Haute	\$0.00	\$0.00
Match Contributed	\$0.00	\$0.00

Activity Description:

Hulman Dam provides flood control measures for thousands of resident and businesses downstream. During the 2008 flood disaster event the dam sustained damage mainly to the primary spillway area where the velocity of the water rushing out caused erosion along this outlet area. Restoration and reshaping of the spillway outlet and adding an additional five feet to the top of the dam will be accomplished through this project. The additional height will provide greater protection from flooding during a PMP event.

Location Description:

City of Terre Haute Hulman Lake Dam, Vigo County, Indiana

Activity Progress Narrative:

Bids are scheduled to be received on January 31, 2013 with an estimated construction date of Mid-March 2013.

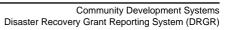
Accomplishments Performance Measures

No Accomplishments Performance Measures found.



Beneficiaries Performance Measures

Activity Locations					
Address	City	County	State	Zip	Status / Accept
			Indiana	-	Not Validated / N
Other Funding Sources Budg	•				
Other Funding Sources					Amount
No Other Funding Sources Found					
Total Other Funding Sources					





DR1B-ST-09-019A Administration

Activitiy Category:	Activity Status:	
Administration	Under Way	
Project Number:	Project Title:	
DR1B-09-019	Clinton	
Projected Start Date:	Projected End Date:	
03/09/2011	09/30/2013	
Benefit Type:	Completed Activity Actual I	End Date:
Area ()		
National Objective:	Responsible Organization:	
N/A	Clinton, City of	
Overall	Oct 1 thrus Doc 21, 2012	To Date
Overall	Oct 1 thru Dec 31, 2012	TO Date
Total Projected Budget from All Sources	Ν/Δ	\$13 000 00
Total Projected Budget from All Sources	N/A	\$13,900.00 \$13,000.00
Total Budget	\$13,900.00	\$13,900.00
Total Budget Total Obligated	\$13,900.00 \$0.00	\$13,900.00 \$13,900.00
Total Budget Total Obligated Total Funds Drawdown	\$13,900.00 \$0.00 \$0.00	\$13,900.00 \$13,900.00 \$505.00
Total Budget Total Obligated Total Funds Drawdown Program Funds Drawdown	\$13,900.00 \$0.00 \$0.00 \$0.00	\$13,900.00 \$13,900.00 \$505.00 \$505.00
Total Budget Total Obligated Total Funds Drawdown Program Funds Drawdown Program Income Drawdown	\$13,900.00 \$0.00 \$0.00 \$0.00 \$0.00 \$0.00	\$13,900.00 \$13,900.00 \$505.00 \$505.00 \$0.00
Total Budget Total Obligated Total Funds Drawdown Program Funds Drawdown	\$13,900.00 \$0.00 \$0.00 \$0.00	\$13,900.00 \$13,900.00 \$505.00 \$505.00
Total Budget Total Obligated Total Funds Drawdown Program Funds Drawdown Program Income Drawdown	\$13,900.00 \$0.00 \$0.00 \$0.00 \$0.00 \$0.00	\$13,900.00 \$13,900.00 \$505.00 \$505.00 \$0.00
Total Budget Total Obligated Total Funds Drawdown Program Funds Drawdown Program Income Drawdown Program Income Received	\$13,900.00 \$0.00 \$0.00 \$0.00 \$0.00 \$0.00 \$0.00	\$13,900.00 \$13,900.00 \$505.00 \$505.00 \$0.00 \$0.00

Activity Description:

Grant Admin

Location Description:

West Central Indiana Economic Development District, INC. 1718 Wabash Ave, Terre Haute, IN

Activity Progress Narrative:

Grant Administration is still ongoing.

Accomplishments Performance Measures

No Accomplishments Performance Measures found.

Beneficiaries Performance Measures



No Other Match Funding Sources Found

Other Funding Sources

No Other Funding Sources Found Total Other Funding Sources



DR1B-ST-09-019B

Activity Status:

Under Way

09/30/2013

Clinton, City of

Clinton

Project Title:

Projected End Date:

Responsible Organization:

Completed Activity Actual End Date:

storm water

Activitiy Category:

Construction/reconstruction of water/sewer lines or systems

Project Number:

DR1B-09-019

Projected Start Date:

03/08/2011

Benefit Type: Area ()

National Objective: Low/Mod

Overall	Oct 1 thru Dec 31, 2012	To Date
Total Projected Budget from All Sources	N/A	\$486,812.00
Total Budget	\$486,812.00	\$486,812.00
Total Obligated	\$137,317.00	\$486,812.00
Total Funds Drawdown	\$30,000.00	\$379,495.00
Program Funds Drawdown	\$30,000.00	\$379,495.00
Program Income Drawdown	\$0.00	\$0.00
Program Income Received	\$0.00	\$0.00
Total Funds Expended	\$30,000.00	\$379,495.00
Clinton, City of	\$30,000.00	\$379,495.00
Match Contributed	\$0.00	\$0.00

Activity Description:

The City of Clinton will use grant funds to make storm water improvements on 10 acres around Feather Creek. The project will include widening sections of the creek, clearing and grubbing from bank to bank including debris removal, excavation of portions of the creek&rsquos slopes, installation of drainage structures, gabion basket additions, and the installation of granular bedding and riprap.

Location Description:

Feather Creek, Clinton, Indiana

Activity Progress Narrative:

Construction on Feather Creek began November 2012 with the sewer line relocation portion. Clearing and grubbing is complete. To date the project is 29% complete and construction is approximately 45% ahead of schedule.

Accomplishments Performance Measures

	This Report Period	Cumulative Actual Total / Expected
	Total	Total
# of Linear feet of Public Improvement	0	0/3300
Activity funds eligible for DREF (Ike	0	0/227171



Beneficiaries Performance Measures

No Beneficiaries Performance Measures found.

Activity Locations

No Activity Locations found.

Other Funding Sources Budgeted - Detail

No Other Match Funding Sources Found

Other Funding Sources No Other Funding Sources Found Total Other Funding Sources





DR1FA-09-001 Emergency Flood Assistance

Activitiy Category:	Activity Status:	
Public services	Under Way	
Project Number:	Project Title:	
DR1FA-09-001	Emergency Flood Assistance	
Projected Start Date:	Projected End Date:	
06/08/2008	12/31/2009	
Benefit Type: Direct(Person)	Completed Activity Actual E	nd Date:
National Objective:	Responsible Organization:	
Urgent Need	Indiana Housing and Community I	Development Authority
Overall	Indiana Housing and Community I Oct 1 thru Dec 31, 2012	Development Authority To Date
-		
Overall	Oct 1 thru Dec 31, 2012	To Date
Overall Total Projected Budget from All Sources	Oct 1 thru Dec 31, 2012 N/A	To Date \$823,405.85
Overall Total Projected Budget from All Sources Total Budget	Oct 1 thru Dec 31, 2012 N/A \$823,405.85	To Date \$823,405.85 \$823,405.85
Overall Total Projected Budget from All Sources Total Budget Total Obligated	Oct 1 thru Dec 31, 2012 N/A \$823,405.85 \$0.00	To Date \$823,405.85 \$823,405.85 \$823,405.85
Overall Total Projected Budget from All Sources Total Budget Total Obligated Total Funds Drawdown	Oct 1 thru Dec 31, 2012 N/A \$823,405.85 \$0.00 \$0.00	To Date \$823,405.85 \$823,405.85 \$823,405.85 \$821,844.85
Overall Total Projected Budget from All Sources Total Budget Total Obligated Total Funds Drawdown Program Funds Drawdown	Oct 1 thru Dec 31, 2012 N/A \$823,405.85 \$0.00 \$0.00 \$0.00	To Date \$823,405.85 \$823,405.85 \$823,405.85 \$821,844.85 \$821,844.85

Match Contributed	\$0.00	\$0.00

Activity Description:

Emergency flood assistance for the victims of 2 floods.

Location Description:

Indiana

Activity Progress Narrative:

Accomplishments Performance Measures

No Accomplishments Performance Measures found.

Beneficiaries Performance Measures

	Thi	This Report Period		Cumulative Actual Total / Expected		Expected	cted	
	Low	Mod	Total	Low	Mod	Total Lo	w/Mod%	
# of Persons	0	0	0	800/800	200/200	1000/1000	100.00	



No Other Match Funding Sources Found

Other Funding Sources

No Other Funding Sources Found Total Other Funding Sources



DR1HB-009-001A - City of Columbus Administration - City of Columbus

Activitiy Category:	Activity Status:	
Administration	Under Way	
Project Number:	Project Title:	
DR1HB Administration	DR1HB Flood Buyout Administrati	on
Projected Start Date:	Projected End Date:	
06/02/2010	- 12/01/2012	
Benefit Type:	Completed Activity Actual Er	d Date:
()		
National Objective:	Responsible Organization:	
N/A	City of Columbus	
Overall	Oct 1 thru Dec 31, 2012	To Date
Total Projected Budget from All Sources	N/A	\$72,736.20
Total Budget	\$72,736.20	\$72,736.20
Total Obligated	\$0.00	\$72,736.20
Total Funds Drawdown	\$0.00	\$20,875.00
Program Funds Drawdown	\$0.00	\$20,875.00
Program Income Drawdown	\$0.00	\$0.00
Program Income Received	\$0.00	\$0.00
Total Funds Expended	\$0.00	\$16,750.00
City of Columbus	\$0.00	\$16,750.00
Match Contributed	\$0.00	\$0.00

Activity Description:

Local Administration

Location Description:

City of Columbus, Bartholomew County, IN

Activity Progress Narrative:

Working with Legal to get a revised LRCA for this. LUG has requested that closeout process begin (both IHCDA and DHS)

Accomplishments Performance Measures

No Accomplishments Performance Measures found.

Beneficiaries Performance Measures



No Other Match Funding Sources Found

Other Funding Sources

No Other Funding Sources Found Total Other Funding Sources



DR1HB-009-001B - City of Columbus Homeowner Buy Out - City of Columbus

Activitiy Category:	Activity Status:		
Acquisition - buyout of residential properties	Under Way		
Project Number:	Project Title:		
DR1HB Projects	Buyout of Residential Properties	3	
Projected Start Date:	Projected End Date:		
06/02/2010	12/01/2012		
Benefit Type: Direct(HouseHold)	Completed Activity Actual End Date:		
National Objective:	Responsible Organization:		
Low/Mod	City of Columbus		
Overall	Oct 1 thru Dec 31, 2012	To Date	
Total Projected Budget from All Sources	N/A	\$1,381,987.80	
Total Budget	\$1,381,987.80	\$1,381,987.80	
Total Obligated	\$0.00	\$1,381,987.80	
Total Funds Drawdown	\$0.00	\$793,214.29	
Program Funds Drawdown	\$0.00	\$793,214.29	
Program Income Drawdown	\$0.00	\$0.00	
Program Income Received	\$0.00	\$0.00	
Total Funds Expended	\$0.00	\$789,568.02	
City of Columbus	\$0.00	\$789,568.02	

Activity Description:

Match Contributed

Acquisition - buyout of residential properties

Location Description:

City of Columbus, Bartholomew County, IN

Activity Progress Narrative:

Working with Legal to get a revised LRCA for this. LUG has requested that closeout process begin (both IHCDA and DHS)

\$0.00

Accomplishments Performance Measures

No Accomplishments Performance Measures found.

Beneficiaries Performance Measures

No Beneficiaries Performance Measures found.

\$0.00



No Other Match Funding Sources Found

Other Funding Sources

No Other Funding Sources Found Total Other Funding Sources



DR1HB-009-002A Administration - Bartholomew County

Activitiy Category:	Activity Status:	
Administration	Under Way	
Project Number:	Project Title:	
DR1HB Administration	DR1HB Flood Buyout Administra	ition
Projected Start Date:	Projected End Date:	
12/01/2010	12/31/2012	
Benefit Type:	Completed Activity Actual E	Ind Date:
()		
National Objective:	Responsible Organization:	
N/A	Bartholomew County	
Overall	Oct 1 thru Dec 31, 2012	To Date
Total Projected Budget from All Sources	N/A	\$4,502.35
Total Budget	\$0.00	\$4,502.35
Total Obligated	\$0.00	\$4,502.35
Total Funds Drawdown	\$0.00	\$4,502.35
Program Funds Drawdown	\$0.00	\$4,502.35
Program Income Drawdown	\$0.00	\$0.00
Program Income Received	\$0.00	\$0.00
Total Funds Expended	\$0.00	\$0.00
Bartholomew County	\$0.00	\$0.00
Match Contributed	\$0.00	\$0.00

Activity Description:

Local Administration

Location Description:

Bartholomew County, IN

Activity Progress Narrative:

Working with Legal to get a revised LRCA for this. LUG has requested that closeout process begin (both IHCDA and DHS)

Accomplishments Performance Measures

No Accomplishments Performance Measures found.

Beneficiaries Performance Measures



No Other Match Funding Sources Found

Other Funding Sources

No Other Funding Sources Found Total Other Funding Sources



DR1HB-009-002B - Bartholomew County Homeowner Buy Out - Bartholomew County

Activitiy Category:	Activity Status:	
Acquisition - buyout of residential properties	Under Way	
Project Number:	Project Title:	
DR1HB Projects	Buyout of Residential Properties	
Projected Start Date:	Projected End Date:	
12/01/2010	12/31/2012	
Benefit Type: Direct (HouseHold)	Completed Activity Actual I	End Date:
National Objective:	Responsible Organization:	
Low/Mod	Bartholomew County	
Overall	Oct 1 thru Dec 31, 2012	To Date
Total Projected Budget from All Sources	N/A	\$85,544.65
Total Budget	\$0.00	\$85,544.65
Total Obligated	\$0.00	\$85,544.65
Total Funds Drawdown	\$0.00	\$32,104.96
Program Funds Drawdown	\$0.00	\$32,104.96
Program Income Drawdown	\$0.00	\$0.00
Program Income Received	\$0.00	\$0.00
Total Funds Expended	\$0.00	\$0.00
Bartholomew County	\$0.00	\$0.00
Match Contributed	\$0.00	\$0.00

Activity Description:

Acquisition - buyout of residential properties

Location Description:

Bartholomew County, IN

Activity Progress Narrative:

Working with Legal to get a revised LRCA for this. LUG has requested that closeout process begin (both IHCDA and DHS)

Accomplishments Performance Measures

No Accomplishments Performance Measures found.

Beneficiaries Performance Measures



No Other Match Funding Sources Found

Other Funding Sources

No Other Funding Sources Found Total Other Funding Sources



DR1HB-009-003A - Brown County Administration - Brown County

Activitiy Category:	Activity Status:		
Administration	Under Way		
Project Number:	Project Title:		
DR1HB Administration	DR1HB Flood Buyout Administration		
Projected Start Date:	Projected End Date:		
11/01/2010	12/31/2012		
Benefit Type:	Completed Activity Actual I	End Date:	
()			
National Objective:	Responsible Organization:		
N/A	Brown County		
Overall	Oct 1 thru Dec 31, 2012	To Date	
Overall Total Projected Budget from All Sources	Oct 1 thru Dec 31, 2012 N/A	To Date \$31,187.75	
	· ·		
Total Projected Budget from All Sources	N/A	\$31,187.75	
Total Projected Budget from All Sources Total Budget	N/A \$31,187.75	\$31,187.75 \$31,187.75	
Total Projected Budget from All Sources Total Budget Total Obligated	N/A \$31,187.75 \$0.00	\$31,187.75 \$31,187.75 \$31,187.75	
Total Projected Budget from All Sources Total Budget Total Obligated Total Funds Drawdown	N/A \$31,187.75 \$0.00 \$0.00	\$31,187.75 \$31,187.75 \$31,187.75 \$20,925.00	
Total Projected Budget from All Sources Total Budget Total Obligated Total Funds Drawdown Program Funds Drawdown	N/A \$31,187.75 \$0.00 \$0.00 \$0.00	\$31,187.75 \$31,187.75 \$31,187.75 \$20,925.00 \$20,925.00	
Total Projected Budget from All Sources Total Budget Total Obligated Total Funds Drawdown Program Funds Drawdown Program Income Drawdown	N/A \$31,187.75 \$0.00 \$0.00 \$0.00 \$0.00	\$31,187.75 \$31,187.75 \$31,187.75 \$20,925.00 \$20,925.00 \$0.00	
Total Projected Budget from All Sources Total Budget Total Obligated Total Funds Drawdown Program Funds Drawdown Program Income Drawdown Program Income Received	N/A \$31,187.75 \$0.00 \$0.00 \$0.00 \$0.00 \$0.00	\$31,187.75 \$31,187.75 \$31,187.75 \$20,925.00 \$20,925.00 \$0.00 \$0.00	

Activity Description:

Local administration funds

Location Description:

Brown County, IN

Activity Progress Narrative:

The Final Five Offers (Fernhaber - 1 (accepted), Benson - 2 (awaiting response) and Smith -2 (awaiting response)) were made. Closings were held for Hizer 7 and Poore/APT -1. Griffith- 1 will close early next quarter, and Baker -2 will also likely close early next quarter.

Accomplishments Performance Measures

No Accomplishments Performance Measures found.

Beneficiaries Performance Measures



No Other Match Funding Sources Found

Other Funding Sources

No Other Funding Sources Found Total Other Funding Sources



DR1HB-009-003B - Brown County Homeowner Buy Out - Brown County

Activitiy Category:	Activity Status:		
Acquisition - buyout of residential properties	Under Way		
Project Number:	Project Title:		
DR1HB Projects	Buyout of Residential Properties		
Projected Start Date:	Projected End Date:		
11/01/2010	12/31/2012		
Benefit Type: Direct (HouseHold)	Completed Activity Actual End Date:		
National Objective:	Responsible Organization:		
Low/Mod	Brown County		
Overall	Oct 1 thru Dec 31, 2012	To Date	
Overall Total Projected Budget from All Sources	Oct 1 thru Dec 31, 2012 N/A	To Date \$592,567.25	
Total Projected Budget from All Sources	N/A	\$592,567.25	
Total Projected Budget from All Sources Total Budget	N/A \$592,567.25	\$592,567.25 \$592,567.25	
Total Projected Budget from All Sources Total Budget Total Obligated	N/A \$592,567.25 \$0.00	\$592,567.25 \$592,567.25 \$592,567.25	
Total Projected Budget from All Sources Total Budget Total Obligated Total Funds Drawdown	N/A \$592,567.25 \$0.00 \$173,489.57	\$592,567.25 \$592,567.25 \$592,567.25 \$455,230.39	
Total Projected Budget from All Sources Total Budget Total Obligated Total Funds Drawdown Program Funds Drawdown	N/A \$592,567.25 \$0.00 \$173,489.57 \$173,489.57	\$592,567.25 \$592,567.25 \$592,567.25 \$455,230.39 \$455,230.39	
Total Projected Budget from All Sources Total Budget Total Obligated Total Funds Drawdown Program Funds Drawdown Program Income Drawdown	N/A \$592,567.25 \$0.00 \$173,489.57 \$173,489.57 \$0.00	\$592,567.25 \$592,567.25 \$592,567.25 \$455,230.39 \$455,230.39 \$0.00	
Total Projected Budget from All Sources Total Budget Total Obligated Total Funds Drawdown Program Funds Drawdown Program Income Drawdown Program Income Received	N/A \$592,567.25 \$0.00 \$173,489.57 \$173,489.57 \$0.00 \$0.00	\$592,567.25 \$592,567.25 \$592,567.25 \$455,230.39 \$455,230.39 \$0.00 \$0.00	

Activity Description:

Acquisition - buyout of residential properties

Location Description:

Brwon County, IN

Activity Progress Narrative:

This quarter Hizer-7 propeties closed where the owner had income below 80% AMI. In previous quarters 14 properties were acquired from households with incomes below 80% AMI. (Downing - 5, Taylor, Fox, Carter, Roach, Johnson, Hobson, Yeley - 2, Green, Wilson, Jacobs, Ridge)

Accomplishments Performance Measures

No Accomplishments Performance Measures found.

Beneficiaries Performance Measures



No Other Match Funding Sources Found

Other Funding Sources

No Other Funding Sources Found Total Other Funding Sources



DR1HB-009-004A - Brown County Administration - Brown County

Activitiy Category:	Activity Status:		
Administration	Under Way		
Project Number:	Project Title:		
DR1HB Administration	DR1HB Flood Buyout Administration		
Projected Start Date:	Projected End Date:	Projected End Date:	
11/01/2010	12/31/2012		
Benefit Type:	Completed Activity Actual I	End Date:	
()			
National Objective:	Responsible Organization:		
N/A	Brown County		
Overall	Oct 1 thru Dec 31 2012	To Date	
Overall Total Projected Budget from All Sources	Oct 1 thru Dec 31, 2012 N/A	To Date \$4,306.10	
Total Projected Budget from All Sources	N/A	\$4,306.10	
Total Projected Budget from All Sources Total Budget	N/A \$4,306.10	\$4,306.10 \$4,306.10	
Total Projected Budget from All Sources Total Budget Total Obligated	N/A \$4,306.10 \$0.00	\$4,306.10 \$4,306.10 \$4,306.10	
Total Projected Budget from All Sources Total Budget Total Obligated Total Funds Drawdown	N/A \$4,306.10 \$0.00 \$0.00	\$4,306.10 \$4,306.10 \$4,306.10 \$3,600.00	
Total Projected Budget from All Sources Total Budget Total Obligated Total Funds Drawdown Program Funds Drawdown	N/A \$4,306.10 \$0.00 \$0.00 \$0.00	\$4,306.10 \$4,306.10 \$4,306.10 \$3,600.00 \$3,600.00	
Total Projected Budget from All Sources Total Budget Total Obligated Total Funds Drawdown Program Funds Drawdown Program Income Drawdown	N/A \$4,306.10 \$0.00 \$0.00 \$0.00 \$0.00	\$4,306.10 \$4,306.10 \$4,306.10 \$3,600.00 \$3,600.00 \$0.00	
Total Projected Budget from All Sources Total Budget Total Obligated Total Funds Drawdown Program Funds Drawdown Program Income Drawdown Program Income Received	N/A \$4,306.10 \$0.00 \$0.00 \$0.00 \$0.00 \$0.00	\$4,306.10 \$4,306.10 \$3,600.00 \$3,600.00 \$0.00 \$0.00	
Total Projected Budget from All Sources Total Budget Total Obligated Total Funds Drawdown Program Funds Drawdown Program Income Drawdown Program Income Received Total Funds Expended	N/A \$4,306.10 \$0.00 \$0.00 \$0.00 \$0.00 \$0.00 \$0.00	\$4,306.10 \$4,306.10 \$3,600.00 \$3,600.00 \$0.00 \$0.00 \$3,600.00	

Activity Description:

Local Administration

Location Description:

Brown County, IN

Activity Progress Narrative:

The final 3 properties closed this quarter.

Accomplishments Performance Measures

No Accomplishments Performance Measures found.

Beneficiaries Performance Measures



No Other Match Funding Sources Found

Other Funding Sources

No Other Funding Sources Found Total Other Funding Sources



DR1HB-009-004B - Brown County Homeowner Buyout - Brown County

Activitiy Category:	Activity Status:		
Acquisition - buyout of residential properties	Under Way		
Project Number:	Project Title:		
DR1HB Projects	Buyout of Residential Properties		
Projected Start Date:	Projected End Date:	Projected End Date:	
11/01/2010	12/31/2012		
Benefit Type: Direct(HouseHold)	Completed Activity Actual End Date:		
National Objective:	Responsible Organization:		
Low/Mod	Brown County		
Overall	Oct 1 thru Dec 31, 2012	To Date	
Total Projected Budget from All Sources	N/A	\$81,815.90	
Total Budget	\$81,815.90	\$81,815.90	
Total Obligated	\$0.00	\$81,815.90	
Total Funds Drawdown	\$0.00	\$53,872.11	
Program Funds Drawdown	\$0.00	\$53,872.11	
Program Income Drawdown	\$0.00	\$0.00	
Program Income Received	\$0.00	\$0.00	
Total Funds Expended	\$0.00	\$0.00	
Brown County	\$0.00	\$0.00	

Activity Description:

Match Contributed

Acquisition - buyout of residential properties

Location Description:

Brwon County

Activity Progress Narrative:

In this quarter there were 3 acquisitions. Demolition bid documents will be prepared with anticipated review to occur next quarter.

\$0.00

Accomplishments Performance Measures

	This Report Period	Cumulative Actual Total / Expected
	Total	Total
# of Properties	0	0/7
	This Report Period	Cumulative Actual Total / Expected
	Total	Total
# of Housing Units	0	0/7
# of Singlefamily Units	0	0/7

\$0.00



Beneficiaries Performance Measures

No Beneficiaries Performance Measures found.

Activity Locations

No Activity Locations found.

Other Funding Sources Budgeted - Detail

No Other Match Funding Sources Found

Other Funding Sources No Other Funding Sources Found Total Other Funding Sources





DR1HB-009-005A - City of Franklin Administration - City of Franklin

Activitiy Category:	Activity Status:		
Administration	Under Way		
Project Number:	Project Title:		
DR1HB Administration	DR1HB Flood Buyout Administration		
Projected Start Date:	Projected End Date:		
03/10/2010	07/22/2012		
Benefit Type:	Completed Activity Actual Er	nd Date:	
()			
National Objective:	Responsible Organization:		
N/A	City of Franklin		
Overall	Oct 1 thru Dec 31, 2012	To Date	
Total Projected Budget from All Sources	N/A	\$82,004.85	
Total Budget	\$82,004.85	\$82,004.85	
Total Obligated	\$0.00	\$82,004.85	
Total Funds Drawdown	\$0.00	\$60,291.38	
Program Funds Drawdown	\$0.00	\$60,291.38	
Program Income Drawdown	\$0.00	\$0.00	
Program Income Received	\$0.00	\$0.00	
Total Funds Expended	\$0.00	\$31,514.80	
City of Franklin	\$0.00	\$31,514.80	
Match Contributed	\$0.00	\$0.00	

Activity Description:

Local administration

Location Description:

City of Franklin, Johnson County, IN

Activity Progress Narrative:

Staff continued to try to work on securing purchase agreements, obtaining clear title, and vacated five (5) alleys to return to open space within the 4th quarter of 2012.

Accomplishments Performance Measures

No Accomplishments Performance Measures found.

Beneficiaries Performance Measures



No Other Match Funding Sources Found

Other Funding Sources

No Other Funding Sources Found Total Other Funding Sources





DR1HB-009-005B - City of Franklin Homeowner Buy Out - City of Franklin

Activitiy Category: Acquisition - buyout of residential properties Project Number: DR1HB Projects Projected Start Date:

03/10/2010

Benefit Type: Direct (HouseHold)

National Objective: Low/Mod

Activity Status: Under Way Project Title: Buyout of Residential Properties Projected End Date: 07/22/2012

Completed Activity Actual End Date:

Responsible Organization:

City of Franklin

Overall	Oct 1 thru Dec 31, 2012	To Date
Total Projected Budget from All Sources	N/A	\$1,558,092.15
Total Budget	\$1,558,092.15	\$1,558,092.15
Total Obligated	\$0.00	\$1,558,092.15
Total Funds Drawdown	\$3,448.12	\$917,219.55
Program Funds Drawdown	\$3,448.12	\$917,219.55
Program Income Drawdown	\$0.00	\$0.00
Program Income Received	\$0.00	\$0.00
Total Funds Expended	\$0.00	\$878,569.34
City of Franklin	\$0.00	\$878,569.34
Match Contributed	\$0.00	\$0.00

Activity Description:

Acquisition - buyout of residential properties

Location Description:

City of Franklin, Johnson County, IN

Activity Progress Narrative:

No acquisitions during this quarter. Staff continued to try to work on securing purchase agreements, obtaining clear title of the five remaining properties in the 4th quarter of 2012.

Accomplishments Performance Measures

	This Report Period	Cumulative Actual Total / Expected
	Total	Total
# of Properties	0	4/72
# of Parcels acquired voluntarily	0	4/72
	This Report Period	Cumulative Actual Total / Expected
	Total	Total
# of Housing Units	0	4/72
	171	
	171	



0

4/72

Beneficiaries Performance Measures

	Th	This Report Period		Cumulative Actual Total / Expe		xpected	ected	
	Low	Mod	Total	Low	Mod	Total Lo	w/Mod%	
# of Households	0	0	0	0/20	4/52	4/72	100.00	
# Owner Households	0	0	0	0/20	4/52	4/72	100.00	

Activity Locations

No Activity Locations found.

Other Funding Sources Budgeted - Detail

No Other Match Funding Sources Found

Other Funding Sources

No Other Funding Sources Found Total Other Funding Sources





DR1HB-009-006A - Johnson County Administration - Johnson County

Activitiy Category:	Activity Status:		
Administration	Under Way		
Project Number:	Project Title:		
DR1HB Administration	DR1HB Flood Buyout Administration		
Projected Start Date:	Projected End Date:		
05/24/2010	12/31/2011		
Benefit Type:	Completed Activity Actual End Date:		
National Objective:	Responsible Organization:		
N/A	Johnson County		
Overall	Oct 1 thru Dec 31, 2012	To Date	
Total Projected Budget from All Sources	N/A	\$57,467.10	
Total Budget	\$57,467.10	\$57,467.10	
Total Obligated	\$0.00	\$57,467.10	
Total Funds Drawdown	\$0.00	\$93.75	
Program Funds Drawdown	\$0.00	\$93.75	
Program Income Drawdown	\$0.00	\$0.00	
Program Income Received	\$0.00	\$0.00	
Total Funds Expended	\$0.00	\$93.75	
Johnson County	\$0.00	\$93.75	
Match Contributed	\$0.00	\$0.00	

Activity Description:

Local Administration

Location Description:

Johnson County

Activity Progress Narrative:

Recipient is working on purchase agreements for remaining households

Accomplishments Performance Measures

No Accomplishments Performance Measures found.

Beneficiaries Performance Measures



No Other Match Funding Sources Found

Other Funding Sources

No Other Funding Sources Found Total Other Funding Sources



DR1HB-009-006B - Johnson County Homeowner Buyout - Johnson County

Activity Status:

Buyout of Residential Properties

Responsible Organization:

Completed Activity Actual End Date:

Projected End Date:

Under Way Project Title:

12/31/2011

Johnson County

Activitiy Category:
Acquisition - buyout of residential properties
Project Number:
DR1HB Projects
Projected Start Date:
05/24/2010
Benefit Type: Direct (HouseHold)

National Objective: Low/Mod

Overall	Oct 1 thru Dec 31, 2012	To Date
Total Projected Budget from All Sources	N/A	\$1,091,874.90
Total Budget	\$1,091,874.90	\$1,091,874.90
Total Obligated	\$0.00	\$1,091,874.90
Total Funds Drawdown	\$34,000.00	\$1,031,250.98
Program Funds Drawdown	\$34,000.00	\$1,031,250.98
Program Income Drawdown	\$0.00	\$0.00
Program Income Received	\$0.00	\$0.00
Total Funds Expended	\$0.00	\$577,540.98
Johnson County	\$0.00	\$577,540.98
Match Contributed	\$0.00	\$0.00

Activity Description:

Acquisition - buyout of residential properties

Location Description:

Johnson County

Activity Progress Narrative:

No acquisitions this quarter. Assessing taxes and also continue to prepare offers to purchase to remaining households.

Accomplishments Performance Measures

No Accomplishments Performance Measures found.

Beneficiaries Performance Measures



No Other Match Funding Sources Found

Other Funding Sources

No Other Funding Sources Found Total Other Funding Sources





DR1HB-009-009A - Morgan County Administration - Morgan County

Activitiy Category:	Activity Status:	
Administration	Under Way	
Project Number:	Project Title:	
DR1HB Administration	DR1HB Flood Buyout Administration	
Projected Start Date:	Projected End Date:	
03/10/2008	12/01/2012	
Benefit Type:	Completed Activity Actual End Date:	
()		
National Objective:	Responsible Organization:	
N/A	Morgan County	
Overall	Oct 1 thru Dec 31, 2012	To Date
Overall Total Projected Budget from All Sources	Oct 1 thru Dec 31, 2012 N/A	To Date \$50,483.45
Total Projected Budget from All Sources	N/A	\$50,483.45
Total Projected Budget from All Sources Total Budget	N/A \$50,483.45	\$50,483.45 \$50,483.45
Total Projected Budget from All Sources Total Budget Total Obligated	N/A \$50,483.45 \$0.00	\$50,483.45 \$50,483.45 \$50,483.45
Total Projected Budget from All Sources Total Budget Total Obligated Total Funds Drawdown	N/A \$50,483.45 \$0.00 \$0.00	\$50,483.45 \$50,483.45 \$50,483.45 \$1,033.22
Total Projected Budget from All Sources Total Budget Total Obligated Total Funds Drawdown Program Funds Drawdown	N/A \$50,483.45 \$0.00 \$0.00 \$0.00	\$50,483.45 \$50,483.45 \$50,483.45 \$1,033.22 \$1,033.22
Total Projected Budget from All Sources Total Budget Total Obligated Total Funds Drawdown Program Funds Drawdown Program Income Drawdown	N/A \$50,483.45 \$0.00 \$0.00 \$0.00 \$0.00	\$50,483.45 \$50,483.45 \$50,483.45 \$1,033.22 \$1,033.22 \$0.00
Total Projected Budget from All Sources Total Budget Total Obligated Total Funds Drawdown Program Funds Drawdown Program Income Drawdown Program Income Received	N/A \$50,483.45 \$0.00 \$0.00 \$0.00 \$0.00 \$0.00	\$50,483.45 \$50,483.45 \$50,483.45 \$1,033.22 \$1,033.22 \$0.00 \$0.00

Activity Description:

Local Administration

Location Description:

Morgan County, IN

Activity Progress Narrative:

No admin costs to report this quarter. Working on completing demolitions on last few homes and moving towards closeout.

Accomplishments Performance Measures

	This Report Period	Cumulative Actual Total / Expected
	Total	Total
# of Properties	0	0/0



Beneficiaries Performance Measures

No Beneficiaries Performance Measures found.

Activity Locations

No Activity Locations found.

Other Funding Sources Budgeted - Detail

No Other Match Funding Sources Found

Other Funding Sources No Other Funding Sources Found Total Other Funding Sources



DR1HB-009-009B - Morgan County Homeowner Buy Out - Morgan County

Activitiy Category:
Acquisition - buyout of residential properties
Project Number:
DR1HB Projects
Projected Start Date:
03/10/2008
Benefit Type: Direct (HouseHold)
National Objective:
Low/Mod

Activity Status: Under Way Project Title: Buyout of Residential Properties Projected End Date: 12/01/2012 Completed Activity Actual End Date:

Responsible Organization:

Morgan County

Overall	Oct 1 thru Dec 31, 2012	To Date
Total Projected Budget from All Sources	N/A	\$959,185.55
Total Budget	\$959,185.55	\$959,185.55
Total Obligated	\$0.00	\$959,185.55
Total Funds Drawdown	\$0.00	\$594,647.56
Program Funds Drawdown	\$0.00	\$594,647.56
Program Income Drawdown	\$0.00	\$0.00
Program Income Received	\$0.00	\$0.00
Total Funds Expended	\$0.00	\$492,572.80
Morgan County	\$0.00	\$492,572.80
Match Contributed	\$0.00	\$0.00

Activity Description:

Acquisition - buyout of residential properties

Location Description:

Morgan County

Activity Progress Narrative:

During this quarter zero acquisitions were made&hellip Continues to work through mangaging demolition process for previous acquisitions.

Accomplishments Performance Measures

	This Report Period	Cumulative Actual Total / Expected
	Total	Total
# of Properties	0	0/23



Beneficiaries Performance Measures

No Beneficiaries Performance Measures found.

Activity Locations

No Activity Locations found.

Other Funding Sources Budgeted - Detail

No Other Match Funding Sources Found

Other Funding Sources No Other Funding Sources Found Total Other Funding Sources



DR1HB-009-010A - Morgan County - Waverly Administration - Morgan County - Waverly

Activitiy Category:	Activity Status:	
Administration	Under Way	
Project Number:	Project Title:	
DR1HB Administration	DR1HB Flood Buyout Administra	ation
Projected Start Date:	Projected End Date:	
03/03/2011	12/01/2012	
Benefit Type:	Completed Activity Actual End Date:	
National Objective:	Responsible Organization:	
N/A	Morgan County	
Overall	Oct 1 thru Dec 31, 2012	To Date
Total Projected Budget from All Sources	N/A	\$21,637.35
Total Budget	\$0.00	\$21,637.35
Total Obligated	\$0.00	\$21,637.35
Total Funds Drawdown	\$0.00	\$0.00
Program Funds Drawdown	\$0.00	\$0.00
Program Income Drawdown	\$0.00	\$0.00
Program Income Received	\$0.00	\$0.00
Total Funds Expended	\$0.00	\$0.00
Morgan County	\$0.00	\$0.00
Match Contributed	\$0.00	\$0.00

Activity Description:

Local Administration

Location Description:

Old Town of Waverly, Morgan County, IN

Activity Progress Narrative:

No admin costs to report this quarter.

Accomplishments Performance Measures

No Accomplishments Performance Measures found.

Beneficiaries Performance Measures



No Other Match Funding Sources Found

Other Funding Sources

No Other Funding Sources Found Total Other Funding Sources



DR1HB-009-010B - Morgan County - Waverly Homeowner Buyout - Morgan County - Waverly

Activitiy Category:	Activity Status:	
Acquisition - buyout of residential properties	Under Way	
Project Number:	Project Title:	
DR1HB Projects	Buyout of Residential Properties	
Projected Start Date:	Projected End Date:	
03/03/2011	12/01/2012	
Benefit Type: Direct(HouseHold)	Completed Activity Actual End Date:	
National Objective:	Responsible Organization:	
Low/Mod	Morgan County	
Overall	Oct 1 thru Dec 31, 2012	To Date
Total Projected Budget from All Sources	N/A	\$411,109.65
Total Budget	\$0.00	\$411,109.65
Total Obligated	\$0.00	\$411,109.65
Total Funds Drawdown	\$0.00	\$170,597.06
Program Funds Drawdown	\$0.00	\$170,597.06
Program Income Drawdown	\$0.00	\$0.00
Program Income Received	\$0.00	\$0.00
		AA AA
Total Funds Expended	\$0.00	\$0.00
Norgan County	\$0.00 \$0.00	\$0.00 \$0.00

Activity Description:

Acquisition - buyout of residential properties

Location Description:

Old Town of Waverly, Morgan County, IN

Activity Progress Narrative:

During this quarter zero acquisitions were made&hellip Continues to work through mangaging demolition process for previous acquisitions.

Accomplishments Performance Measures

No Accomplishments Performance Measures found.

Beneficiaries Performance Measures



No Other Match Funding Sources Found

Other Funding Sources

No Other Funding Sources Found Total Other Funding Sources



DR1HB-009-012A - Morgan - Henderson **Administraton - Morgan - Henderson**

Activitiy Category:	Activity Status:
Administration	Under Way
Project Number:	Project Title:
DR1HB Administration	DR1HB Flood Buyout Administration
Projected Start Date:	Projected End Date:
01/18/2011	12/31/2011
Benefit Type:	Completed Activity Actual End Date:
()	
National Objective:	Responsible Organization:
N/A	The Board of Commissioners of the County of Morgan

Overall

Overall	Oct 1 thru Dec 31, 2012	To Date
Total Projected Budget from All Sources	N/A	\$3,043.70
Total Budget	\$3,043.70	\$3,043.70
Total Obligated	\$0.00	\$3,043.70
Total Funds Drawdown	\$0.00	\$517.97
Program Funds Drawdown	\$0.00	\$517.97
Program Income Drawdown	\$0.00	\$0.00
Program Income Received	\$0.00	\$0.00
Total Funds Expended	\$0.00	\$0.00
The Board of Commissioners of the County of Morgan	\$0.00	\$0.00
Match Contributed	\$0.00	\$0.00

Activity Description:

Local Administration

Location Description:

Morgan county, IN

Activity Progress Narrative:

No admin costs to report this quarter, but funds were expended for legal fees associated with closings from previous quarter.

Accomplishments Performance Measures

No Accomplishments Performance Measures found.

Beneficiaries Performance Measures



No Other Match Funding Sources Found

Other Funding Sources

No Other Funding Sources Found Total Other Funding Sources



DR1HB-009-012B - Morgan - Henderson Homeowner Buyout - Morgan-Henderson

Activitiy Category:
Acquisition - buyout of residential properties
Project Number:
DR1HB Projects
Projected Start Date:
01/18/2011
Benefit Type: Direct(HouseHold)
National Objective:
Low/Mod

Activity Status: Under Way Project Title: Buyout of Residential Properties Projected End Date: 12/31/2011 Completed Activity Actual End Date:

Responsible Organization:

The Board of Commissioners of the County of Morgan

Overall	Oct 1 thru Dec 31, 2012	To Date
Total Projected Budget from All Sources	N/A	\$57,830.30
Total Budget	\$57,830.30	\$57,830.30
Total Obligated	\$0.00	\$57,830.30
Total Funds Drawdown	\$0.00	\$39,496.82
Program Funds Drawdown	\$0.00	\$39,496.82
Program Income Drawdown	\$0.00	\$0.00
Program Income Received	\$0.00	\$0.00
Total Funds Expended	\$0.00	\$0.00
The Board of Commissioners of the County of Morgan	\$0.00	\$0.00
Match Contributed	\$0.00	\$0.00

Activity Description:

Acquisition - buyout of residential properties

Location Description:

Morgan County, IN

Activity Progress Narrative:

During this quarter zero acquisitions were made&hellip Continues to work through mangaging demolition process for previous acquisitions.

Accomplishments Performance Measures

No Accomplishments Performance Measures found.

Beneficiaries Performance Measures



No Other Match Funding Sources Found

Other Funding Sources

No Other Funding Sources Found Total Other Funding Sources



DR1HB-009-013A - Town of Spencer Administration - Town of Spencer

Activitiy Category:	Activity Status:	
Administration	Under Way	
Project Number:	Project Title:	
DR1HB Administration	DR1HB Flood Buyout Administration	
Projected Start Date:	Projected End Date:	
03/21/2011	04/01/2013	
Benefit Type:	• • • • • = • • •	
()	Completed Activity Actual End Date:	
National Objective:	Responsible Organization:	
N/A	Town of Spencer	
Overall	Oct 1 thru Dec 31, 2012	To Date
Total Projected Budget from All Sources	N/A	\$17,685.50
Total Budget	\$0.00	\$17,685.50
Total Obligated	\$0.00	\$17,685.50
Total Funds Drawdown	\$7,500.00	\$7,500.00
Program Funds Drawdown	\$7,500.00	\$7,500.00
Program Income Drawdown	\$0.00	\$0.00
Program Income Received	\$0.00	\$0.00
Total Funds Expended	\$0.00	\$0.00
Town of Spencer	\$0.00	\$0.00
Match Contributed	\$0.00	\$0.00

Activity Description:

Local Administration

Location Description:

Town of Spencer, Owen County, IN

Activity Progress Narrative:

19 offers were made and 17 were accepted 15 closed this quarter and 2 will close early next quarter. Demolition bid specs are being assembled at this time.

Accomplishments Performance Measures

No Accomplishments Performance Measures found.

Beneficiaries Performance Measures



No Other Match Funding Sources Found

Other Funding Sources

No Other Funding Sources Found Total Other Funding Sources



DR1HB-009-013B - Town of Spencer Homeowner Buy Out - Town of Spencer

Activitiy Category:	Activity Status:	
Acquisition - buyout of residential properties	Under Way	
Project Number:	Project Title:	
DR1HB Projects	Buyout of Residential Properties	
Projected Start Date:	Projected End Date:	
03/21/2011	04/01/2013	
Benefit Type:	Completed Activity Actual End Date:	
National Objective:	Responsible Organization:	
Low/Mod	Town of Spencer	
Overall	Oct 1 thru Dec 31, 2012	To Date
Total Projected Budget from All Sources	N/A	\$336,024.50
Total Budget	\$0.00	\$336,024.50
Total Obligated	\$0.00	\$336,024.50
Total Funds Drawdown	\$1,575.00	\$155,552.34
Program Funds Drawdown	\$1,575.00	\$155,552.34
Program Income Drawdown	\$0.00	\$0.00
Program Income Received	\$0.00	\$0.00
Total Funds Expended	\$0.00	\$0.00
Town of Spencer	\$0.00	\$0.00
Match Contributed	\$0.00	\$0.00

Activity Description:

Acquisition - buyout of residential properties

Location Description:

Town of Spencer, Owen County, IN

Activity Progress Narrative:

During this quarter, 15 acquisitions were completed. Demolition bid documents are being prepared. It is anticiapted that these will be published, reviewed, and possibly contracted during the next quarter.

Accomplishments Performance Measures

No Accomplishments Performance Measures found.

Beneficiaries Performance Measures



No Other Match Funding Sources Found

Other Funding Sources

No Other Funding Sources Found Total Other Funding Sources



DR1HB-009-014A - Shelby County Administration - Shelby County

Activitiy Category:	Activity Status:		
Administration	Under Way		
Project Number:	Project Title:		
DR1HB Administration	DR1HB Flood Buyout Administr	DR1HB Flood Buyout Administration	
Projected Start Date:	Projected End Date:		
01/07/2011	12/31/2011		
Benefit Type: ()	Completed Activity Actual	End Date:	
National Objective:	Responsible Organization:		
N/A	The Board of Commissioners of	the County of Shelby	
Overall	Oct 1 thru Dec 31, 2012	To Date	
Total Projected Budget from All Sources	N/A	\$10 569 65	

overall		TO Duto
Total Projected Budget from All Sources	N/A	\$10,569.65
Total Budget	\$10,569.65	\$10,569.65
Total Obligated	\$0.00	\$10,569.65
Total Funds Drawdown	\$0.00	\$0.00
Program Funds Drawdown	\$0.00	\$0.00
Program Income Drawdown	\$0.00	\$0.00
Program Income Received	\$0.00	\$0.00
Total Funds Expended	\$0.00	\$0.00
The Board of Commissioners of the County of Shelby	\$0.00	\$0.00
Match Contributed	\$0.00	\$0.00

Activity Description:

Local Administration

Location Description:

County of Shelby , IN

Activity Progress Narrative:

Anticipate awarding winning bid for and entering into contract for demolition in 4th quarter.

Accomplishments Performance Measures

No Accomplishments Performance Measures found.

Beneficiaries Performance Measures



No Other Match Funding Sources Found

Other Funding Sources

No Other Funding Sources Found Total Other Funding Sources



DR1HB-009-014B - Shelby County Homeowner Buy Out - Shelby County

Activitiy Category:
Acquisition - buyout of residential properties
Project Number:
DR1HB Projects
Projected Start Date:
01/07/2011
Benefit Type: Direct (HouseHold)
National Objective: Low/Mod

Activity Status: Under Way Project Title: Buyout of Residential Properties Projected End Date: 12/31/2011 Completed Activity Actual End Date:

Responsible Organization:

The Board of Commissioners of the County of Shelby

Overall	Oct 1 thru Dec 31, 2012	To Date
Total Projected Budget from All Sources	N/A	\$200,823.35
Total Budget	\$200,823.35	\$200,823.35
Total Obligated	\$0.00	\$200,823.35
Total Funds Drawdown	\$0.00	\$69,685.79
Program Funds Drawdown	\$0.00	\$69,685.79
Program Income Drawdown	\$0.00	\$0.00
Program Income Received	\$0.00	\$0.00
Total Funds Expended	\$0.00	\$0.00
The Board of Commissioners of the County of Shelby	\$0.00	\$0.00
Match Contributed	\$0.00	\$0.00

Activity Description:

Acquisition - buyout of residential properties

Location Description:

County of Shelby , IN

Activity Progress Narrative:

Closeout is all that remains for this project. We are waiting for instructions on how to go about closing out this grant.

Accomplishments Performance Measures

No Accomplishments Performance Measures found.

Beneficiaries Performance Measures



No Other Match Funding Sources Found

Other Funding Sources

No Other Funding Sources Found Total Other Funding Sources



DR1HB-009-016A - Vigo County **Administration - Vigo County**

\$0.00

\$0.00

\$0.00

Activitiy Category:	Activity Status:	
Administration	Under Way	
Project Number:	Project Title:	
DR1HB Administration	DR1HB Flood Buyout Administration	
Projected Start Date:	Projected End Date:	
06/28/2011	07/31/2013	
Benefit Type:	Completed Activity Actual End Date:	
()		
National Objective:	Responsible Organization:	
N/A	Vigo County Board of Commissioners	
Overall	Oct 1 thru Dec 31, 2012	To Date
Total Projected Budget from All Sources	N/A	\$7,721.80
Total Budget	\$7,721.80	\$7,721.80
Total Obligated	\$7,721.80	\$7,721.80
Total Funds Drawdown	\$0.00	\$0.00
Program Funds Drawdown	\$0.00	\$0.00
Program Income Drawdown	\$0.00	\$0.00
Program Income Received	\$0.00	\$0.00

Activity Description:

Total Funds Expended

Vigo County Board of Commissioners

Local Administration

Match Contributed

Location Description:

Vigo County, IN

Activity Progress Narrative:

Two acquisitions this quarter. Still working on purchase offers and/or income verifications for remaining households.

Accomplishments Performance Measures

No Accomplishments Performance Measures found.

Beneficiaries Performance Measures

No Beneficiaries Performance Measures found.

\$0.00

\$0.00

\$0.00



No Other Match Funding Sources Found

Other Funding Sources

No Other Funding Sources Found Total Other Funding Sources



DR1HB-009-016B - Vigo County Homeowner Buy Out - Vigo County

Activitiy Category: Acquisition - buyout of residential properties Project Number: DR1HB Projects Projected Start Date:

06/28/2011

Benefit Type: Direct (HouseHold)

National Objective: Low/Mod

Activity Status: Under Way Project Title: Buyout of Residential Properties Projected End Date: 07/31/2013 Completed Activity Actual End Date:

Responsible Organization:

Vigo County Board of Commissioners

Overall	Oct 1 thru Dec 31, 2012	To Date
Total Projected Budget from All Sources	N/A	\$146,714.20
Total Budget	\$146,714.20	\$146,714.20
Total Obligated	\$146,714.20	\$146,714.20
Total Funds Drawdown	\$2,175.00	\$2,175.00
Program Funds Drawdown	\$2,175.00	\$2,175.00
Program Income Drawdown	\$0.00	\$0.00
Program Income Received	\$0.00	\$0.00
Total Funds Expended	\$0.00	\$0.00
Vigo County Board of Commissioners	\$0.00	\$0.00
Match Contributed	\$0.00	\$0.00

Activity Description:

Acquisition - buyout of residential properties

Location Description:

Vigo County, IN

Activity Progress Narrative:

Two acquisitions this quarter. Still working on purchase offers and/or income verifications for remaining households.

Accomplishments Performance Measures

No Accomplishments Performance Measures found.

Beneficiaries Performance Measures



No Other Match Funding Sources Found

Other Funding Sources

No Other Funding Sources Found Total Other Funding Sources



DR1HB-009-018A - Vigo County **Administration - Vigo County**

Activitiy Category:	Activity Status:	
	•	
Administration	Under Way	
Project Number:	Project Title:	
DR1HB Administration	DR1HB Flood Buyout Administration	
Projected Start Date:	Projected End Date:	
06/28/2011	07/31/2013	
Benefit Type:	Completed Activity Actual End Date:	
()		
National Objective:	Responsible Organization:	
N/A	Vigo County Board of Commissioners	
Overall	Oct 1 thru Dec 31, 2012	To Date
Total Projected Budget from All Sources	N/A	\$18,300
Total Budget	\$18,300.20	\$18,300
Total Obligated	\$18,300,20	\$18,300

Total Budget	\$18,300.20	\$18,300.20
Total Obligated	\$18,300.20	\$18,300.20
Total Funds Drawdown	\$0.00	\$0.00
Program Funds Drawdown	\$0.00	\$0.00
Program Income Drawdown	\$0.00	\$0.00
Program Income Received	\$0.00	\$0.00
Total Funds Expended	\$0.00	\$0.00
Vigo County Board of Commissioners	\$0.00	\$0.00
Match Contributed	\$0.00	\$0.00

Activity Description:

Local Administration

Location Description:

Vigo County, IN

Activity Progress Narrative:

Two acquisitions this quarter. Still working on purchase offers and/or income verifications for remaining households.

Accomplishments Performance Measures

No Accomplishments Performance Measures found.

Beneficiaries Performance Measures

No Beneficiaries Performance Measures found.

To Date

\$18,300.20



No Other Match Funding Sources Found

Other Funding Sources

No Other Funding Sources Found Total Other Funding Sources



DR1HB-009-018B - Vigo County Homeowner Buy Out - Vigo County

Activitiy Category: Acquisition - buyout of residential properties Project Number: DR1HB Projects Projected Start Date:

06/28/2011

Benefit Type: Direct (HouseHold)

National Objective: Low/Mod

Activity Status: Under Way Project Title: Buyout of Residential Properties Projected End Date: 07/31/2013 Completed Activity Actual End Date:

Responsible Organization:

Vigo County Board of Commissioners

Overall	Oct 1 thru Dec 31, 2012	To Date
Total Projected Budget from All Sources	N/A	\$347,703.80
Total Budget	\$347,703.80	\$347,703.80
Total Obligated	\$347,703.80	\$347,703.80
Total Funds Drawdown	\$17,794.42	\$17,794.42
Program Funds Drawdown	\$17,794.42	\$17,794.42
Program Income Drawdown	\$0.00	\$0.00
Program Income Received	\$0.00	\$0.00
Total Funds Expended	\$0.00	\$0.00
Vigo County Board of Commissioners	\$0.00	\$0.00
Match Contributed	\$0.00	\$0.00

Activity Description:

Acquisition - buyout of residential properties

Location Description:

Vigo County, IN

Activity Progress Narrative:

Two acquisitions this quarter. Still working on purchase offers and/or income verifications for remaining households.

Accomplishments Performance Measures

No Accomplishments Performance Measures found.

Beneficiaries Performance Measures



No Other Match Funding Sources Found

Other Funding Sources

No Other Funding Sources Found Total Other Funding Sources





DR1HB-009-021A - Vigo County **Administration - Vigo County**

Activitiy Category:	Activity Status:	
Administration	Under Way	
Project Number:	Project Title:	
DR1HB Administration	DR1HB Flood Buyout Administration	
Projected Start Date:	Projected End Date:	
06/28/2011	07/31/2013	
Benefit Type: ()	Completed Activity Actual End Date:	
National Objective:	Responsible Organization:	
N/A	Vigo County Board of Commissioners	
Overall	Oct 1 thru Dec 31, 2012	To Date
Total Projected Budget from All Sources	N/A	\$4,903.05
Total Budget	\$4,903.05	\$4,903.05
Total Obligated	\$4,903.05	\$4,903.05
Total Funds Drawdown	\$0.00	\$0.00
Program Funds Drawdown	\$0.00	\$0.00

Total Funds Drawdown	\$0.00	\$0.00
Program Funds Drawdown	\$0.00	\$0.00
Program Income Drawdown	\$0.00	\$0.00
Program Income Received	\$0.00	\$0.00
Total Funds Expended	\$0.00	\$0.00
Vigo County Board of Commissioners	\$0.00	\$0.00
Match Contributed	\$0.00	\$0.00

Activity Description:

Local Administration

Location Description:

Vigo County, IN

Activity Progress Narrative:

One acquisition this quarter. Still working on purchase offers and/or income verifications for remaining households.

Accomplishments Performance Measures

No Accomplishments Performance Measures found.

Beneficiaries Performance Measures



No Other Match Funding Sources Found

Other Funding Sources

No Other Funding Sources Found Total Other Funding Sources



DR1HB-009-021B - Vigo County Homeowner Buy Out - Vigo County

Activitiy Category: Acquisition - buyout of residential properties Project Number: DR1HB Projects Projected Start Date: 06/28/2011

Benefit Type: Direct (HouseHold)

National Objective: Low/Mod

Activity Status: Under Way Project Title: Buyout of Residential Properties Projected End Date: 07/31/2013 Completed Activity Actual End Date:

Responsible Organization:

Vigo County Board of Commissioners

Overall	Oct 1 thru Dec 31, 2012	To Date
Total Projected Budget from All Sources	N/A	\$98,157.95
Total Budget	\$98,157.95	\$98,157.95
Total Obligated	\$98,157.95	\$98,157.95
Total Funds Drawdown	\$12,459.25	\$12,459.25
Program Funds Drawdown	\$12,459.25	\$12,459.25
Program Income Drawdown	\$0.00	\$0.00
Program Income Received	\$0.00	\$0.00
Total Funds Expended	\$0.00	\$0.00
Vigo County Board of Commissioners	\$0.00	\$0.00
Match Contributed	\$0.00	\$0.00

Activity Description:

Acquisition - buyout of residential properties

Location Description:

Vigo County, IN

Activity Progress Narrative:

One acquisition this quarter. Still working on purchase offers and/or income verifications for remaining households.

Accomplishments Performance Measures

No Accomplishments Performance Measures found.

Beneficiaries Performance Measures



No Other Match Funding Sources Found

Other Funding Sources

No Other Funding Sources Found Total Other Funding Sources

